

136 North Monroe Street Waterloo, WI 53594 Phone: (920) 478-3025 Fax: (920) 478-2021 www.waterloowi.us

CITY OF WATERLOO COUNCIL <u>AGENDA</u> COUNCIL CHAMBER OF THE MUNICIPAL BUILDING – 136 N. MONROE STREET Thursday, June 15, 2017 – 7:00 p.m.

Pursuant to Section 19.84 Wisconsin Statutes, notice is hereby given to the public and news media, that a public meeting will be held to consider the following:

- 1. MEETING MINUTES APPROVAL: June 1, 2017
- 2. CITIZEN INPUT / PUBLIC COMMENT
- 3. CONSENT AGENDA ITEMS
 - a. Reports Of City Officials And Contract Service Providers
 - i. Parks Coordinator Gabe Haberkorn For May 2017
 - ii. Waterloo Fire Department For May 2017
 - iii. Building Inspector Building, Plumbing, And Electrical Permits For May 2017
 - iv. Public Works Director Chad Yerges For May 2017
 - v. Police Chief Sorenson For May 2017
 - vi. Library Director Kelli Mountford For May 2017
 - vii. Waterloo Water & Light Commission June 6, 2017
 - viii. Watertown Humane Society For May 2017
- 4. REPORTS OF COMMITTEES, COMMISSIONS AND BOARDS
 - a. Finance, Insurance & Personnel Committee
 - i. Payroll For May 2017 \$70,872.56
 - ii. General Disbursements May 19, 2017 Through June 15, 2017
 - iii. Treasurer's Report & Budget Reports For May 2017
 - iv. Review & Action On Requests For Proposal For Assessment Services (info available 6/14)
 - v. Resolution #2017-25 Financial Policy Update #1: Monthly Approval Of General Disbursements
 - b. Public Works & Property Committee
 - i. Revising The Award Options For The Private Lead Service Replacement Program
 - c. Utility Commission And Public Works & Property Committee
 - i. Authorizing A Sanitary Sewer Conveyance System Maintenance & Management Agreement
 - d. Utility Commission
 - Resolution #2017-26 Review Of The Annual Wastewater Treatment Plant Compliance Maintenance Report

5. UNFINISHED BUSINESS

- a. Resolution #2017-27 Facilitating Economic Development And Job Creation At The North Terminus Of Commercial Avenue -- Authorizing The Acquisition Of 15.02 Acres From Larry Waldo; A Development Agreement With HIEP LLC; And Directing The Submittal Of A Transportation Economic Assistance (TEA) Grant Application To The Wisconsin Department Of Transportation
- b. Resolution #2017-24 Amendment Two To The Idle Industrial Sites Redevelopment Grant Agreement Between The Wisconsin Economic Development Corporation And The City of Waterloo
- 6. NEW BUSINESS
 - a. Granting New And Renewed Operator's Licenses For The License Period Beginning July 1, 2017 And Ending June 30, 2019 (67)
- 7. FUTURE AGENDA ITEMS AND ANNOUNCEMENTS

8. ADJOURNMENT

Mo Hansen Clerk/Treasurer

Posted & Emailed: 06/08/2017

PLEASE NOTE: It is possible that members of and possibly a quorum of members of other governmental bodies of the municipality may be in attendance at the above meeting(s) to gather information. No action will be taken by any governmental body other than that specifically noticed. Also, upon reasonable notice, efforts will be made to accommodate the needs of disabled individuals through appropriate aids and services. For additional information or to request such services please contact the clerk's office at the above location

Minutes Attached

- none

CITY OF WATERLOO COMMON COUNCIL MEETING MINUTES: June 1, 2017

- CALL TO ORDER, PLEDGE OF ALLEGIANCE AND ROLL CALL. Mayor Thompson called the meeting to order at 7:00 p.m. Alderpersons present: Quimby, Griffin, Thomas, Stinnett and Petts. Absent: Ziaja and Springer. Others present: Diane Graff, the Courier; Jeff Robbins; Chad Yerges; Dale Kraus; Police Chief Sorenson; WLOO videographers; Mike Kawula and Clerk/Treasurer Hansen. The pledge of allegiance was recited.
- 2. MEETING MINUTES APPROVAL: May 18, 2017. MOTION: Moved by Quimby, seconded by Griffin to approve the minutes as presented. VOICE VOTE: Motion carried.
- 3. PUBLIC COMMENT. None.
- 4. REPORTS OF COMMITTEES, COMMISSIONS AND BOARDS
 - a. Plan Commission
 - Dale Kraus, Owner Of The Property Located At 391 Van Buren Street Conditional Use Permit Request To Allow The Construction Of An Additional 40' X 60' (2,400 Sq. Ft.) And 21' Height Accessory Building In A R-2 Single Family Residential District. DISCUSSION: Mayor Thompson said the Plan Commission forwarded a recommendation for approval. Replying to a Griffin question, Dale Kraus said doors would face west. Thomas said the building was large and between homes. Replying to questions Kraus said neighbor's signatures of support were submitted; the building would be green; he was aware of use limitations for commercial purposes; and said it would be 75 feet from the street. The Mayor said the Plan Commission had requested the applicant to contact neighbors. Quimby said the tree line would block the view of the structure. MOTION: Moved by Quimby, seconded by Stinnett to approve the conditional use as presented. ROLL CALL VOTE: Ayes: Quimby, Stinnett and Petts. Noes: Thomas and Griffin none with Springer and Ziaja absent. Motion carried.
 - b. Public Safety & Health Committee
 - Application For Special Event License Waterloo Holiday Parade Committee (Jingle Jog) July 16, 2017. DISCUSSION: Thomas described the event route and said the committee unanimously recommended approval. MOTION: Moved by Thomas, seconded by Griffin to approve the license. VOICE VOTE: Motion carried.
 - c. Public Works & Property Committee
 - Revising The Award Options For The Private Lead Service Replacement Program. MOTION: Moved by Thomas, seconded by Stinnett to table the matter until the Committee makes a recommendation. VOICE VOTE: Motion carried.

5. NEW BUSINESS

- a. Class A & B Beer, Liquor & Cider License Applications For The License Period 7/1/2017 6/30/2018.
 MOTION: Moved by Thomas, seconded by Stinnett to approve the applications. ROLL CALL VOTE: Motion carried unanimously with Springer and Ziaja absent.
- b. Cigarette License Applications For the License Period From 7/1/2017 6/30/2018. MOTION: Moved by Quimby, seconded by Stinnett to approve the applications. ROLL CALL VOTE: Motion carried unanimously with Springer and Ziaja absent.
- c. Annual Mobile Home Park Licenses (2). MOTION: Moved by Thomas, seconded by Stinnett to approve the applications. ROLL CALL VOTE: Motion carried unanimously with Springer and Ziaja absent.
- d. North Terminus Of Commercial Avenue, Considering Municipal Acquisition Of 15.02 Acres Of Land For Economic Development Purposes. MOTION: Motion by Quimby, seconded by Stinnett to convene in closed session. NOTE: The body convened to closed session per Wis. Stat. 19.85(1)(e) "Deliberating or negotiating the purchase of public property, the investing of public funds, or conducting other specified public business, whenever competitive or bargaining reasons require a closed session." Upon completion of the closed session the body reconvened into open session. No action taken.
- 6. FUTURE AGENDA ITEMS AND ANNOUNCEMENTS. ## Thomas reminded attendees about the Trek100 event on Saturday. ## Mayor Thompson welcomed back to Chief Sorenson
- 7. ADJOURNMENT. MOTION: Moved by Thomas, seconded by Quimby to adjourn. Motion carried unanimously. Approximate time: 7:40 p.m.

Mo Hansen

Clerk/Treasurer



136 North Monroe Street Waterloo, WI 53594 Phone: (920) 478-3025 Fax: (920) 478-2021

www.waterloowi.us

PARKS COORDINATOR REPORT

April/May/June 2017

EVENTS AND HIGHLIGHTS

- Booster Banquet April 29, 2017
- Cinco De Mayo Success on the parks side of things
- Spring Cleaning Had around 20 people attend. Efforts have been still ongoing. A special thank you to all of those that helped and still continue to help with clean-up efforts each day.
 - Highlights New Bark Mulch around areas such as Pavilion, Entrance Gate and River Bridge
 - o Cleaned out and weeded the hillside by the entrance for a clear view of the river and baseball field
- Library "Welcome Bags" Put together a pamphlet for Waterloo Parks highlighting Firemen's Park and the Waterloo Regional Trailhead. Included a magnet for the Concert Series. Total Cost: \$40
- First Concert Series Smaller than expected

ONGOING PROJECTS

- WIENER & KRAUT DAY AND MUSIC FESTIVAL 2017: Completed
- 2017 CONCERT SERIES Completed
- MASON ENTRANCE GATE
 - o Finished project will be 3rd week of June
 - Final cost for new Cap \$2400
 - WFD Steel Sign & Lighting has been donated
- MILKWEED YOUKER PARK
 - Purchased milkweed from Neitzel's and waiting to receive more from donation site online Completed
 - Planting has occurred Completed
 - Going to be adding clover
- PARK BEAUTIFICATION PROJECT:
 - Sprucing up
 - Entrance Gate, River Bridge Area, Pavilion Areas & Memorial Garden, Bathroom Area, Roadway
 Areas and Parking Lot Areas
 - Bark Mulch has been put down in certain areas and will continue
 - Using funds from last year donors and this year donors
 - Bench area in front of pavilion
 - Decorative Stones in middle section of roadway to replace stone blocks
- JULY 4TH WEEKEND AND CELEBRATION: Softball Tournament June 30-July 2 with Independence Day Celebration to start Tuesday morning with baseball and then end with Fireworks that night
 - 3 Bands booked for Tuesday
 - City Band
 - The DeVilles
 - Big Spoon
 - Fireworks and expansion of display

- o Baseball games scheduled
- Changes to Midway as well
- BUILDING PROJECTS: Some projects that are needs at facilities
 - Firemen's Park Upper Pavilion In Process
 - Ceiling Tile Replacement
 - Some tiles have become loose and will be looking at reapplying them to the ceiling areas or replacement
 - Drop Ceiling replacements in Lower Pavilion Completed
 - Fire Inspection Notice
 - New Exit/Emergency Lights needed throughout building Completed
 - Fixes to Vinyl Siding
 - Part of the side wall is loose and needs to be reattached.
 - Firemen's Park Bingo Hall
 - Fire Inspection Notice Completed
 - New Exit/Emergency Lights needed
 - Firemen's Park Reunion Hall
 - Fire Inspection Notice Completed
 - New Exit/Emergency Lights needed
 - New Roof needed Cost Estimation: \$20,000
- **No Change**DISC GOLF LEAGUE: This Spring along with Trek
 - New course laid out
 - Need to come up with fundraising efforts for Cement tee boxes.
- BASKETBALL COURT
 - No Donor Starting over from scratch
 - Efforts are in effect to find funding
- YOUTH PROGRAMMING Completed
 - Nature Based Education
 - Dates: June 9 & 23, July 7 & 21 and August 4 & 18
 - Cost: \$600 (\$100/Class)
 - o Bike Rodeo
 - In early stages of planning Working with Office Sarah Thomford
 - Date is set for July 16
- VETERANS PARK MONUMENT
 - No Update
 - Initial Cost: \$18900 for repairs or \$3800 for demolition
 - Moving out for next year Capitol Projects and survey on future of site
- SPLASH PAD: Preliminary Estimates from Kunkel for overall 720 W. Madison Street
 - Park efforts will be phased over so many years
 - Have started sending out bids for splash pad companies
- CONCERT & A MOVIE NIGHT AT WRT
 - o Holding a family night at WRT June 16th
 - City Band will play at 7:00 pm
 - "Life of Pets" will play after concert for families and friends that would like to stay around
 - Will have refreshments and deserts
- SCOREBOARD UPDATES & FIXES
 - Softball Diamonds
 - Needed new numbers (qty. 13) at \$170 each
 - Needed updated control boards and receivers at \$750 each
 - Baseball Diamond
 - Needed new Control Board Panel at \$175

- INFRASTRUCTURE FIXES NEEDED
 - Outdoor Bathrooms
 - Men's bathroom needs new hardware for urinals
 - Tiling had to be taken out and will be replaced with concrete paint
 - Toilets on both sides needed new valves and hardware
 - Total Cost: \$4500
 - Electrical
 - Bandstand
 - Needed new box and outlets
 - Upper Softball Diamond
 - Needed new master breaker for lights and scoreboard
 - Roundhouse
 - Needs new fuse box and outlets
 - Pavilion Stage
 - Lights need to be rewired
 - o Total cost: \$2000

PROJECTS ON HOLD UNTIL 2018

DONATION CAMPAIGNS

2017 Letter Campaign
Outfield Fence Sign Campaign

City of Waterloo Parks Progress Report 6/7/2017 12:04 PM

MONTHLY REVEN	IUE												
	Jan	Feb	Mar	Apr	May	Jun	Jul	Aug	Sep	Oct	Nov	Dec	TOTAL
	2017	2017	2017	2017	2017	2017	2017	2017	2017	2017	2017	2017	2017
2017 Receipts	\$1,015	\$2,643	\$2,779	\$2,087	\$15,033	\$0	\$0	\$0	\$0	\$0	\$0	\$0	\$23,556
Revenue Goal	\$8,063	\$8,063	\$13,063	\$13,063	\$13,063	\$18,063	\$18,063	\$18,063	\$13,063	\$13,063	\$13,063	\$8,063	\$156,756
% of Goal	13%	33%	21%	16%	115%	0%	0%	0%	0%	0%	0%	0%	15%
Prior Yr Receipts	\$100	\$810	\$6,294	\$6,849	\$23,194	\$22,586	\$26,690	\$8,809	\$9,916	\$6,101	\$10,582	\$1,269	\$123,199

SCHEDULED EVEN	ITS-DAYS	(Count)											
	Jan	Feb	Mar	Apr	May	Jun	Jul	Aug	Sep	Oct	Nov	Dec	TOTAL
	2017	2017	2017	2017	2017	2017	2017	2017	2017	2017	2017	2017	2017
WRT	2	2			1	2							7
FP - Outdoor Event				1	6	6	9	2	6	1			31
FP - Full Pavilion				1					1				2
FP - Upper Pavilion	1	1	1	1	5	3	3	1	6	2			24
FP - Lower Pavilion	1					1					1		3
FP - Bingo Hall						2	2	1	1				6
FP - Reunion Hall													0
FP - Roundhouse					1	1	1	2					5
FP - Bandstand Other					1								1
FP - Concession Bldg.													0
Other Park													0
2017 Event-Days													
Count	4	3	1	3	14	15	15	6	14	3	1	0	79

WATERLOO FIRE & RESCUE 900 INDUSTRIAL LANE

WATERLOO, WISCONSIN 53594



Department Activity Report – May 2017 Call Report for the month of May EMS Calls:

EMS Calls:		
City of Waterloo		18
Township of Milford		1
Both Units on same call Township of Portland		1
Mutual Aid for Watertown		1
Mutual Aid for Lake Mills		1
Total EMS		22
EMS & Fire Accidents Calls:		
Township of Portland		1
Total MVA		1
False Alarms:		
City of Waterloo		2
Fire Calls:		
City of Waterloo		0
Mutual Aid for Reeseville		2
Mutual Aid for Watertown		2
Hazardous Condition:		
City of Waterloo		2
Weather Related Calls:		
Waterloo Fire District		0
Good Intent:		
City of Waterloo		0
Service Calls:		
City of Waterloo		0
Rescue Calls:		
City of Waterloo		0
Total Fire		8
May Total		31
Up to Date Call Totals		3
Fire (Structure, Wild land, Motor Vehicle)		15
Rescue/EMS: ALS 40 BLS 60	Total:	100
Hazardous Conditions (No Fire)		2
Good Intent Calls		0
False Alarm or Call		6
Motor Vehicle Accidents		1
Service Calls		2
Rescue Calls		0
Weather Related Calls		0
Up to Date Total	*	126

<u>)</u>
nonth)
nonth)
ne



WATERLOO FIRE & RESCUE 900 INDUSTRIAL LANE WATERLOO, WISCONSIN 53594



Wednesday June 7th, 2017

On Monday May 8th, 2017 we had our monthly EMS training. Training had three stations. The first station was on tourniquets, how to put them on, when to put them on and then placed them on in a high stress situation. The second station was on packing wounds. The members went over when to pack a wound and then how to make sure that the packing clots the wound. The third station was on CPAP (continuous positive airway pressure). We have gotten a new and improved CPAP system and before placing into service we must train on it. The members went over the protocols, when to use CPAP and then we practiced on the new system.

On Saturday May 13th, 2017 two of our members went to a RTF (rescue task force) course held in Watertown. This training is on Mass Casualties and learned when the EMS members will go into a warm zone to attend to the wounded and get them extricated. This was an 8 hour course. We pray that this will never happen in our area but we have to be trained and ready for any situation that happens.

On Monday May 15th, 2017 we had our monthly Fire training. Training was on hose advancement and hose testing. Hose advancement is so our members can get the hose deployed and extinguish the fire within two minutes from our arrival. Every year we have to test the hose to make sure we don't have a mishap on the fire scene.

Sincerely,

Chief Vern Butzine
Waterloo Fire Department
900 Industrial Ln.

Waterloo WI 53594

920-478-2535

admin@waterloofd.com





Invoice

Invoice Number: 0032996-IN
Invoice Date: 05/31/17
Terms: Net 30 Days
Due Date: 06/30/17

Salesperson: 0000

Customer Number: 11-WATERL2

Customer P.O.:

CITY OF WATERLOO 136 N MONROE STREET Waterloo, WI 53594-1198

WI Invoicing

Fee Type A	mount Paid	Paid Date	Meritage %	Due to	Meritage
Permit # 17WTRC-0019-17-05BEF	9 440 BI	RADFORD DR		Residential A	Iteration
Remodel- Residential	130.00	05/04/17	60.00		78.00
Electrical- New Building/Additon,	100.00	05/04/17	60.00		60.00
Plumbing- New Building/Additior	50.00	05/04/17	60.00		30.00
17WTRC-0019-17-05BEP Subtotal					168.00
Permit # 17WTRC-0020-17-05H	237 BG	OORMAN ST		HVA	C Permit
HVAC- Replacement & Misc. Ite	70.00	05/04/17	60.00		42.00
17WTRC-0020-17-05H Subtotal				Maria de Carlos	42.00
Permit # 17WTRC-0021-17-05P	115 E	POLK ST		Plumbin	g Permit
Plumbing- Replacement & Misc.	50.00	05/11/17	60.00		30.00
17WTRC-0021-17-05P Subtotal			00.00		30.00
Permit # 17WTRC-0022-17-05BEI	PH 820 A1	NNA CT		Residential A	Iteration
Remodel- Residential	480.00	05/11/17	60.00		288.00
Plumbing- Replacement & Misc.	50.00	05/11/17	60.00		30.00
Electrical- New Building/Additon	95.93	05/11/17	60.00		57.56
HVAC- New Building/Addition/Alt	95.93	05/11/17	60.00		57.56
17WTRC-0022-17-05BEPH Subtotal					433.12
Permit # 17WTRC-0023-17-05H	355 AI	DAMS ST		HVA	C Permit
HVAC- Replacement & Misc. Ite	100.00	05/15/17	60.00		60.00
17WTRC-0023-17-05H Subtotal					60.00
Permit # 17WTRC-0024-17-05B	601 E	INDIAN HILLS		Accessory	Structure
Accessory Structure- Residentia	60.00	05/23/17	60.00	·	36.00
17WTRC-0024-17-05B Subtotal				 	36.00
Permit # 17WTRC-0025-17-05PO	622 W	MADISON ST		Outsid	de Sewer
Plumbing- Replacement & Misc.	50.00	05/25/17	60.00		30.00
17WTRC-0025-17-05POS Subtotal				(30.00
		110350	~40 e\1.9	17	00.00
WI Invoicing		2.52	10-2010 5/20 10-39AVICES 5/20		
		100-35	No St.		
Please Remit Payments to:		Mexican	49 1/2	Net Invoice:	799.12
W241 S4135 Pine Hollow Ct, Waukesha W	ι 53190	Com	The state of the s	Freight:	0.00
VVZ41 34133 FINE HOHOW Ct, Waukesha W	1 33 103		and the same of th	Sales Tax.	0.00
				Invoice Totat	799.12



Invoice Date: 05/31/17

Page: 2

Amount Paid	Paid Date	Meritage %	Due to Meritage
oe .			
<u>Description</u>	Amoun	<u>t</u>	
Building Permits	799.12		
	799.12		
	e <u>Description</u>	Pescription Amoun Building Permits 799.12	e <u>Description</u> <u>Amount</u>

MACHINERY AND EQUIPMENT

May 2017

		Start	Er	nd	Total	
544 H	General Maintenance	2,711	2,7	25	14	
ENDLOADER	General Maintenance	Fuel Used		GPH		
		70			.2	
TOTAL DEPOS		START	EN	1D	TOTAL	
JOHN DEERE	Changed fluids and filters		4,26	3	0	
TRACTOR		4,263 FUEL USE			<u>8</u> PH	
		7.5			.67	
		START	EN		TOTAL	
WOOD	General Maintenance	1,955	l	974	19	
CHIDDED		FUEL USE	D	GI	PH	
CHIPPER		42.5			45	
2520		START	E	ND	TOTAL	
John Deere	General Maintenance					
TRACTOR		569 / 711	571 / 7		2 / 28	
		FUEL USED		Γ	TOTAL	
X750 TRACTOR		107			.6	
2700 112101010		START	Eì	ND	TOTAL	
X750	General Maintenance	582		316	34	
JOHN DEERE		FUEL USE	ED		GPH .6	
		107	1 771	ND 	TOTAL	
2014	General Maintenance	START 4,453	1	иD 605	152	
FREIGHTLINER	General Maintenance	FUEL USI	1		GPH	
TRUCK #7					5	
		30 START	E-	ND L	TOTAL	
2010	General Maintenance	15,786	1	900	114	
INTERNATIONAL	Golford Manager	FUEL US	ED	MPG		
TRUCK#1		46		<u></u>	2.7	
2004		START 37,805	1	ND ,805	TOTAL 0	
2004 FREIGHTLINE	General Maintenance	FUEL US:		,500 T	MPG	
TRUCK #2			-			
		O START	ਾ ਹਾ	ND	3.8 TOTAL	
2004	C	1,690	1	399	8	
INTERNATIONAL	General Maintenance		FUEL USED		GPH	
TRUCK #3		42			.2	

2011	General Maintenance	START 23,658	END 24,1		TOTAL 478
FORD F-550	Gonoral Manies	FUEL USED		MPG	
		, 121			4
2000		START	EN	ID	TOTAL
2008 INTERNATIONAL	General Maintenance	18,942	18,	942	0
TRUCK #5		FUEL USE	D		MPG
		0			3.2
acce of GIV		START	EN	1D	TOTAL
2005 ELGIN PELICAN	General Maintenance	9,584	9,59	2	8
STREET SWEEPER		FUEL USE	D		GPH
		10.6			.76
		START	ENI	D	TOTAL
2017 CHEVEROLET	General Maintenance	2,950	3788	5	835
TRUCK #4		FUEL USED			GPH
1110011 #4		91			9.2

May 2017

	NO.OF LOADS	NO OF YARDS
NUMBER OF LOADS TAKEN TO THE LANDFILL	2	
NUMBER OF LOADS OF COMPOST MATERIALS COLLECTED	0	0
NUMBER OF LOADS OF WOOD CHIPS COLLECTED CURBSIDE	6.5	85

Miscellaneous Items

March 2017 MONTHLY HOURS FOR EACH EMPLOYEE

	JEFF	CHAD	CHRIS	TRAVIS	OT HOURS	TOTAL HOURS
MUNI BLDG	0	0	0	0	0	0
COMM BLDG	0	0	0	0	0	0
POLICE ADMIN	0	0	0	0	0	0
FIRE DEPT	1.5	0	4	6	0	11.5
MACH/ EQUIP	15.5	6.5	16	15.5	0	53.5
GARAGE / SHED	11	23	1	4.5	0	39.5
MEETING / SEM	10.5	8.5	6	6	0	31
STREET REP / MAINT	22	22.5	13	16	0	63.5
STREET CLEANING	10	1	0	0	0	11
SNOW/ICE	0	0 0	0 0	0 0	0	0
STORM SEWER	14	5.5	6.5	11.5	0	38
TRAFFIC CONTROL	36.5	44	0	0	2	80.5
TREE / BRUSH	3.5	6	27.5	27.5	0	64.5
REFUSE COLLECTION	28	21.5	30	31		110.5
SANITARY SEWER	7.5	4	2.5	.5	1	13.5
	0	0	0	0		
ANIMAL CONTROL	.5	.5	0	0	0	1
CEMETERY	2	0	13	13	0	28
LIBRARY	.5	1	4	2.5	0	8
FIREMANS PARK	4	5	4.5	3	0	16.5
OTHER PARKS	8.5	2	26.5	33.5	0	70.5

TRAILHEAD	0	1	6.5	8	0	15.5
CELB / ENTER	0	1	1.5	0	0	2.5
WEED CONTROL	3	7	0	0	0	10
SICK LEAVE	0	0	0	0	0	0
VACATION	3	20	20	0	0	43
HOLIDAY	8	8	8	8	0	32
BEREVEMENT	0	0	0	0	0	0
ON CALL	0	0	0	0	0	0

WATERLOO POLICE DEPARTMENT

Report For Month Of May 2017

COMPLAINTS	40000000	ASSISTS	
Family:	2	Assist Jefferson County:	2
Off Road Vehicles:	0	Assist Dodge County:	3
Vandalism:	1	Assist Dane County:	0
Minor Theft - Less Than \$500:	4	Assist Marshall Police:	5
Major Theft - More Than \$500:	0	Assist Fire/Rescue:	20
Burglary:	2	Assist Other Agencies:	3
Doors Found Open:	5	Assist Public:	95
Animal Case:	6	Assist With Escort:	1
Late Bar Closing:	0	Assist All Other:	6
Alarms:	0	· ·	
Lous Music/Parties:	2	TOTAL ASSISTS	135
Tavern Complaints:	0		omoronia.
Prowler Complaints:	0	MISCELLANEOUS	
Battery To Person:	0	Investigations/Followups:	46
Domestic Abuse:	0	Traffic Control:	3
Sexual Assault:	1	Radar Operations:	179
Runaways:	0	Special Assignment:	6
Worthless Checks:	0	Speech/Presentations:	5
All Other Complaints:	53	Serve Papers:	0
		Other Miscellaneous:	0
TOTAL COMPLAINTS	76	,	
	***************************************	TOTAL MISCELLANEOUS	239
INQUIRIES/CHECKS			
Registration Checks:	1069		
Drivers License Checks:	397		
NCIC/CIB/VIN Checks:	3		
Check Welfare:	6		
TAL INQUIRIES/CHECKS	1475		
ACCIDENTS	100000		
More Than \$1,000:	3		
Less Than \$1,000:	0		
Pedestrian Accidents:	0		
Bicycle Accidents:	0		
Victims Injured:	0		
viciniis irijureu.	•		

TOTAL ACCIDENTS

WATERLOO POLICE DEPARTMENT

Report For Month Of May 2017

TRAFFIC VIOLATIONS

MISDEMEANOR/CRIMINAL

(W)	ARNIN	GS ARRESTS	gweight and the state of the st	WARNINGS	ARRESTS
Speeding:	43	1	Disorderly Conduct	t: 0	1
Too Fast For Conditions:	0	0	Underage Alcohol	l: 0	2
Innattentive Driving:	0	0	Warrants	: 0	0
Failure To Yield:	1	0	Theft	t: 0	0
Stop Sign Violation:	2	0	Trespassing	: 0	0
Illegal Passing:	0	0	Breaking & Entering	ı: 0	0
No Drivers License:	0	3	Vandalism	: 0	0
Illegal Parking:	2	32	All Other Misd/Criminal	<i>i</i> : 7	2
Left Of Highway:	0	0			
Operate While Intoxicated:	0	1			
Unregistered Vehicle:	9	0			
Driving Suspended/Revoked:	0	5			
Hit And Run:	0	0			
Illegal U-Turn:	0	0			
Following Too Close:	0	0			
Seatbelt Violation:	1	19			
Off Road Vehicles:	0	0			
Power Display:	0	0			
Equipment Violations:	19	5			
All Other Traffic:	82	2			
			WARNINGS ARRESTS		
		TOTALS	73		

Hourly Breakdown

567.25 Patrol: 58.15 Investigations: Radar: 190.00 Court Appearances: 0.00 Office: 207.25 30.25 Special Duties: Schools/Training: 27.75 On Call: 0.00

TOTAL: 1080.65

Monthly Incident Comparison Report

09:15 AM Page: 1

06/09/2017

Report Criteria:

Current Month: 5/2017

Category	Description	Current Month	Prior Month	Year To Date	Same Mo. Last Year	Last Year
ASSIST				en de en particular de la companya d	viinne 1994 – 1994 – 1994 – 1994 – 1994 – 1994 – 1994 – 1994 – 1994 – 1994 – 1994 – 1994 – 1994 – 1994 – 1994 –	***************************************
	Assist Business	0	0	0	0	1
	Assist Citizen	2	0	6	4	12
	Assist Dane County Sheriff	0	0	1	0	7
	Assist Dodge County Sheriff	2	2	10	4	21
	Assist Jefferson County Sheriff	1	3	7	2	16
	Assist Marshall PD	3	3	13	0	38
	Assist Social Services	2	2	4	0	10
	Assist Watertown PD	0	0	1	0	0
	Custody for Other Department	1	0	2	0	1
	Fire Calls	0	0	0	1	5
	Other Mutual Aid Assists	0	0	0	0	2
	Probation/Parole Check Ins	0	1	1	0	3
	Total for ASSIS	ST: 11	11	45	11	116
CRIMINAL						
	Bail Jumping/Escapes	1	0	1	0	3
	Burglary - Non-Residential/Forced	0	0	0	0	1
	Burglary - Residential/Forced	0	0	0	0	1
	Burglary - Residential/No Force	1	0	1	0	1
	Criminal Damage To Property/vandalism	1	0	2	1	19
	Disorderly Conduct - All Other	4	1	8	1	9
	Disorderly Conduct - Fight, Disturbance	0	1	5	2	12
	Disorderly Conduct - Noise	0	2	2	0	1
	Domestic Disturbance	0	1	4	0	14
	Domestic Offense - Spousal Abuse/Fights	0	0	1	0	C
	Drug Investigations	0	0	1	1	4
	Drug Paraphernalia Possession	1	0	1	0	2
	Drug Possession	1	0	1	0	5
	Forcible Rape	0	0	0	0	1
	Forgery/Counterfeiting	0	0	0	1	2
	Fraud	0	0	0	0	6
	Harassment - Harassing Telephone Calls	0	0	0	0	4
	Harassment - Stalking	0	0	0	0	1
	Harassment - Threats	0	0	0	0	5
	Interfere with Child Custody	1	0	1	0	4
	Obstruct/Resist Police Officer	0	0	0	0	2
	Other Sex Offenses	2	1	4	3	3
	Probation Hold	0	0	0	0	1
	Suicide - Attempts/Threats	0	0	0	1	1
	Theft - All Other	0	3	3	0	14
	Theft - Bicycles	0	0	0	0	1

Monthly Incident Comparison Report

.

06/09/2017

09:15 AM

2

Page:

Report Criteria: Current Month: 5/2017

Category	Description	Current Month	Prior Month	Year To Date	Same Mo. Last Year	Last Year
CRIMINAL		### PANTAL BOOK BOOK BOOK BOOK BOOK BOOK BOOK BOO	~~~~~~~~~~~~~~~~~~~~~~~~~~~~~~~~~~~~~~	and the second second second second second	***************************************	***************************************
	Theft - From Building	0	1	2	0	3
	Theft - From a Motor Vehicle	0	1	1	0	4
	Theft - Of Services/Labor	0	1	1	0	0
	Theft - Retail/Shoplifting	3	4	7	3	11
	Trespassing	0	1	2	0	6
	Violation of Court/Restraining Order	0	0	2	0	2
	Worthless Checks - Less Than \$1000	0	0	0	0	1
ORDINANCE	Total for CRIMINA	AL: 15	17	50	13	144
ORDINITIOE	Animal Bite	0	0	2	0	6
	Animal Licensing/Shots/Etc.	0	0	0	1	1
	Animal Noise Complaint	0	0	0	0	4
	Animal Running at Large	0	0	1	0	4
	Building Code Violations	0	1	1	0	C
	Contributing to Delinquency of a Minor	0	0	0	0	1
	Damage/Remove/Deface Sign or Signal	0	0	0	0	1
	Illegal Dumping	1	0	1	0	1
	Municipal Code Violation	0	0	0	0	3
	Possession of Tobacco by Minor	0	0	0	0	1
	Truancy	1	1	5	2	2
	Under Age Drinking - Adult (18-21)	1	0	1	1	1
	Under Age Drinking - Minor (Under 18)	0	1	1	0	C
04	Total for ORDINANC	CE: 3	3	12	4	25
Other	Other Animal Calls - Dead, Etc.	0	0	0	2	3
	Receive Information	3	1	8	0	21
	Total for Oth		1	8	2	24
SERVICE						
	Death Investigation	0	0	1	0	2
	Emergency Commitment/Chapter 51	0	0	0	0	1
	Emergency Detention/Detoxification	0	1	2	0	11
	Found Items/Property	0	0	1	0	3
	Injured/III Person	0	0	0	0	i
	Keep the Peace	0	0	0	0	1
	Runaway Juvenile	0	2	2	0	1
	Suspicious Person/Activity, Prowler	0	0	0	0	8
	Uncontrollable Juvenile	0	0	1	0	1
	Warrant Pickup - Other Agency	0	0	4	1	8
	Warrant Pickup - Waterloo	0	0	1	0	3
	Welfare Check	0	3	6	1	8

Monthly Incident Comparison Report

09:15 AM Page: 3

06/09/2017

Report Criteria:

Current Month: 5/2017

Category	Description	Current Month	Prior Month	Year To Date	Same Mo. Last Year	Last Year
TRAFFIC						
	Disobey Sign/Marker	0	0	0	1	1
	Driver's License Violations (Ex OAS/OAR)	2	2	11	0	17
	Driving Complaint	0	0	0	0	1
	Driving, Meeting, Passing Violation	0	0	0	0	1
	OAS/OAR/Other License Violations	6	3	18	1	34
	Operate Motor Vehicle While Intoxicated	2	0	4	0	8
	Other Traffic Violations	1	1	5	3	37
	Parking Violation	0	3	15	3	43
	Registration/Title Violation	1	0	5	4	20
	Seatbelt Violation	18	0	18	31	40
	Speeding Violation	1	4	12	1	28
	Stop Sign/Signal Violation	0	0	3	2	9
	Tow Vehicle	0	0	0	0	1
	Traffic Accident - Hit and Run (Damage)	0	0	0	1	7

Monthly Incident Comparison Report

06/09/2017 09:

09:15 AM

Page:

Report Criteria:

Current Month: 5/2017

Category	Description	Current Month	Prior Month	Year To Date	Same Mo. Last Year	Last Year
TRAFFIC						
	Traffic Accident - Hit and Run (Injury)	0	0	0	0	2
	Traffic Accident - Non-Reportable	0	0	1	0	6
	Traffic Accident - Personal Injury	0	1	4	1	5
	Traffic Accident - Property Damage	2	3	12	0	15
	Vehicle Equipment Violation - Lights	0	0	1	0	3
	Warning - 5 Day Equipment Violation	0	1	3	0	6
	Total for TRAF	FIC: 33	18	112	48	284
Undefined						
	Threats	1	0	1	0	0
	Total for Undef	ined: 1	0	1	0	0
	Grand To	tals: 66	56	246	80	641

Waterloo Police Department

Major Complaint Log - Formal Reports Required - Case Numbers Assigned

For Dates: 05/01/2017

Thru 05/31/2017

Printed: 06/09/2017 Page 1 of 6

Date	Complaint	Case Descriptive	Action Taken
05/01/2017	ASSIST PUBLIC.	OFFICER COLLECTED ALL UNWANTED DRUGS TURNED INTO POLICE DEPARTMENT TO BE TRANSPORTED TO BE DISPOSED OF.	MEDICATIONS TURNED OVER TO STATE PATROL HEADQUARTERS.
05/01/2017	SHOPLIFTING	REPORT OF SUBJECT REMOVING ITEMS FROM STORE WITH NO ATTEMPT TO PAY FOR THEM.	INVESTIGATION CONTINUING.
05/03/2017	OTHER SEX OFFENSES.	REPORT OF POSSIBLE INAPPROPRIATE TOUCHING BY JUVENILE.	INVESTIGATION CONTINUING.
05/03/2017	ASSIST DODGE COUNTY SHERIFF DEPARTMENT.	OFFICER REQUESTED TO ASSIST WITH A DISABLED VEHICLE IN DODGE COUNTY.	OFFICER SSISTED.
05/03/2017	OPERATE MOTOR VEHICLE WITHOUT VALID LICENSE.	OFFICER HAD SUBJECT ON A TRAFFIC STOP. UPON CHECKING DRIVER'S STATUS, OFFICER LEARNED SUBJECT DID NOT POSSESS A VALID LICENSE.	SUBJECT ARRESTED AND ISSUED CITATION.
05/03/2017	RECEIVE INFORMATIION.	SUBJECT WISHED TO REPORT POSSIBLE CONFRONTATION BETWEEN JUVENILES.	OFFICER TOOK INFORMATION. JUVENILES WARNED.
05/04/2017	OPERATE MOTOR VEHICLE WHILE REVOKED.	OFFICER HAD SUBJECT ON A TRAFFIC STOP. UPON CHECKING DRIVER'S STATUS, OFFICER LEARNED SUBJECT'S DRIVING STATUS WAS REVOKED.	SUBJECT ARRESTED AND ISSUED CITATION.
05/04/2017	ASSIST HMAN SERVICES	REPORT OF STUDENT AT SCHOOL MAKING SUICIDAL STATEMENTS.	OFFICER MADE CONTACT AT SCHOOL AND SPOKE WITH STUDENT. HUMAN SERVICES CONTACT.
05/04/2017	OPERATE MOTOR VEHICLE AFTER SUSPENSION.	OFFICER HAD SUBJECT ON A TRAFFIC STOP. UPON CHECKING DRIVER'S STATUS, OFFICER LEARNED SUBJECT'S DRIVING STATUS WAS SUSPENDED.	SUBJECT ARRESTED AND ISSUED CITATION.
05/05/2017	INTERFERE WITH CHILD CUSTODY	REPORT OF ISSUES WITH CHILD CUSTODY EXCHANGE BETWEEN PARENTS.	OFFICER TOOK REPORT. CASE STATUS PENDING.
05/06/2017	SEATBELT VIOLATION.	OFFICER OBSERED DRIVER AND PASSENGER OF VEHICLE NOT WEARING SEATBELTS.	SUBJECTS ARRESTED AND ISSUED CITATIONS.

For Dates: 05/01/2017

Thru 05/31/2017

Printed: 06/09/2017 Page 2 of 6

Date	Complaint Case Descriptive		Action Taken	
05/06/2017	ASSIST MARSHALL POLICE DEPARTMENT.	OFFICER REQUESTED TO RUN INTOXIMETER ON ARRESTED SUBJECT FOR MARSHALL POLICE DEPARTMENT.	OFFICER ASSISTED.	
05/06/2017	UNDERAGE CONSUMPTION OF ALCOHOL.	OFFICER RECEIVED INFORMATION OF SUBJECT UNDER THE AGE 21 HAD BEEN CONSUMING ALCOHOL.	OFFICER MADE CONTACT WITH SUBJECT. SUBJECT ADMITTED CONSUMING ALCOHOL. SUBJECT WAS ISSUED CITATION.	
05/07/2017	OPERATING AFTER SUSPENSION.	OFFICER OBSERVED VEHICLE BEING OPERATED ON CITY STREET. OFFICER WAS AWARE REGISTERED OWNER'S DRIVING STATUTS WAS SUSPENED.	VEHICLE STOPP. DRIVER ARRESTED AND ISSUED CITATION.	
05/07/2017	OPERATE MOTOR VEHICLE WHILE INTOXICATED.	OFFICER HAD SUBJECT ON A TRAFFIC STOP. OFFICER OBSERVED DRIVER APPEARED INTOXICATED.	SUBJECT ARRESTED AND ISSUED CITATION.	
05/09/2017	BURGLARY TO RESIDENCE.	REPORT OF ITEMS BEING TAKEN FROM RESIDENCE BY UNKNOWN SUBJECTS.	INVESTIGATION CONTINUING.	
05/10/2017	OPERATE MOTOR VEHICLE WITHOUT INSURANCE.	OFFICER HAD SUBJECT ON A TRAFFIC STOP. UPON OFFICER ASKING FOR PROOF OF INSURANCE, DRIVER HAD ADVISED THERE WAS NO INSURANCE ON VEHICLE.	SUBJECT ARRESTED AND ISSUED CITATION.	
05/11/2017	BURGLARY TO RESIDENCE.	REPORT OF ITEMS BEING TAKEN FROM RESIDENCE BY UNKNOWN SUBJCETS.	INVESTIGATION CONTINUING.	
05/12/2017	DISORDERLY CONDUCT	REPORT OF AN ALTERCATION OCCURRING BETWEEN TWO STUDENTS AT SCHOOL.	OFFICER SPOKE WITH SUBJECTS INVOLVED. SUBJECTS ARRESTED AND ISSUED CITATIONS.	
05/13/2017	TRAFFIC ACCIDENT.	REPORT OF TWO VEHICLE ACCIDENT ON KNOWLTON STREET.	OFFICER TOOK REPORT.	
05/13/2017	CRIMINAL DAMAGE TO PROPERTY.	REPORT OF VEHICLE BEING DAMAGED BY UNKNOWN SUBJECTS.	INVESTIGATION CONTINUING.	
05/14/2017	ASSIST JEFFERSON COUNTY SHERIFF DEPARTMENT.	OFFICER REQUESTED TO ASSIST WITH TWO VEHICLE ACCIDENT IN JEFFERSON COUNTY.	OFFICER ASSISTED.	
05/16/2017	OPERATING MOTOR VEHICLE WHILE INTOXICATED.	OFFICER HAD SUBJECT ON A TRAFFIC STOP. UPON MAKING CONTACT WITH DRIVER, OFFICER OBSERVED DRIVER WAS INTOXICATED.	SUBJECT ARRESTED AND ISSUED CITATION.	

For Dates: 05/01/2017

Thru 05/31/2017

Printed: 06/09/2017 Page 3 of 6

Date	Complaint	Case Descriptive	Action Taken
05/18/2017	ASSIST DODGE COUNTY SHERIFF DEPARTMENT.	OFFICER REQUESTED TO ASSIST CHECK WELFARE ON SUBJECT IN DODGE COUNTY.	OFFICER ASSISTED.
05/18/2017	OPERATE MOTOR VEHICLE AFTER SUSPENSION.	OFFICER OBSERVED SUBJECT OPERATING MOTOR VEHICLE WHOM OFFICER WAS AWARE HAD A SUSPENDED DRIVING STATUS.	SUBJECT ARRESTED AND ISSUED CITATION.
05/19/2017	ASSIST HUMAN SERVICES.	OFFICER WAS ADVISED OF RESIDENT AT HOSPITAL THAT MAY BE SUICIDAL.	OFFICER MADE CONTACT WITH SUBJECT. OFFICER CONTACTED HUMAN SERVICES.
05/19/2017	CUSTODY PROBATION VIOLATION.	OFFICER RECIEVED INFORMATION OF SUBJECT ON PROBATION HAVING CONTACT WITH ANOTHER SUBJECT WHOM HE WAS NOT TO BE IN CONTACT WITH.	OFFICER CONTACTED PROBATION DEPARTMENT. OFFICER WAS ADVISED TO TRANSPORT SUBJECT TO JAIL.
05/19/2017	PARKING WHERE PROHIBITED.	SUBJECT WAS ISSUED A PARKING CITATION AND HAS MADE NO ATTEMPT TO PAY FOR CITATION.	CITATION VOIDED AND STATE CITATION ISSUED FOR VIOLATION.
05/19/2017	PARKING WHERE PROHIBITED.	SUBJECT WAS ISSUED A PARKING CITATION AND HAS MADE NO ATTEMPT TO PAY FOR CITATION.	CITATION VOIDED AND STATE CITATION ISSUED FOR VIOLATION.
05/19/2017	PARKING WHERE PROHIBITED.	SUBJECT WAS ISSUED A PARKING CITATION AND HAS MADE NO ATTEMPT TO PAY FOR CITATION.	CITATION VOIDED AND STATE CITATION ISSUED FOR VIOLATION.
05/20/2017	PARKING WHERE PROHIBITED.	SUBJECT WAS ISSUED A PARKING CITATION AND HAS MADE NO ATTEMPT TO PAY FOR CITATION.	CITATION VOIDED AND STATE CITATION ISSUED FOR VIOLATION.
05/20/2017	OPERATE MOTOR VEHICLE WHILE SUSPENDED.	OFFICER HAD SUBJECT ON A TRAFFIC STOP. UPON CHECKING DRIVER'S STATUS, OFFICER LEARNED SUBJECT'S DRIVING STATUS WAS SUSPENDED.	SUBJECT ARRESTED AND ISSUED CITATION.
05/20/2017	ASSIST MARSHALL POLICE DEPARTMENT	OFFICER REQUESTED TO ASSIST MARSHALL POLICE DEPARTMENT WITH A POSSIBLE DOMESTIC.	OFFICER ASSISTED.
05/21/2017	OPERATE MOTOR VEHICLE WHILE SUSPENDED.	OFFICER HAD SUBJECT ON A TRAFFIC STOP. UPON CHECKING DRIVER'S STATUS, OFFICER LEARNED SUBJECT'S DRIVING STATUS WAS SUSPENDED.	SUBJECT ARRESTED AND ISSUED CITATION.
05/21/2017	DISORDERLY CONDUCT.	REPORT OF POSSIBLE ALTERCATION AT RESIDENCE.	OFFICER MADE CONTACT. ARGUMENT WAS VERBAL ONLY BETWEEN ROOMMATES. SUBJECTS SEPARATED FOR EVENING.

For Dates: 05/01/2017 Thru 05/31/2017

Printed: 06/09/2017 Page 4 of 6

Date	Complaint	Case Descriptive	Action Taken
05/22/2017	TRAFFIC ACCIDENT.	REPORT OF TWO VEHICLE ACCIDENT ON NORTH MONROE STREET.	OFFICER TOOK REPORT.
05/22/2017	OPERATING AFTER SUSPENSION.	OFFICER HAD SUBJECT ON A TRAFFIC STOP. UPON CHECKING DRIVER'S STATUS, OFFICER LEARNED SUBJECT'S DRIVING STATUS WAS SUSPENDED.	SUBJECT ARRESTED AND ISSUED CITATION.
05/23/2017	THEFT-SHOPLIFTING	REPORT OF SUBJECTS TAKING ITEMS FROM STORE WITHOUT PAYING FOR THEM.	INVESTIGATION CONTINUING.
05/24/2017	ILLEGAL DUMPTING.	REPORT OF TRASH AND GRASS CLIPPINGS BEING PUT ON LOT BY UNKNOWN SUBJECT.	INVESTIGATION CONTINUING.
05/24/2017	SEATBELT VIOLATION.	OFFICER OBSERVED DRIVER OF VEHICLE WAS NOT WEARING A SEATBELT.	SUBJECT STOPPED, ARRESTED AND ISSUED CITATION.
05/24/2017	SEATBELT VIOLATION.	OFFICER OBSERVED DRIVER OF VEHICLE WAS NOT WEARING A SEATBELT.	SUBJECT STOPPED, ARRESTED AND ISSUED CITATION.
05/24/2017	SEATBELT VIOLATION.	OFFICER OBSERVED DRIVER OF VEHICLE WAS NOT WEARING A SEATBELT.	SUBJECT STOPPED, ARRESTED AND ISSUED CITATION.
05/24/2017	SPEEDING VIOLATION.	OFFICER OBSERVED VEHICLE SPEEDING AND VERIFIED SPEED WITH RADAR.	SUBJECT ARRESTED AND ISSUED CITATION.
05/24/2017	THEFT-SHOPLIFTING	REPORT OF SUBJECT TAKING ITEMS FROM STORE WITHOUT PAYING FOR THEM.	OFFICERS MADE CONTACT AT STORE AND THEN SUSPECT'S RESIDENCE. ITEMS RETURNED. CASE CLOSED.
05/24/2017	TRUANCY.	REPORT OF STUDENT LEAVING SCHOOL WITHOUT PERMISSION.	STUDENT COULD NOT BE LOCATED. SUBJECT ARRESTED AND ISSUED CITATION.
05/25/2017	DISORDERLY CONDUCT.	REPORT OF STUDENT AT HIGH SCHOOL POSSIBLLY MATHING THREATS TO OTHERS AND SELF.	OFFICERS MADE CONTACT AND INTERVIEWED ALL SUBJECTS INVOLVED. REPORT TO BE FORWARDED TO HUMAN SERVICES.
05/25/2017	ASSIST CITIZEN.	COMPLAINANT REPORTS CHILD RECEIVING HARASSING TEXT MESSAGES FOR EX-BOYFRIEND.	OFFICER SPOKE WITH ALL SUBJECTS INVOLVED. SUSPECT WARNED.

For Dates: 05/01/2017

Thru 05/31/2017

Printed: 06/09/2017 Page 5 of 6

Date	Complaint	Case Descriptive	Action Taken
05/25/2017	FAILURE TO WEAR SEATBELT	OFFICER OBSERVED SUBJECT NOT WEARING A SEATBELT.	SUBJECT ARRESTED AND ISSUED CITATION.
05/25/2017	FAILURE TO WEAR SEATBELT	OFFICER OBSERVED SUBJECT NOT WEARING A SEATBELT.	SUBJECT ARRESTED AND ISSUED CITATION.
05/25/2017	FAILURE TO WEAR SEATBELT	OFFICER OBSERVED SUBJECT NOT WEARING A SEATBELT.	SUBJECT ARRESTED AND ISSUED CITATION.
05/26/2017	THREATS.	REPORT OF POSSIBLE THREATS BEING MADE BY JUVENILE.	OFFICER SPOKE WITH SUSPECT. CASE UNFOUNDED.
05/26/2017	RECEIVE INFORMATION.	REPORT OF STUDENT AT SCHOOL WITH SUSPICIOUS ITEM.	OFFICER MADE CONTACT AT SCHOOL AND SPOKE WITH STUDENT AND SCHOOL STAFF.
05/26/2017	DRUG PARAPHERNALIA.	REPORT OF DRUG PARAPHERNALIA LOCATED IN BUSINESS PARKING LOT THAT FELL OUT OF A VEHICLE.	OFFICER RECEIVED PROPERTY AND INFORMATION ON VEHICLE. SUSPECT LOCATED. REPORT TO BE FORWARDED TO DRUG TASK FORCE.
05/26/2017	FAILURE TO WEAR SEATBELT	OFFICER OBSERVED SUBJECT NOT WEARING A SEATBELT.	SUBJECT ARRESTED AND ISSUED CITATION.
05/27/2017	DISORDERLY CONDUCT.	REPORT OF POSSIBLE DISTURBANCE OCCURRING AT RESIDENCE.	OFFICER MADE CONTACT AT RESIDENCE. PARTIES INVOLVED WERE SEPARATED FOR THE EVENING.
05/27/2017	FAILURE TO WEAR SEATBELT	OFFICER OBSERVED SUBJECT NOT WEARING A SEATBELT.	SUBJECT ARRESTED AND ISSUED CITATION.
05/27/2017	FAILURE TO WEAR SEATBELT	OFFICER OBSERVED SUBJECT NOT WEARING A SEATBELT.	SUBJECT ARRESTED AND ISSUED CITATION.
05/28/2017	FAILURE TO WEAR SEATBELT	OFFICER OBSERVED SUBJECT NOT WEARING A SEATBELT.	SUBJECT ARRESTED AND ISSUED CITATION.
05/28/2017	FAILURE TO WEAR SEATBELT	OFFICER OBSERVED SUBJECT NOT WEARING A SEATBELT.	SUBJECT ARRESTED AND ISSUED CITATION.

For Dates: 05/01/2017

Thru 05/31/2017

Printed: 06/09/2017 Page 6 of 6

Date	Complaint	Case Descriptive	Action Taken
05/29/2017	OPERATE MOTOR VEHICLE WITHOUT LICENSE.	OFFICER HAD SUBJECT ON A TRAFFIC STOP. UPON CHECKING DRIVER'S STATUTS, OFFICER LEARNED SUBJECT DID NOT POSSESS A VALID LICENSE.	SUBJECT ARRESTED AND ISSUED CITATION.
05/29/2017	ASSIST MARSHALL POLICE DEPARTMENT.	OFFICER REQUEST TO ASSIST MARSHALL OFFICER WITH POSSIBLE DISTURBANCE.	OFFICER RESPONDED.
05/29/2017	FAILURE TO WEAR SEATBELT	OFFICER OBSERVED SUBJECT NOT WEARING A SEATBELT.	SUBJECT ARRESTED AND ISSUED CITATION.
05/30/2017	SEXUAL ASSAULT.	COMPLAINANT REPORTS UNWANTED SEXUAL CONTACT WITH BOYFRIEND.	INVESTIGATION CONTINUING.
05/30/2017	FAILURE TO WEAR SEATBELT	OFFICER OBSERVED SUBJECT NOT WEARING A SEATBELT.	SUBJECT ARRESTED AND ISSUED CITATION.
05/31/2017	FAILURE TO WEAR SEATBELT	OFFICER OBSERVED SUBJECT NOT WEARING A SEATBELT.	SUBJECT ARRESTED AND ISSUED CITATION.
05/31/2017	FAILURE TO WEAR SEATBELT	OFFICER OBSERVED SUBJECT NOT WEARING A SEATBELT.	SUBJECT ARRESTED AND ISSUED CITATION.
05/31/2017	FAILURE TO WEAR SEATBELT	OFFICER OBSERVED SUBJECT NOT WEARING A SEATBELT.	SUBJECT ARRESTED AND ISSUED CITATION.
05/31/2017	FAILURE TO WEAR SEATBELT	OFFICER OBSERVED SUBJECT NOT WEARING A SEATBELT.	SUBJECT ARRESTED AND ISSUED CITATION.

Court Calendar Report

Report Crit Start Date	End Date	(Officer	Court Type	
05/16/2017	05/16/2017	,,,,,,,,,,,,,,,,,,,,,,,,,,,,,,,,,,,,,,	ALL	JEFFERSON CO CII	RCUIT CT
Court Date	Name		Ticket	Officer/Court Type	
05/16/17	ACOSTA,BALTAZAR	DOB: 01/06/71	No: T-S186378-3	THOM,TRACY	***************************************
11:00 AM	3691 T-BIRD WAY	Age: 46	Issued: 04/01/17	JEFFERSON CO CIRCUI	Т СТ
	COTTAGE GROVE WI, 53527	Ü	Inc #: 17-000125		
		Charge	Description	Fine	Collected
		*343.44(1)	OPER AFT REVOK/SUSP 1ST	\$45.00	\$0.00
05/16/17	ACOSTA,BALTAZAR	DOB; 01/06/71	No: T-S186379-4	THOM,TRACY	
11:00 AM	3691 T-BIRD WAY	Age: 46	Issued: 04/01/17	JEFFERSON CO CIRCUI	Т СТ
	COTTAGE GROVE WI, 53527		Inc #: 17-000125		
		Charge	Description	Fine	Collected
		343.43(1)(D)	Violate Driving License Restriction	ns \$45.00	\$0.00
05/16/17	BRANCH,KAVON,L	DOB: 04/16/96	No: T-S186387-5	CULLEN,NATHANIEL,J	
11:00 AM	105 DORN DR A	Age: 20	Issued: 03/05/17	JEFFERSON CO CIRCUI	Т СТ
	WAUNAKEE WI, 53597		Inc #: 17-000092		
		Charge	Description	Fine	Collected
		*344.62(1)	Operate Motor Vehicle W/O Insur	rance \$45.00	\$0.00
05/16/17	BROCKMANN,TAMARA,LYNN	DOB: 02/12/85	No: T-S186377-2	BREITENFELDT,NICHC	LAS,E
11:00 AM	609 MENASHA ST	Age: 32	Issued: 04/01/17	JEFFERSON CO CIRCUI	Т СТ
	REEDSVILLE WI, 54230		Inc #: 17-000124		
		Charge	Description	Fine	Collected
		346.57(5)	Exceeding Speed Zones/Posted Li	mits \$25.00	\$0.00
05/16/17	CAIN,AUSTIN,R.	DOB: 12/05/96	No: C-1F80P9H5JZ	BREITENFELDT,NICHC	LAS,E
11:00 AM	366 POLK ST	Age: 20	Issued: 04/18/17	JEFFERSON CO CIRCUI	T CT
	WATERLOO WI, 53594		Inc #: 17-000157		
		Charge	Description	Fine	Collected
		943.21(1)(C)	Fraud on Taxicab Operator	\$25.00	\$0.00
05/16/17	FLORES SANTOS, JUAN, CARLOS	DOB: 05/31/95	No: T-S186382-0	BOLLIG,RANDY,P	
11:00 AM	203 E MAIN ST # A	Age: 21	Issued: 04/04/17	JEFFERSON CO CIRCUI	T CT
	MARSHALL WI, 53559		Inc #: 17-000130		
		Charge	Description	Fine	Collected
		*344.62(1)	Operate Motor Vehicle W/O Insur	rance \$45.00	\$0.00
05/16/17	JANKO,WENDY,A	DOB: 03/01/85	No: T-S186376-1	RUPPRECHT, JOSEPH, J	
11:00 AM	572 N MONROE ST	Age: 32	Issued: 03/29/17	JEFFERSON CO CIRCUI	T CT
	WATERLOO WI, 53594		Inc #: 17-000121		
		Charge	Description	Fine	Collected

*343.44(1)

OPER AFT REVOK/SUSP 1ST

\$45.00

\$0.00

06/09/2017 09:14 AM

Page:

1

Report Criteria:

Court Calendar Report

06/09/2017

09:14 AM

Page: 2

Start Date	End Date	O	Officer	Court Type		
05/16/2017	05/16/2017	A	LL	JEFFERSON CO CIRCUIT CT		
Court Date 05/16/17 11:00 AM	Name KADEN,SARAH,J N6696 WOODFIELD LN LAKE MILLS WI, 53551	DOB: 09/27/88 Age: 28	Ticket No: T-C015817-4 Issued: 04/25/17 Inc #: 17-000164	Officer/Court Type BOLLIG,RANDY,P JEFFERSON CO CIRCUI	т ст	
		Charge	Description	Fine	Collected	
		346.34(1)(A)1	Unsafe Turn-At Intersection	\$25.00	\$0.00	
05/16/17	KNAPTON,DANIEL,J	DOB: 03/20/58	No: C-1F8173KD6R	BOLLIG,RANDY,P		
11:00 AM	901 CANAL ROAD	Age: 59	Issued: 04/24/17	JEFFERSON CO CIRCUI	T CT	
	WATERLOO WI, 53594		Inc #: 17-000166			
		Charge	Description	Fine	Collected	
		*288-8	Building Code Violations	\$25.00	\$0.00	
05/16/17	KRAEMER,ALEKA,JEANNE	DOB: 01/01/94	No: T-D311855-5	THOM,TRACY		
11:00 AM	653 CORK XING	Age: 23	Issued: 04/08/17	JEFFERSON CO CIRCUI	T CT	
	COTTAGE GROVE WI, 53527		Inc #: 17-000140			
		Charge	Description	Fine	Collected	
		346.57(5)	Exceeding Speed Zones/Posted Lin	mits \$55.00	\$0.00	
05/16/17	LUNDA,SETH,A	DOB: 03/22/94	No: T-C015816-3	BREITENFELDT,NICHO	LAS,E	
11:00 AM	104 1/2 E MADISON ST B	Age: 23	Issued: 04/25/17	JEFFERSON CO CIRCUI	T CT	
	WATERLOO WI, 53594		Inc #: 17-000167			
		Charge	Description	Fine	Collected	
		346.53(6)	Parking/Standing where Prohibited	\$15.00	\$0.00	
05/16/17	MANKOWSKI,DANIEL,MARTINEZ	DOB: 08/15/97	No: T-S186388-6	THOM,TRACY		
11:00 AM	17 E MEDINA RD	Age: 19	Issued: 04/15/17	JEFFERSON CO CIRCUI	T CT	
	MARSHALL WI, 53559		Inc #: 17-000153			
		Charge	Description	Fine	Collected	
		346.18(2)	Fail/Yield while Making Left Turn	\$95.00	\$0.00	
05/16/17	MEDENWALDT,BRETT,CHARLES, JR	DOB: 05/26/95	No: T-S186384-2	RUPPRECHT,JOSEPH,J		
11:00 AM	100 PARK CIRCLE	Age: 21	Issued: 04/07/17	JEFFERSON CO CIRCUI	Т СТ	
	SUN PRARIE WI, 53590		Inc #: 17-000136			
		Charge	Description	Fine	Collected	
		346.57(5)	Exceeding Speed Zones/Posted Lin	nits \$55.00	\$0.00	
05/16/17	MEDENWALDT,BRETT,CHARLES, JR	DOB: 05/26/95	No: T-S186385-3	RUPPRECHT, JOSEPH, J		
11:00 AM	100 PARK CIRCLE	Age: 21	Issued: 04/07/17	JEFFERSON CO CIRCUI	Т СТ	
	SUN PRARIE WI, 53590		Inc #: 17-000136			
		Charge	Description	Fine	Collected	
		343.44(1)(A)	OPERATING WHILE SUSPEND	ED \$45.00	\$0.00	

Court Calendar Report

06/09/2017 09:14 AM

Page: 3

Report	Criteria:
--------	-----------

Start Date	End Date	(Officer	Court Type			
05/16/2017	05/16/2017	F	ALL	JEFFERSON CO CIRCUIT CT			
Court Date 05/16/17 11:00 AM	Name MEZA,GUSTAVO, III 299 VAN BUREN ST WATERLOO WI, 53594	DOB: 10/28/96 Age: 20	Ticket No: T-C016009-0 Issued: 03/16/17 Inc #: 17-000154	Officer/Court Type THOM,TRACY JEFFERSON CO CIRCUIT	ГСТ		
		Charge	Description	Fine	Collected		
		347.13(1)	No Tail Lamp/Defective Tail Lamp		\$0.00		
05/16/17	MORELAND, DUSTIN, MICHAEL	DOB: 03/17/95	No: T-1002485-0	THOM,TRACY			
11:00 AM	5428 BOX ELDER RD	Age: 22	Issued: 04/15/17	JEFFERSON CO CIRCUI	ГСТ		
	MARSHALL WI, 53559		Inc #: 17-000153				
		Charge	Description	Fine	Collected		
		343.05(3)(B)	Operate Motorcycle w/o Valid Lice	ense \$45.00	\$0.00		
05/16/17	NICHOLS,CHRISTOPHER,W	DOB: 06/24/82	No: T-S186386-4	RUPPRECHT, JOSEPH, J			
11:00 AM	6413 HENNING RD	Age: 34	Issued: 04/13/17	JEFFERSON CO CIRCUI	ТСТ		
	MARSHALL WI, 53559		Inc #: 17-000150				
		Charge	Description	Fine	Collected		
		346.57(5)	Exceeding Speed Zones/Posted Lin	mits \$25.00	\$0.00		
05/16/17	NOWAKOWSKI,CORINA,COURTNEY	DOB: 09/24/94	No: T-S186389-0	BREITENFELDT,NICHO	LAS,E		
11:00 AM	104 1/2 E MADISON ST B	Age: 22	Issued: 01/17/17	JEFFERSON CO CIRCUI	ТСТ		
	WATERLOO WI, 53594		Inc #: 17-000168				
		Charge	Description	Fine	Collected		
		346.53(6)	Parking/Standing where Prohibited	\$15.00	\$0.00		
05/16/17	ONOFRE SOBERANO,MARISOL	DOB: 01/07/87	No: T-D311854-4	RUPPRECHT, JOSEPH, J			
11:00 AM	214 FRANCES LN	Age: 30	Issued: 04/01/17	JEFFERSON CO CIRCUI	ТСТ		
	WATERLOO WI, 53594		Inc #: 17-000127				
		Charge	Description	Fine	Collected		
		343.05(3)(A)	Operate w/o Valid License	\$45.00	\$0.00		
05/16/17	SCHROEDER,DEREK,R	DOB: 02/06/91	No: T-S186383-1	CULLEN,NATHANIEL,J			
11:00 AM	335 ADAMS ST	Age: 26	Issued: 04/05/17	JEFFERSON CO CIRCUI	ТСТ		
	WATERLOO WI, 53594		Inc #: 17-000132				
		Charge	Description	Fine	Collected		
		343.44(1)(A)	OPERATING WHILE SUSPEND	ED \$45.00	\$0.00		
05/16/17	STEVENS,ADAM,J	DOB: 03/13/99	No: C-1F80PBQ6N5	THOMFORD,SARAH,AN	INE		
11:00 AM	N157 WEST STREET	Age: 18	Issued: 04/27/17	JEFFERSON CO CIRCUI	ТСТ		
	WATERLOO WI, 53594		Inc #: 17-000175				
		Charge	Description	Fine	Collected		
		*278-1-947.01	DISORDERLY CONDUCT	\$0.00	\$0.00		

06/09/2017

Total Due:

09:14 AM

\$840.00

Page:

Court Calendar Report

Report Criteria:

Start Date	End Date	O	fficer	Court Type			
05/16/2017	05/16/2017	A	LL	JEFFERSON CO CIRCUIT CT			
Court Date 05/16/17 11:00 AM	Name TEUBERT, JESSICA, M 173 MILL ST WATERLOO WI, 53594	DOB: 07/20/84 Age: 32	Ticket No: C-1F80P9H5JW Issued: 04/11/17 Inc #: 17-000146	Officer/Court Type THOM,TRACY JEFFERSON CO CIRCUIT	CT		
		Charge	Description	Fine	Collected		
		*278-1-943.50	THEFT-SHOPLIFTING	\$45.00	\$0.00		
05/16/17 11:00 AM	WACKER,JILL,A 125 FRANKLIN ST WATERLOO WI, 53594	DOB: 04/22/68 Age: 48	No: T-1002487-2 Issued: 03/04/17 Inc #: 17-000174	CULLEN,NATHANIEL,J JEFFERSON CO CIRCUIT	CT		
		Charge	Description	Fine	Collected		
		346.53(6)	Parking/Standing where Prohibited	\$15.00	\$0.00		
	Ticket Count: 23		To	Total Fines: tal Payments:	\$840.00 \$0.00		

WATERLOO POLICE DEPARTMENT PARKING CITATIONS MAY, 2017

CitationNumber	014395	014394	014390	014369	014392	014393	013845	013839	014398	014403	014400	014451	014362	014347	014457	014387	014387	014463	014459	014456
First	Matthew	Matthew	Matthew	Shawn	Anna	Adrian	CORINA	Corina	Kayleen	Matthew	Matthew	Linda	Cassie	COREY	Matthew	Mashell	Mashell	Michael	Michael	Michael
Last	Lubasz	Lubasz	Lubasz	Berray	Schultz	Olvera Suarez	NOWAKOWSKI	Nowakowski	Acheson	Lubasz	Lubasz	Norton	Kopelke	BESL	Lubasz	McCarter	McCarter	Kohut	Kohut	Kohut
Location	Drop Box	Drop Box	Drop Box	Mail	Counter	Counter	Counter	Counter	Counter	Drop Box	Drop Box	Counter	Drop Box	Counter	Counter	Counter	Counter	Counter	Counter	Counter
Receipt	012001	012001	012001	012009	012013	012014	012015	012015	012016	012017	012017	012018	012019	012020	012022	012023	012023	012024	012024	012025
Method	Cash	Cash	Cash	Money Order	Cash	Cash	Cash	Cash	Cash	Cash	Cash	Check	Check	Check	Cash	Money Order	Money Order	Cash	Cash	Cash
Payment	10.00	10.00	10.00	30.00	10.00	10.00	30.00	30.00	10.00	10.00	10.00	10.00	30.00	30.00	10.00	10.00	20.00	10.00	10.00	10.00
Date Pa	5/3/2017	5/3/2017	5/3/2017	5/1/2017	5/4/2017	5/4/2017	5/5/2017	5/5/2017	5/15/2017	5/15/2017	5/15/2017	5/18/2017	5/18/2017	5/22/2017	5/22/2017	5/26/2017	5/26/2017	5/31/2017	5/31/2017	5/22/2017

310.00

Total Due

WATERLOO POLICE DEPARTMENT MONTHLY FLEET MAINTENANCE REPORT MONTH: May YEAR: 2017

2014 FORD EDGE UTILITY

PRINTED 06/09/2017 Page 1 of 2

Date Serviced	Mileage	Fuel Added	Fuel Costs	Maintenance Items	Maint. Costs
05/01/2017	38,912	8.4	\$19.35		
05/02/2017	38,991	8.3	\$19.05		
05/03/2017	39,040	5.4	\$12.50		
05/04/2017	39,095	5.7	\$13.20		
05/04/2017	39,152	6.1	\$13.92		
05/05/2017	39,199	4.7	\$10.89		
05/06/2017	39,262	7.5	\$17.22		
05/07/2017	39,345	8.3	\$19.01		
05/08/2017	39,397	5.5	\$12.70		
05/09/2017	39,507	9.8	\$22.50		
05/10/2017	39,571	5.9	\$13.50		
05/11/2017	39,631	6.4	\$14.75		
05/12/2017	39,707	6.4	\$14.75		
05/12/2017	39,760	6.2	\$14.34		
05/13/2017	39,808	6.1	\$13.98		
05/14/2017	39,892	7.9	\$18.16		
05/15/2017	39,949	6.2	\$14.33		
05/16/2017	40,043	7.8	\$17.90		
05/16/2017	40,100	5.4	\$12.23		
05/17/2017	40,151	6.4	\$14.50		
05/18/2017	40,235	8.6	\$19.50		
05/19/2017	40,281	5.8	\$13.00		
05/19/2017	40,381	7.0	\$15.83		
05/20/2017	40,435	5.6	\$12.55		
05/21/2017	40,520	8.6	\$19.38		
05/22/2017	40,594	6.8	\$15.40		
05/23/2017	40,672	8.8	\$20.01		
05/24/2017	40,754	8.8	\$20.02		
05/25/2017	40,838	10.6	\$24.25		
05/26/2017	40,915	8.0	\$18.12		
05/27/2017	40,976	5.5	\$12.50		
05/28/2017	41,035	7.3	\$16.65		
05/28/2017	41,092	4.6	\$10.51		
05/29/2017	41,147	6.1	\$13.88		
05/30/2017	41,215	7.8	\$17.70		
05/31/2017	41,295	7.8	\$17.74		
05/31/2017	41,347	5.2	\$11.82		

WATERLOO POLICE DEPARTMENT MONTHLY FLEET MAINTENANCE REPORT MONTH: May YEAR: 2017 2014 FORD EDGE UTILITY

PRINTED 06/09/2017 Page 2 of 2

BEGINNING MONTHLY MILEAGE:

38,869.0 MILES

ENDING MONTHLY MILEAGE:

41,363.0 MILES

TOTAL MILES DRIVEN:

2,494.0 MILES

TOTAL FUEL ADDED:

257.3 GALLONS

TOTAL FUEL COSTS:

\$587.64

MILES PER GALLON:

9.7 M.P.G.

TOTAL MAINTENANCE COSTS:

WATERLOO POLICE DEPARTMENT MONTHLY FLEET MAINTENANCE REPORT MONTH: May YEAR: 2017

ONTH: May YEA 2015 FORD SUV PRINTED 06/09/2017 Page 1 of 1

Date Serviced	Mileage	Fuel Added	Fuel Costs	Maintenance Items	Maint. Costs
05/01/2017	16,672	7.8	\$17.88		
05/04/2017	16,577	5.9	\$13.65		
05/06/2017	16,838	7.3	\$16.85		
05/07/2017	16,907	7.4	\$17.05		
05/10/2017	17,001	7.8	\$17.90		
05/13/2017	17,077	7.6	\$17.50		
05/18/2017	17,230	10.1	\$22.80		
05/20/2017	17,326	9.8	\$22.20		
05/23/2017	17,400	7.6	\$17.35		
05/25/2017	17,490	6.8	\$15.50		
05/30/2017	17,557	7.0	\$16.00		

BEGINNING MONTHLY MILEAGE: 16,642.0 MILES
ENDING MONTHLY MILEAGE: 17,606.0 MILES
TOTAL MILES DRIVEN: 964.0 MILES
TOTAL FUEL ADDED: 85.1 GALLONS
TOTAL FUEL COSTS: \$194.68
MILES PER GALLON: 11.3 M.P.G.
TOTAL MAINTENANCE COSTS:

WATERLOO POLICE DEPARTMENT MONTHLY FLEET MAINTENANCE REPORT MONTH: May YEAR: 2017

2017 FORD SUV

PRINTED 06/09/2017 Page 1 of 1

Date Serviced	Mileage	Fuel Added	Fuel Costs	Maintenance Items	Maint. Costs
05/04/2017	1,095	12.2	\$28.11		
05/06/2017	1,152	6.4	\$14.75		
05/19/2017	1,397	14.1	\$31.80		
05/31/2017	1,612	12.7	\$29.01		

BEGINNING MONTHLY MILEAGE: 933.0 MILES
ENDING MONTHLY MILEAGE: 1,619.0 MILES
TOTAL MILES DRIVEN: 686.0 MILES
TOTAL FUEL ADDED: 45.4 GALLONS
TOTAL FUEL COSTS: \$103.67
MILES PER GALLON: 15.1 M.P.G.
TOTAL MAINTENANCE COSTS:

Circulation												
	Jan	Feb	Mar	Apr	May	June	July	Aug	Sept	Oct	Nov	Dec
Waterloo residents	2319	2113	2587	2197	2500							
Non-residents	1346	1457	1482	1316	1354							
Monthly Total FYTD Total	3665 3665	3570 7235	4069 11304	3513 14817	3854 18671							
T T D Total	3003	7233	11304	14017	100/1							
Interlibrary loan												
Items loaned to	818	692	763	680	633							
Bridges WISCAT	27 845	28 720	27 790	25 705	27 660							
Monthly Total	845	1565	2355	3060	3720							
FYTD Total												
Items received from	666	700	687	631	642							
Bridges	6	13	5	18	16							
WISCAT	672	713	718	649	658							
Monthly Total FYTD Total	672	1385	2103	2752	3410							
Additional Circulation Statistics												
Children's Materials												
Monthly Total	1461	1628	1975	1603	1619							
FYTD Total	1461	3089	5064	3578	5197							
DVDs												
Monthly Total FYTD Total	1053 1053	1128 2181	1152 3333	1161 4494	1268 5762							
Additional Statistics	1033	2101	3333		3702							
	•											
Public Access Computer Use												
Wi Fi												
Monthly Total FYTD Total	105 105	101 206	97 303	101 404	96 500							
	100	200	303		300							
Public Internet	276	275	207									
Monthly Total FYTD Total	376 376	376 752	397 1149	451 1600	491 2091							
Total Public Computer Use	401	477	404	553	F07							
Monthly Total FYTD Total	481 481	477 958	494 1452	552 2004	587 2591							
Programs Adult Programs												
Number of programs												
Monthly Total	9	10	5	8	8							
FYTD Total	9	19	24	32	40							
Attendance Monthly Total	111	106	59	54	46							
FYTD Total	111	217	276	330	376							
Toon (12.19) Brograms												
Teen (12-18) Programs Number of programs												
Monthly Total	3	5	3	4	15							
FYTD Total	3	8	11	15	30							
Attendance (Adult + Teen) Monthly Total	20	25	14	28	259							
FYTD Total	20	45	59	87	346							
Children's Programs												
Number of programs												
Monthly Total	17	22	21	17	35							
FYTD Total Attendance (Adult + Child)	17	39	60	77	112							
Monthly Total	209	366	318	408	648							
FYTD Total	209	575	893	1301	1949							
Martin David David	Jan	Feb	Mar	April	May	June	July	Aug	Sept	Oct	Nov	Dec
Meeting Room Bookings												
Monthly Total	32	34	42	35	36							

Karl Junginger Memorial Library Mayor/Council/Board Report MAY 2017

FYTD Total	32	66	108	143	179	
Holdings						
FYTD Total	32361	29,496	29,700	29,345	28,998	
Number of Registered Borrov	vers					
Resident	1838	1780	1791	1800	1814	
Nonresident	965	948	962	966	970	
FYTD Total	2803	2728	2753	2766	2784	
Overdrive eBooks						
Monthly Total	156	190	168	134	164	
FYTD Total	156	346	514	648	812	
Audiobook downloads						
Monthly Total	130	137	145	146	120	
FYTD Total	130	267	412	558	678	
OUTREACH Circualtion						
Monthly Toal	95	120	105	85	106	
FYTD Total	95	215	320	405	511	

The Waterloo Water & Light Commission held their regular meeting on Tuesday, June 6, 2017 at 7:00 pm at the Waterloo Utilities office.

The meeting was called to order by President Tom Bergan. Present were Commissioners Devin Schumann, Tim Thomas, Larry Waldo, Superintendent Barry Sorenson, Utility Accountant Joy Bisco, and Town & Country Engineers Ben Hiedemann and Evan Chambers. Absent Ray Burbach.

Motion by Waldo, seconded by Schumann, to approve the minutes of the May 2, 2017 meeting. Motion carried.

Motion by Thomas, seconded by Waldo, to approve payment of the May bills as presented. Motion carried.

Town and County presented the options to obtain the new DNR phosphorus levels. Motion by Schumann, seconded by Waldo to start talks with Marshall and the DNR for purchasing Water Quality Treatment credits from Marshall. Motion carried.

Superintendent Sorenson asked the Commission for approval to change Phase 2 of the construction plan to a south feeder verse a west feeder to increase reliability. Motion by Schumann, seconded by Bergan, to approve changing the route and scope of Phase 2. Motion carried.

Superintendent Sorenson updated the Commission on the purchase of a new lawn tractor for the WWTP. The bucket and line trucks had their annual tests. The 1998 bucket truck failed and will be going in for repair. Truck replacement account was tabled.

Motion by Thomas, seconded by Schumann to approve 2018 thru 2020 wage increases as presented. Motion carried.

Discussion regarding the transfer of the sewer conveyance system from the City to the Utility. A revised agreement was presented. Commission President Bergan signed the agreement and it will be returned to the City.

Motion by Waldo, seconded by Thomas, to approve the CMAR report as presented.

Motion to adjourn by Schumann, seconded by Waldo. Motion carried.

Respectfully submitted,

Tim Thomas Secretary

List of Bills			
Alternative Technologies	450.00	MEUW	63.00
Aquafix Inc	1,169.02	Midwest Meter	8,620.00
LW Allen	251.64	NAPA	4.69
Baker Tilly	2,389.61	Nabco Entrances Inc	139.00
BP Credit Card Center Border States	672.91 8,583.81	Northern Lake Service Neitzel Auto & Hardware	153.60 340.73
CTW Corp	2,061.00	Payroll	37,941.55
Charter Communications	89.99	Payment Service Network	12.95
Cintas	343.55	Petty Cash WWTP	40.33
Crescent Electric Supply	419.33	Evan Pratt	255.77
City of Waterloo Treasurer	36,030.89	Portland Sanitary District	7,024.33
Diverse Electric LLC	4,131.25	Postmaster	1,043.45
DOA/Div of Energy Housing Farmers & Merchants State Bank	3,836.44	PSC Bodigos	3,047.89 24.27
Frontier	53,599.30 570.45	Redigas Resco	13,730.89
General Communications	355.00	Stuart Irby	370.00
GFC Leasing	57.00	SEERA/Focus on Energy	1,251.66
Kris Hensler	450.00	Superior Chemical	179.09
Hometown News	73.04	Schonstedt Instrument Co	251.89
IMS LLC	607.50	United Liquid Waste Recycling, Inc.	1,250.00
Inkworks Inc	330.25	US Cellular	4.84
Insight FS	164.97 160.31	USA VISA	372.35 830.15
Irby Jefferson Utilities	815.78	Waterloo Utilities	8,555.72
Jonas Office Products	217.78	Waterloo Building Center	26.25
K&B Auto	151.59	We Energies	711.51
Krause Power Engineering	5,919.73	Wisconsin State Lab	68.50
Lannoy Foods	57.16	Wisconsin Dept. of Revenue	8,710.23
Loeder Oil	78.66	WPPI Energy	222,006.49
MARC	194.59	Total Dishura amenta	\$444.000.00
		Total Disbursements	\$441,263.68
Report of Cash			
Checking Account #102-613:			
Balance 4/30/17			\$130,440.14
Transfer			125,000.00
Disbursements			-219,080.11
Disbursements Interest			-219,080.11 4.87
Disbursements Interest Service Charge		_	-219,080.11 4.87 -23.52
Disbursements Interest		_ 	-219,080.11 4.87
Disbursements Interest Service Charge	cement Fund)	_	-219,080.11 4.87 -23.52 \$36,341.38
Disbursements Interest Service Charge Balance 5/31/17 WWTP Account #374-547 (DNR Replace Balance 4/30/17	cement Fund)		-219,080.11 4.87 -23.52 \$36,341.38 \$219,141.05
Disbursements Interest Service Charge Balance 5/31/17 WWTP Account #374-547 (DNR Replace Balance 4/30/17 Deposit	cement Fund)		-219,080.11 4.87 -23.52 \$36,341.38
Disbursements Interest Service Charge Balance 5/31/17 WWTP Account #374-547 (DNR Replace Balance 4/30/17 Deposit Transfer for Expenses	cement Fund)	-	-219,080.11 4.87 -23.52 \$36,341.38 \$219,141.05 2,050.00
Disbursements Interest Service Charge Balance 5/31/17 WWTP Account #374-547 (DNR Replaced Balance 4/30/17 Deposit Transfer for Expenses Interest	cement Fund)		-219,080.11 4.87 -23.52 \$36,341.38 \$219,141.05 2,050.00 69.52
Disbursements Interest Service Charge Balance 5/31/17 WWTP Account #374-547 (DNR Replace Balance 4/30/17 Deposit Transfer for Expenses	cement Fund)		-219,080.11 4.87 -23.52 \$36,341.38 \$219,141.05 2,050.00
Disbursements Interest Service Charge Balance 5/31/17 WWTP Account #374-547 (DNR Replaced Balance 4/30/17 Deposit Transfer for Expenses Interest	cement Fund)		-219,080.11 4.87 -23.52 \$36,341.38 \$219,141.05 2,050.00 69.52
Disbursements Interest Service Charge Balance 5/31/17 WWTP Account #374-547 (DNR Replaced Balance 4/30/17 Deposit Transfer for Expenses Interest Balance 5/31/17	cement Fund)		-219,080.11 4.87 -23.52 \$36,341.38 \$219,141.05 2,050.00 69.52 \$221,260.57
Disbursements Interest Service Charge Balance 5/31/17 WWTP Account #374-547 (DNR Replace Balance 4/30/17 Deposit Transfer for Expenses Interest Balance 5/31/17 Debt Service Account #3015323: Balance 4/30/17 Deposit	cement Fund)		-219,080.11 4.87 -23.52 \$36,341.38 \$219,141.05 2,050.00 69.52 \$221,260.57
Disbursements Interest Service Charge Balance 5/31/17 WWTP Account #374-547 (DNR Replace Balance 4/30/17 Deposit Transfer for Expenses Interest Balance 5/31/17 Debt Service Account #3015323: Balance 4/30/17 Deposit Bond Payment	cement Fund)		-219,080.11 4.87 -23.52 \$36,341.38 \$219,141.05 2,050.00 69.52 \$221,260.57 \$229,423.87 53,420.00
Disbursements Interest Service Charge Balance 5/31/17 WWTP Account #374-547 (DNR Replace Balance 4/30/17 Deposit Transfer for Expenses Interest Balance 5/31/17 Debt Service Account #3015323: Balance 4/30/17 Deposit Bond Payment Interest	cement Fund)		-219,080.11 4.87 -23.52 \$36,341.38 \$219,141.05 2,050.00 69.52 \$221,260.57 \$229,423.87 53,420.00 149.54
Disbursements Interest Service Charge Balance 5/31/17 WWTP Account #374-547 (DNR Replace Balance 4/30/17 Deposit Transfer for Expenses Interest Balance 5/31/17 Debt Service Account #3015323: Balance 4/30/17 Deposit Bond Payment	cement Fund)		-219,080.11 4.87 -23.52 \$36,341.38 \$219,141.05 2,050.00 69.52 \$221,260.57 \$229,423.87 53,420.00
Disbursements Interest Service Charge Balance 5/31/17 WWTP Account #374-547 (DNR Replace Balance 4/30/17 Deposit Transfer for Expenses Interest Balance 5/31/17 Debt Service Account #3015323: Balance 4/30/17 Deposit Bond Payment Interest Balance 5/31/17	cement Fund)		-219,080.11 4.87 -23.52 \$36,341.38 \$219,141.05 2,050.00 69.52 \$221,260.57 \$229,423.87 53,420.00 149.54
Disbursements Interest Service Charge Balance 5/31/17 WWTP Account #374-547 (DNR Replace Balance 4/30/17 Deposit Transfer for Expenses Interest Balance 5/31/17 Debt Service Account #3015323: Balance 4/30/17 Deposit Bond Payment Interest	cement Fund)		-219,080.11 4.87 -23.52 \$36,341.38 \$219,141.05 2,050.00 69.52 \$221,260.57 \$229,423.87 53,420.00 149.54
Disbursements Interest Service Charge Balance 5/31/17 WWTP Account #374-547 (DNR Replace Balance 4/30/17 Deposit Transfer for Expenses Interest Balance 5/31/17 Debt Service Account #3015323: Balance 4/30/17 Deposit Bond Payment Interest Balance 5/31/17 Money Market Account #110-832: Balance 4/30/17 Deposits	cement Fund)		-219,080.11 4.87 -23.52 \$36,341.38 \$219,141.05 2,050.00 69.52 \$221,260.57 \$229,423.87 53,420.00 149.54 \$282,993.41 \$713,156.07 475,283.46
Disbursements Interest Service Charge Balance 5/31/17 WWTP Account #374-547 (DNR Replace Balance 4/30/17 Deposit Transfer for Expenses Interest Balance 5/31/17 Debt Service Account #3015323: Balance 4/30/17 Deposit Bond Payment Interest Balance 5/31/17 Money Market Account #110-832: Balance 4/30/17 Deposits Transfer	cement Fund)		-219,080.11 4.87 -23.52 \$36,341.38 \$219,141.05 2,050.00 69.52 \$221,260.57 \$229,423.87 53,420.00 149.54 \$282,993.41 \$713,156.07 475,283.46 -127,050.00
Disbursements Interest Service Charge Balance 5/31/17 WWTP Account #374-547 (DNR Replace Balance 4/30/17 Deposit Transfer for Expenses Interest Balance 5/31/17 Debt Service Account #3015323: Balance 4/30/17 Deposit Bond Payment Interest Balance 5/31/17 Money Market Account #110-832: Balance 4/30/17 Deposits Transfer Disbursements	cement Fund)		-219,080.11 4.87 -23.52 \$36,341.38 \$219,141.05 2,050.00 69.52 \$221,260.57 \$229,423.87 53,420.00 149.54 \$282,993.41 \$713,156.07 475,283.46 -127,050.00 -222,006.49
Disbursements Interest Service Charge Balance 5/31/17 WWTP Account #374-547 (DNR Replace Balance 4/30/17 Deposit Transfer for Expenses Interest Balance 5/31/17 Debt Service Account #3015323: Balance 4/30/17 Deposit Bond Payment Interest Balance 5/31/17 Money Market Account #110-832: Balance 4/30/17 Deposits Transfer Disbursements Interest	cement Fund)		-219,080.11 4.87 -23.52 \$36,341.38 \$219,141.05 2,050.00 69.52 \$221,260.57 \$229,423.87 53,420.00 149.54 \$282,993.41 \$713,156.07 475,283.46 -127,050.00 -222,006.49 793.56
Disbursements Interest Service Charge Balance 5/31/17 WWTP Account #374-547 (DNR Replace Balance 4/30/17 Deposit Transfer for Expenses Interest Balance 5/31/17 Debt Service Account #3015323: Balance 4/30/17 Deposit Bond Payment Interest Balance 5/31/17 Money Market Account #110-832: Balance 4/30/17 Deposits Transfer Disbursements	cement Fund)		-219,080.11 4.87 -23.52 \$36,341.38 \$219,141.05 2,050.00 69.52 \$221,260.57 \$229,423.87 53,420.00 149.54 \$282,993.41 \$713,156.07 475,283.46 -127,050.00 -222,006.49 793.56 -168.73
Disbursements Interest Service Charge Balance 5/31/17 WWTP Account #374-547 (DNR Replace Balance 4/30/17 Deposit Transfer for Expenses Interest Balance 5/31/17 Debt Service Account #3015323: Balance 4/30/17 Deposit Bond Payment Interest Balance 5/31/17 Money Market Account #110-832: Balance 4/30/17 Deposits Transfer Disbursements Interest Service Charge	cement Fund)		-219,080.11 4.87 -23.52 \$36,341.38 \$219,141.05 2,050.00 69.52 \$221,260.57 \$229,423.87 53,420.00 149.54 \$282,993.41 \$713,156.07 475,283.46 -127,050.00 -222,006.49 793.56
Disbursements Interest Service Charge Balance 5/31/17 WWTP Account #374-547 (DNR Replace Balance 4/30/17 Deposit Transfer for Expenses Interest Balance 5/31/17 Debt Service Account #3015323: Balance 4/30/17 Deposit Bond Payment Interest Balance 5/31/17 Money Market Account #110-832: Balance 4/30/17 Deposits Transfer Disbursements Interest Service Charge	cement Fund)		-219,080.11 4.87 -23.52 \$36,341.38 \$219,141.05 2,050.00 69.52 \$221,260.57 \$229,423.87 53,420.00 149.54 \$282,993.41 \$713,156.07 475,283.46 -127,050.00 -222,006.49 793.56 -168.73 \$840,007.87
Disbursements Interest Service Charge Balance 5/31/17 WWTP Account #374-547 (DNR Replace Balance 4/30/17 Deposit Transfer for Expenses Interest Balance 5/31/17 Debt Service Account #3015323: Balance 4/30/17 Deposit Bond Payment Interest Balance 5/31/17 Money Market Account #110-832: Balance 4/30/17 Deposits Transfer Disbursements Interest Service Charge Balance 5/31/17 Bond Construction Account: Electric	cement Fund)		-219,080.11 4.87 -23.52 \$36,341.38 \$219,141.05 2,050.00 69.52 \$221,260.57 \$229,423.87 53,420.00 149.54 \$282,993.41 \$713,156.07 475,283.46 -127,050.00 -222,006.49 793.56 -168.73 \$840,007.87
Disbursements Interest Service Charge Balance 5/31/17 WWTP Account #374-547 (DNR Replace Balance 4/30/17 Deposit Transfer for Expenses Interest Balance 5/31/17 Debt Service Account #3015323: Balance 4/30/17 Deposit Bond Payment Interest Balance 5/31/17 Money Market Account #110-832: Balance 4/30/17 Deposits Transfer Disbursements Interest Service Charge Balance 5/31/17 Bond Construction Account: Electric Water	cement Fund)		-219,080.11 4.87 -23.52 \$36,341.38 \$219,141.05 2,050.00 69.52 \$221,260.57 \$229,423.87 53,420.00 149.54 \$282,993.41 \$713,156.07 475,283.46 -127,050.00 -222,006.49 793.56 -168.73 \$840,007.87
Disbursements Interest Service Charge Balance 5/31/17 WWTP Account #374-547 (DNR Replace Balance 4/30/17 Deposit Transfer for Expenses Interest Balance 5/31/17 Debt Service Account #3015323: Balance 4/30/17 Deposit Bond Payment Interest Balance 5/31/17 Money Market Account #110-832: Balance 4/30/17 Deposits Transfer Disbursements Interest Service Charge Balance 5/31/17 Bond Construction Account: Electric Water Construction Payment	cement Fund)		-219,080.11 4.87 -23.52 \$36,341.38 \$219,141.05 2,050.00 69.52 \$221,260.57 \$229,423.87 53,420.00 149.54 \$282,993.41 \$713,156.07 475,283.46 -127,050.00 -222,006.49 793.56 -168.73 \$840,007.87 1,496,867.96 220,875.45
Disbursements Interest Service Charge Balance 5/31/17 WWTP Account #374-547 (DNR Replace Balance 4/30/17 Deposit Transfer for Expenses Interest Balance 5/31/17 Debt Service Account #3015323: Balance 4/30/17 Deposit Bond Payment Interest Balance 5/31/17 Money Market Account #110-832: Balance 4/30/17 Deposits Transfer Disbursements Interest Service Charge Balance 5/31/17 Bond Construction Account: Electric Water	cement Fund)		-219,080.11 4.87 -23.52 \$36,341.38 \$219,141.05 2,050.00 69.52 \$221,260.57 \$229,423.87 53,420.00 149.54 \$282,993.41 \$713,156.07 475,283.46 -127,050.00 -222,006.49 793.56 -168.73 \$840,007.87
Disbursements Interest Service Charge Balance 5/31/17 WWTP Account #374-547 (DNR Replace Balance 4/30/17 Deposit Transfer for Expenses Interest Balance 5/31/17 Debt Service Account #3015323: Balance 4/30/17 Deposit Bond Payment Interest Balance 5/31/17 Money Market Account #110-832: Balance 4/30/17 Deposits Transfer Disbursements Interest Service Charge Balance 5/31/17 Bond Construction Account: Electric Water Construction Payment	cement Fund)		-219,080.11 4.87 -23.52 \$36,341.38 \$219,141.05 2,050.00 69.52 \$221,260.57 \$229,423.87 53,420.00 149.54 \$282,993.41 \$713,156.07 475,283.46 -127,050.00 -222,006.49 793.56 -168.73 \$840,007.87
Disbursements Interest Service Charge Balance 5/31/17 WWTP Account #374-547 (DNR Replace Balance 4/30/17 Deposit Transfer for Expenses Interest Balance 5/31/17 Debt Service Account #3015323: Balance 4/30/17 Deposit Bond Payment Interest Balance 5/31/17 Money Market Account #110-832: Balance 4/30/17 Deposits Transfer Disbursements Interest Service Charge Balance 5/31/17 Bond Construction Account: Electric Water Construction Payment Balance 5/31/17	cement Fund)		-219,080.11 4.87 -23.52 \$36,341.38 \$219,141.05 2,050.00 69.52 \$221,260.57 \$229,423.87 53,420.00 149.54 \$282,993.41 \$713,156.07 475,283.46 -127,050.00 -222,006.49 793.56 -168.73 \$840,007.87

Balance 5/31/17

Mike Kawula

From:	Amy <asstmanager@watertownhumanesociety.org></asstmanager@watertownhumanesociety.org>
Sent:	Friday, June 02, 2017 4:20 PM

Sent: Friday, June 02, 2017 4:20 PM **To:** cityhall@waterloowi.us

Subject: Animal Intake for Watertown Humane Society

Hello,

Here are the intake numbers for the month of May for all animals coming in from Waterloo:

Stray Feline- 0

Surrendered Feline- 1

Stray Canine- 0

Surrendered Canine- 1

Thank you,

Watertown Humane Society

CITY OF WATERLOO	Check Register	Page: 1
	Pay Period Date(s): 04/23/2017 to 05/20/2017	Jun 05, 2017 08:33am

						Jun 05, 2017 08:33am
Pay Per Date	Jrnl	Check Date	Check Number	Payee	Emp No	Amount
05/06/17	PC.	05/11/17	31270	BUTZINE, RAYNELLE M	1001	724.44
	PC	05/11/17	31279	BAIRD, LOIS A.M.	1001	1,286.05
	PC	05/11/17	31281			
	PC			KAWULA, MICHAEL J	1003	1,351.08
		05/11/17	31282	HANSEN JR., MORTON J.	1008	1,499.87
05/06/17	PC	05/11/17	31283	BURGOS COLON, JESUS	1043	369.51
05/06/17	PC	05/11/17	31284	BRITZKE, NATHANIEL E	1045	33.29
05/06/17	PC	05/11/17	31285	SCHEER, WILLIAM HENRY	1046	19.02
05/06/17	PC	05/11/17		CHRISTOPHER DANIEL W	1049	21.40
05/06/17	PC	05/11/17		GARTNER, FRANCINE A	1101	918.60
05/06/17	PC	05/11/17		LANGE, RANDIE R	1104	1,651.03
	PC	05/11/17	31289	BOLLIG, RANDY P	1113	1,287.44
05/06/17	PC	05/11/17		THOMFORD, SARAH A	1115	1,451.27
	PC	05/11/17	31291	BREITENFELDT, NICHOLA	1118	1,562.59
05/06/17	PC	05/11/17		CULLEN, NATHANIEL J	1120	1,337.41
05/06/17	PC	05/11/17	31293	THOM, TRACY S	1121	1,430.39
05/06/17	PC	05/11/17	31294	RUPPRECHT, JOSEPH JAY	1126	1,421.00
05/06/17	PC	05/11/17		WARNER II, DAVID NEIL	1130	182.14
05/06/17	PC	05/11/17	31296	WORZALLA, GREGORY S	1138	105.28
05/06/17	PC	05/11/17		YERGES, GARY A	1203	1,264.82
05/06/17	PC	05/11/17	31298	ROBBINS, JEFFREY K	1204	1,071.47
	PC	05/11/17	31299	YERGES, CHAD M	1206	1,425.81
05/06/17		05/11/17		HAUPTLI, CHRISTOPHER I	1207	1,003.07
05/06/17	PC	05/11/17	31301		1208	474.15
05/06/17	PC	05/11/17		ZIBELL, JOEL R	1251	1,027.43
05/06/17	PC	05/11/17		GRENAWALT, BEVERLY A	1260	361.05
05/06/17	PC	05/11/17		BRUECKNER, AMANDA EF	1261	910.79
05/06/17	PC	05/11/17	31305	MOUNTFORD, KELLI ANN	1263	1,425.74
05/06/17	PC	05/11/17		JACOB, PAULA LYNN	1203	864.96
05/06/17	PC	05/11/17		TARNOWSKI, MEGAN MAE	1287	142.87
	PC	05/11/17		KOHN, JEAN BAHLS		
05/06/17		05/11/17			1288	73.56
05/06/17	PC		31309	VOSTERS, ABIGAIL PATRI	1289	194.39
05/06/17	PC	05/11/17		SPIES, ALYSSA MARIE	1290	112.34
05/06/17	PC	05/11/17	31311	HABERKORN, GABRIEL J	1305	1,258.13
05/06/17	PC	05/11/17		HABERMAN, MICHAEL J	1309	326.88
05/06/17	PC	05/11/17		HOLZHUETER, THOMAS	1349	315.69
05/06/17		05/11/17		DORN, DANIELLE JOLENE	1371	69.26
05/06/17		05/11/17		KRAUSE, BRANDI M	1372	50.79
05/06/17		05/11/17		NEUPERT, DALE EDWARD	1606	177.77
05/06/17	PC	05/11/17		SCHOENWETTER, LOREN	1607	203.17
05/06/17		05/11/17		BUTZINE, JASON V	1706	1,279.48
05/06/17		05/11/17		PETRIE, MATTHEW T	1756	1,319.78
05/06/17	PC	05/11/17		LOYO, HERFRANK JOSE	1757	373.35
05/06/17	PC	05/11/17	31321	BUTZINE, VERN LEROY	1801	307.83
05/20/17	PC	05/25/17	31322	BUTZINE, RAYNELLE M	1001	760.28
05/20/17	PC	05/25/17	31323	BAIRD, LOIS A.M.	1002	1,171.37
05/20/17	PC	05/25/17	31324	KAWULA, MICHAEL J	1003	1,351.08
05/20/17	PC	05/25/17		HANSEN JR., MORTON J.	1008	1,499.87
05/20/17		05/25/17		BURGOS COLON, JESUS	1043	406.02
05/20/17		05/25/17		BRITZKE, NATHANIEL E	1045	171.22
05/20/17	_	05/25/17		SCHEER, WILLIAM HENRY	1046	19.02
05/20/17		05/25/17		CHRISTOPHER DANIEL W	1049	236.47
05/20/17		05/25/17		GARTNER, FRANCINE A	1101	922.10
05/20/17		05/25/17		LANGE, RANDIE R	1104	1,606.02
05/20/17		05/25/17		SORENSON, DENIS P	1106	628.91
05/20/17		05/25/17		BOLLIG, RANDY P	1113	1,286.54
00,20,11	PC	05/25/17		THOMFORD, SARAH A	1115	1.549.94

CITY OF WATERLOO	Check Register	Page: 2
	Pay Period Date(s): 04/23/2017 to 05/20/2017	Jun 05, 2017, 08:33am

		*	rayrenc	od Date(s): 04/23/2017 to 05/20	72017	Jun 05, 2017 08:33am
Pay Per Date	Jrnl	Check Date	Check Number	Payee	Emp No	Amount
05/20/17	PC	05/25/17	31335	BREITENFELDT, NICHOLA	1118	1,555.34
	PC	05/25/17		CULLEN, NATHANIEL J	1120	1,348.38
	PC	05/25/17	31337	THOM, TRACY S	1121	
	PC	05/25/17		RUPPRECHT, JOSEPH JAY		1,772.27
	PC				1126	1,420.66
	PC	05/25/17 05/25/17	31339	WARNER II, DAVID NEIL	1130	70.28
			31340	WORZALLA, GREGORY S	1138	210.55
05/20/17	PC	05/25/17	31341	YERGES, GARY A	1203	1,268.32
05/20/17	PC	05/25/17	31342	ROBBINS, JEFFREY K	1204	1,024.69
05/20/17	PC	05/25/17	31343	YERGES, CHAD M	1206	1,362.06
05/20/17	PC	05/25/17	31344	HAUPTLI, CHRISTOPHER I	1207	1,006.57
05/20/17	PC	05/25/17	31345		1208	893.07
05/20/17	PC	05/25/17	31346		1251	1,069.57
	PC	05/25/17	31347	GRENAWALT, BEVERLY A	1260	279.09
05/20/17	PC	05/25/17	31348		1261	916.57
	PC	05/25/17	31349		1263	1,436.93
05/20/17	PC	05/25/17	31350	JACOB, PAULA LYNN	1276	864.96
05/20/17	PC	05/25/17	31351	DATKA, AMBER ELIZABET	1281	43.68
05/20/17	PC	05/25/17	31352	TARNOWSKI, MEGAN MAE	1287	117.65
05/20/17	PC	05/25/17		KOHN, JEAN BAHLS	1288	69.22
05/20/17	PC	05/25/17	31354	VOSTERS, ABIGAIL PATRI	1289	251.18
05/20/17	PC	05/25/17	31355	SPIES, ALYSSA MARIE	1290	97.77
05/20/17	PC	05/25/17	31356	HABERKORN, GABRIEL J	1305	1,261.63
05/20/17	PC	05/25/17		HABERMAN, MICHAEL J	1309	309.21
05/20/17	PC	05/25/17	31358	HOLZHUETER, THOMAS	1349	343.11
05/20/17	PC	05/25/17	31359	KRAUSE, BRANDI M	1372	96.97
05/20/17	PC	05/25/17	31360		1373	92.35
05/20/17	PC	05/25/17	31361	SCHAEFER, BRANDI LYNN	1375	91.20
05/20/17	PC	05/25/17		NEUPERT, DALE EDWARD	1606	267.81
05/20/17	PC	05/25/17	31363	SCHOENWETTER, LOREN	1607	263.20
05/20/17	PC	05/25/17	31364	BUTZINE, JASON V	1706	1,276.90
05/20/17	PC	05/25/17		PETRIE, MATTHEW T	1756	1,366.80
05/20/17	PC	05/25/17		LOYO, HERFRANK JOSE	1757	206.86
05/20/17	PC	05/25/17	31367	BENISCH, WESLEY L		
05/20/17	PC	05/25/17		LANGE, TINA MARIE	1900	646.43
05/20/17	PC	05/25/17	31360	PUTZINE VEDNIEDOV	1903	75.27
05/20/17			31309	BUTZINE, VERN LEROY	1904	16.62
		05/25/17		STROBEL, CRAIG RANDAL	1933	107.13
05/20/17		05/25/17		JOYCE, LINDA MAY	1934	65.24
05/20/17		05/25/17		KUHLOW, JULIE A	1936	249.34
05/20/17		05/25/17		DORNACKER, KURT R	1941	100.05
05/20/17		05/25/17		RENFORTH, ROBERT L.	1945	332.46
05/20/17		05/25/17		BUTZINE, CHAD A	1952	11.99
05/20/17		05/25/17		WEBER, RYAN JON DOUG	1955	287.82
05/20/17		05/25/17		COTTING, JOHN ERIC	1963	368.94
05/20/17		05/25/17		ZIEROTH, DAVID M	1981	18.47
05/20/17		05/25/17		BOEDEFELD, JON HARAL[1982	252.93
05/20/17		05/25/17		BUTZINE, CHRISTINE ELIZ	1983	185.93
05/20/17		05/25/17		BENISCH, EMILIE K	1990	160.07
05/20/17		05/25/17		SCHMIDT, MARLYS J	2004	251.20
05/20/17		05/25/17		COLLINS, BILLIE LYNN	2011	21.23
05/20/17	PC	05/25/17		HERING, KEENAN BRADLE	2012	266.22
05/20/17		05/25/17		GRIFFIN, MICHELLE KATH	2017	96.04
05/20/17		05/25/17		CHRISTIANSON, RUSSELL	2022	156.99
05/20/17		05/25/17		UMLAND, CHRISTOPHER I	2035	7.73
05/20/17		05/25/17		KOPPA, CHRISTINA J	2038	29.23
		05/25/17		HENSLER, JORDAN DALE	2039	141.27
	PC	05/25/17		GLASS, RICHARD S		· · · · · · · · · · · · · · · · · · ·

X.

CITY OF WATERLOO		Check Register Pay Period Date(s): 04/23/2017 to 05/20/2017			Page: 3 Jun 05, 2017 08:33am	
Pay Per Date	Jrnl	Check Date	Check Number	Payee	Emp No	Amount
Gran	d Totals:					70,872.56

APPROVED BY

		····
PRE-PAID GENERAL DISBURSEMENTS	05-19-2017 TO 05-31-2017	\$ 1,645.45
PRE-PAID GENERAL DISBURSEMENTS	06-01-2017 TO 06-14-2017	\$ 305,479.54
GENERAL DISBURSEMENTS	06-15-2017	\$ 127,609.66

TOTAL DISBURSEMENTS

\$ 434,734.65

Invoice Register - Board Report Input Date(s): 05/19/2017 - 05/31/2017

Page: 1 Jun 12, 2017 08:51pm

Vendor Name Invoice No	Seq	Туре	Vendor No	Description	Inv Date	Due Date	Total Cost
-				1			
5/25/2017 BADGERLAND COMPUTER	RS &	NETW	ORK				
BADGERLAND COMPUTER							
10028		Inv		TER MAINT MOTHERBOARD	05/17/2017	05/25/2017	45.00
10031		lnv		TER MAINT DRIVE MAPPING	05/18/2017	05/25/2017	131.25
10032	1	lnv	CLERK COMPU	TER MAINT NETWORK DRIVE	05/18/2017	05/25/2017	297.50
Total BADGERLAND (СОМІ	PUTER	RS & NETWORK				473.75
D & D CLEANING SERVICE		;					
D & D CLEANING SERVICE		1	2670	N OONTDAOT 5/0 5/40/47	05/00/0047	05/05/0047	0.40.00
KJML0897 WCH0897	1	lnv Inv		N CONTRACT 5/8-5/18/17 EAN CONTRACT 05/08-05/18/;	05/22/2017 05/22/2017	05/25/2017 05/25/2017	640.88 250.00
WPD0897		Inv		CLEANING 5/08-5/18/17	05/22/2017	05/25/2017	250.00
					00,227		
Total D & D CLEANIN	G SE	RVICE	LLC				1,140.88
WISCONSIN SCTF							
WISCONSIN SCTF			14080				
WK#11 2017		inv		RT WK #11 BURGOS	05/25/2017	05/25/2017	23.08
WK#11 2017	2	lnv	CHILD SUPPOR	RT WK #11 UMLAND	05/25/2017	05/25/2017	7.74
Total WK#11 2017							30.82
Total WISCONSIN SC	TF						30.82
Total 5/25/2017							1,645.45
Grand Total:							1,645.45
Vendor Number Hash:			24790				
Vendor Number Hash - Split	:		38870				
Total Number of Invoices:			7				
Total Number of Transaction	s:		8				
Terms Description	n		Invoice Amt	Net Inv Amt			
Open Terms			1,645.45	1,645.45			
			1,645.45	1,645.45			

Invoice Register - Board Report Input Date(s): 06/01/2017 - 06/14/2017

Page: 1 Jun 12, 2017 08:52pm

Vendor Name Invoice No		Туре	Vendor No Description	Inv Date	Due Date	Total Cost
6/1/2017 5 ALARM 5 ALARM			100120			
166128-1 Total 5 ALARM	1	lnv	FIRE & EMS PROTECT UNIFORM HELMETS	05/09/2017	06/01/2017	935.46 935.46
ASSOCIATED APPRAISA	ı					333.40
ASSOCIATED APPRAISAL 127211	•	Inv	633 ASSESSOR PROFESSIONAL FEES POST IN1	06/01/2017	06/01/2017	21.27
Total ASSOCIATED	APPR.	AISAL				21.27
AT & T AT & T 414Z48000503 05/2017	1	Inv	670 POLICE ADMIN TELEPHONE 5/17	05/13/2017	06/01/2017	301.95
	'	1114	TOLIGE ADMINITELLITIONE 3/1/	03/13/2017	00/01/2017	•
Total AT & T						301.95
AXLEY BRYNELSON, LLP AXLEY BRYNELSON, LLP 697126 697126 697126			780 ATTORNEY FEES/DRONE AATTORNEY FEES/WATERLOO UTILITIES ATTORNEY FEES/RIVER CLEANUP ATTORNEY FEES/TID #3	05/26/2017 05/26/2017 05/26/2017 05/26/2017	06/01/2017 06/01/2017 06/01/2017 06/01/2017	214.50 264.00 49.50 1,039.50
Total 697126						1,567.50
697128	1	Inv	ATTORNEY FEES TID #2 MOVIN OUT	05/26/2017	06/01/2017	769.25
Total AXLEY BRYNE	LSON	I, LLP				2,336.75
BCN TELECOM, INC BCN TELECOM, INC 22262082	1	lnv	100422 FIRE DEPT ADMIN TELEPHONE 5/2017	05/15/2017	06/01/2017	137.11
Total BCN TELECON	Л, INC					137.11
CENTER POINT LARGE P CENTER POINT LARGE P 1475656	RINT	Inv	2002 LIBRARY BOOKS ADULT CO\$	05/03/2017	06/01/2017	75.51
Total CENTER POIN	T LAR	GE PF	RINT			75.51
COMPLETE OFFICE OF V			1592			
824537 824537 824537 824537	1 2 3	Inv Inv Inv Inv	LIBRARY CO\$ CLEANING SUPPLIES BAGS LIBRARY CO\$ CLEANING SUPPLIES TOWEL GARAGE & SHED SUPPLIES ROLL TOWELS MUNI BLDG CLEANING SUPPLIES TOWELS	05/24/2017 05/24/2017 05/24/2017 05/24/2017	06/01/2017 06/01/2017 06/01/2017 06/01/2017	89.98 267.98 504.90 173.98
Total 824537						1,036.84
824895 825397 825460	1 1 1	Inv Inv Inv	GARAGE & SHED SUPPLIES ROLL TOWELS GARAGE & SHED SUPPLIES ROLL TOWELS PARKS FIREMEN'S SUPPLIES LINERS	05/24/2017 05/25/2017 05/25/2017	06/01/2017 06/01/2017 06/01/2017	47.00 47.00 88.32

Vendor Name Invoice No	Seq	Туре	Vendor No Description	Inv Date	Due Date	Total Cost
Total COMPLETE OF	FICE	OF W	SCONSIN			1,125.16
			OCCINOIN			1,123.10
D & D CLEANING SERVICE D & D CLEANING SERVICE		•	2670			
KJML0898	1	Inv	LIBRARY CLEAN CONTRACT 05/22-05/26/201	05/29/2017	06/01/2017	320.44
WCH0898	1	Inv	MUNI BLDG CLEAN CONTRACT 05/22-05/25/	05/29/2017	06/01/2017	125.00
WCH0898	2	Inv	MUNI BLDG CLEAN WINDOWS 05/26/17	05/29/2017	06/01/2017	40.00
Total WCH0898						165.00
WPD0898	1	Inv	POLICE ADMIN CLEANING 05/22-05/25/17	05/29/2017	06/01/2017	125.00
Total D & D CLEANIN	IG SE	RVICE	ELLC			610.44
DEMCO, INC.						
DEMCO, INC.			2950	0=//=/00/=	00/04/0047	4.40.00
6137377 6137377		Inv Inv	LIBRARY CO\$ SUPPLIES PRINT LIBRARY CO\$ SUPPLIES S&H	05/17/2017 05/17/2017	06/01/2017 06/01/2017	140.09 5.00
	۷	1110	EIBNANT COU SOFF EIEG SWIT	03/1//2017	00/01/2017	-
Total 6137377						145.09
Total DEMCO, INC.						145.09
EMERGENCY COMMUNIC						
EMERGENCY COMMUNICA 2452		N SYTE Inv	E 3674 EMERGENCY GOVT SIREN MAINT INSPECT/	05/16/2017	06/01/2017	990.67
Total EMERGENCY (COMM	1UNIC	ATION SYTEMS			990.67
	-					
FRONTIER FRONTIER			4340			
262-159-0702 05/2017	1	Inv	CLERK TELEPHONE	05/19/2017	06/01/2017	233.64
262-159-0702 05/2017	2	Inv	POLICE ADMIN TELEPHONE	05/19/2017	06/01/2017	369.83
262-159-0702 05/2017	3	Inv	LIBRARY TELEPHONE	05/19/2017	06/01/2017	102.01
262-159-0702 05/2017	4	Inv	DPW TELEPHONE	05/19/2017	06/01/2017	37.04
262-159-0702 05/2017	5	Inv	DPW INTERNET	05/19/2017	06/01/2017	43.99
Total 262-159-0702 0	5/201	7				786.51
Total FRONTIER						786.51
GENERAL COMMUNICATI	ONS,	INC.				
GENERAL COMMUNICATION			4510			
240379	1	Inv	GARAGE & SHED REPAIRS PA SYSTEM	05/17/2017	06/01/2017	62.50
Total GENERAL CON	MUN	IICATI	ONS, INC.			62.50
HERMANSON SNOW & IC						
HERMANSON SNOW & ICI 7958		VTROL Inv	_ 5355 SPL ASSESS/SIDEWALKS/ROTH	04/03/2017	06/01/2017	1,550.00
Total HERMANSON S	SNOV	V & ICI	E CONTROL			1,550.00
	, 0,	. 5.101	· · · · · · · · · · · · · · · · ·			
HOTMAR, THOMAS						

Invoice Register - Board Report Input Date(s): 06/01/2017 - 06/14/2017

Page: 3 Jun 12, 2017 08:52pm

Vendor Name Invoice No	Seq	Туре	Vendor No Description	Inv Date	Due Date	Total Cost
4843951	1	Inv	SNOW REMOVAL 2016-2017 MAUNESHA BU	05/22/2017	06/01/2017	90.00
Total HOTMAR, THO	MAS					90.00
KAWULA, MICHAEL J						
KAWULA, MICHAEL J 05/2017	1	lnv	6465 CLERK MEETING - LWMMI CONF	05/11/2017	06/01/2017	85.60
Total KAWULA, MICH	HAEL	J				85.60
KERI SELLNOW			07404			
KERI SELLNOW BOR 2017	1	Inv	25161 ASSESSMENT BOARD OF REVIEW MTG/TR/	05/26/2017	06/01/2017	25.00
Total KERI SELLNOV	٧					25.00
KUNKEL ENGINEERING G			0040			
KUNKEL ENGINEERING G 0223218		Inv	6840 CAPITAL PROJ SIDEWALKS/ANNA ST	05/15/2017	06/01/2017	110.00
0223218 0223218	2	Inv Inv	LIBRARY BLDG REPAIR-MAINT/PARKING LO TID#2 ENGINEERING FEES	05/15/2017 05/15/2017	06/01/2017 06/01/2017	190.00 1,900.00
Total 0223218	_			00.10/2011		2,200.00
0223219	1	Inv	CAPITAL PROJ TID#1 STH 19	05/15/2017	06/01/2017	1,305.00
0223226		Inv	CAPITAL PROJ STREETS PORTER STREET	05/15/2017	06/01/2017	17,872.50
Total KUNKEL ENGI	NEER	ING G	ROUP			21,377.50
KWIK TRIP INC			404000			
KWIK TRIP INC 23000247 05/2017	1	Inv	101660 MACH & EQUIP GAS TRUCK #1 04/17	05/20/2017	06/01/2017	12.66
23000247 05/2017	2	Inv	FIRE DEPT ADMIN MEETING MEALS	05/20/2017	06/01/2017	50.40
Total 23000247 05/20	017					63.06
Total KWIK TRIP INC	;					63.06
MAINTENANCE ENGINEER			404040			
MAINTENANCE ENGINEER A20304298		Inv	101840 FIRE STATION BLDG MAINT BULBS	05/11/2017	06/01/2017	560.69
Total MAINTENANCE	ENG	SINEEF	RING LTD			560.69
MARIS ASSOCIATES						
MARIS ASSOCIATES 1149	1	Inv	7590 LIBRARY BOOKS ADULT CO\$	05/22/2017	06/01/2017	338.58
Total MARIS ASSOC	IATES	6				338.58
NORTON, LINDA						
NORTON, LINDA BOR 2017	1	Inv	8940 ASSESSMENT BOARD OF REVIEW MTG/TR/	05/26/2017	06/01/2017	25.00
DUR 2017	1	lnv	ASSESSIMENT BOARD OF REVIEW WITG/TRA	00/20/2017	00/01/2017	25.00

Vendo Invoice No	or Name	Seq	Туре	Vendor No Description	Inv Date	Due Date	Total Cost
Total NORTO	ON, LIND	А					25.00
PAUL CONWAY SI PAUL CONWAY SI 0404		1	Inv	102250 FIRE MACH & EQUIP PROTECT UNIFORM BO	05/18/2017	06/01/2017	1,110.00
Total PAUL (CONWAY	/ SHIE	ELDS				1,110.00
PETTY CASH PETTY CASH LIB PETTY PETTY-GEN S PETTY-GEN S	5/26/17 5/26/17	1 1 2 3	Inv Inv Inv Inv	9430 LIBRARY CO\$ PETTY CASH POSTAGE PETTY CASH-CLERKS OFFICE POSTAGE PETTY CASH-TID#2 POSTAGE PETTY CASH-PD ADMIN POSTAGE	05/30/2017 05/26/2017 05/26/2017 05/26/2017	06/01/2017 06/01/2017 06/01/2017 06/01/2017	34.98 10.31 1.57 8.50
Total PETTY	-GEN 5/2	26/17					20.38
Total PETTY	CASH						55.36
RADLOFF, KAY RADLOFF, KAY BOI Total RADLO	R 2017 DFF, KAY		lnv	9970 ASSESSMENT BOARD OF REVIEW MTG/TR/	05/26/2017	06/01/2017	25.00 25.00
	908761		Inv	102480 FIRE ADMIN COPIER CHARGE 06/01-06/30/2	05/12/2017	06/01/2017	118.25
Total RICOH ROBERT CROSBY ROBERT CROSBY BO	,		Inv	2648 ASSESSMENT BOARD OF REVIEW MTG/TR#	05/26/2017	06/01/2017	25.00
Total ROBER	RT CROS	BY					25.00
	173172	1	Inv	10825 CLERK COMPUTER SUPP & MAINT PRINTEF	05/22/2017	06/01/2017	164.00
Total SHADO							164.00
SIGNS BY TOMOR			Inv Inv	10884 CAP PROJ TID#1 SIGNAGE CAP PROJ TID#1 SIGNAGE	05/17/2017 05/22/2017	06/01/2017 06/01/2017	93.00 31.00
Total SIGNS	ву том	ORRO	WC				124.00
SOLVIT INC SOLVIT INC	44733 44733		Inv Inv	11000 LIBRARY CO\$ OFFICE SUPPLIES/HAND SOA LIBRARY CO\$ OFFICE SUPPLIES/SHIPPING	05/18/2017 05/18/2017	06/01/2017 06/01/2017	198.00 31.50

Vendor Name Invoice No	Seq	Туре	Vendor No Description	Inv Date	Due Date	Total Cost
T						
Total 44733						229.50
Total SOLVIT INC						229.50
U.S. CELLULAR J.S. CELLULAR 2110961961 05/17	1	Inv	12060 FIRE DEPT WIRELESS INTERNET 05/2017	05/10/2017	06/01/2017	69.01
Total U.S. CELLULAF	₹					69.01
UW-GREEN BAY OUTREA JW-GREEN BAY OUTREA 05-2017	СН	Inv	12420 CLERK MEETING/MUNI CLERKS INST	05/30/2017	06/01/2017	472.00
Total UW-GREEN BA	Y OU	TREA	CH			472.00
WE ENERGIES WE ENERGIES 0885-454-713 05/17 2003-963-506 05/17	1	Inv Inv	13360 DPW G&S HEAT BLDG #3 05/2017 PARKS TRAILHEAD HEAT 05/2017	05/22/2017 05/22/2017	06/01/2017 06/01/2017	23.03 56.28
2426-293-176 05/17 4243-620-817 05/17 4489-524-070 05/17 4489-524-070 05/17	1 1 1 2	Inv Inv Inv Inv	LIBRARY HEAT 05/2017 DPW G&S HEAT 05/2017 MUNI BLDG HEAT 05/2017 40% POLICE ADMIN HEAT 05/2017 60%	05/22/2017 05/22/2017 05/22/2017 05/22/2017	06/01/2017 06/01/2017 06/01/2017 06/01/2017	49.38 50.63 28.28 42.42
Total 4489-524-070 0	5/17					70.70
WE ENERGIES 4813-993-345 05/17 WE ENERGIES	1	Inv	103090 FIRE DEPT ADMIN HEAT 05/17 13360	05/22/2017	06/01/2017	102.06
8289-402-471 05/17 9236-188-363		Inv Inv	PARKS FIREMEN'S PARK HEAT 05/2017 MAUNESHA BUSINESS CENETER HEAT 05/2	05/22/2017 05/22/2017	06/01/2017 06/01/2017	83.87 21.78
Total WE ENERGIES						457.73
WOLESKE CONSTRUCTION WOLESKE CONSTRUCTION PAY #4 PORTER	N CO	•	14134 CAPITAL PROJECT STREETS PORTER PAY:	05/19/2017	06/01/2017	265,000.78
Total WOLESKE CON				00, 10,201,	00/01/2011	265,000.78
WOLF PAVING & EXCAVA			11 00, 1110			203,000.70
WOLF PAVING & EXCAVA WOLF PAVING & EXCAVA 58579	TING		14140 STREET MAINT BLACKTOP	05/16/2017	06/01/2017	351.75
Total WOLF PAVING	& EX	CAVA	TING CO			351.75
ZASTROW, DAVID ZASTROW, DAVID BOR2017	1	Inv	14310 ASSESSMENT BOARD OF REVIEW MTG/TRA	05/26/2017	06/01/2017	25.00

Invoice Register - Board Report Input Date(s): 06/01/2017 - 06/14/2017

Page: 6 Jun 12, 2017 08:52pm

Vendor Name Invoice No Seq Type Description Inv Date Due Date Total Cost

Total 6/1/2017 299,871.23

Vendor Name Invoice No	Sea	Туре	Vendor No Description	Inv Date	Due Date	Total Cost
			Bescription	IIIV Date		10101 0031
6/7/2017 CHARTER COMMUNICATI	ONS					
CHARTER COMMUNICATI			2050			
9417 06/2017	1	lnv	PARKS FIREMENS PARK COMM INTERNET	05/21/2017	06/07/2017	64.98
Total CHARTER COM	MUN	ICATIO	ONS			64.98
CITY OF WATERTOWN						
CITY OF WATERTOWN			13195		00/07/00/7	404.00
2017/2018 REST LICEN	1	lnv	PARKS FIREMENS PARK RESTAURANT LICE	05/31/2017	06/07/2017	191.00
Total CITY OF WATE	RTO	ΛN				191.00
D&L PLUMBING & WATER						
D&L PLUMBING & WATER 1235		ATMEN Inv	N 2682 PARKS FIREMENS MAINT TOILETS	05/23/2017	06/07/2017	936.34
1200	•	1111	TANKS THEMEING WART TOTAL TO	00/20/2011	00/07/2011	
Total D&L PLUMBING	3 & W	ATER	TREATMENT			936.34
DEB WHOLESALE						
DEB WHOLESALE		,	2860	05/40/0047	00/07/0047	000.0
813456	1	Inv	PARKS FIREMENS ALCOHOL CUPS	05/18/2017	06/07/2017	263.97
Total DEB WHOLES	ALE					263.97
HARTWIG, SCOTT						
HARTWIG, SCOTT			5180	05/04/0047	00/07/0047	500.00
JULY 4TH 2017	1	Inv	PARKS FIREMENS PARK 4TH OF JULY EVEN	05/31/2017	06/07/2017	500.00
Total HARTWIG, SC	OTT					500.00
MINNESOTA LIFE INS. CO) .					
MINNESOTA LIFE INS. CC			8270			
JULY 2017 JULY 2017		Inv Inv	LIFE INS 07/2017 CITY LIFE INS 07/2017 PARK	06/05/2017 06/05/2017	06/07/2017 06/07/2017	773.39 11.44
JULY 2017		Inv	LIFE INS 07/2017 FARK	06/05/2017	06/07/2017	33.63
JULY 2017	4		LIFE INS 07/2017 UTILITY	06/05/2017	06/07/2017	321.58
Total JULY 2017						1,140.04
Total MINNESOTA L	IFE IN	IS. CO				1,140.04
OLD PARR'S INC. OLD PARR'S INC.			9050			
OLDPARR05-31-17	1	Inv	PARKS FIREMENS CAROUSEL HORSE MAIN	05/23/2017	06/07/2017	821.60
Total OLD PARR'S II	VC.					821.60
OTT 00111/7:7777 5:07:						
OTT SCHWEITZER DIST I			10692			
491193		Inv	PARKS FIREMEN'S PARK ALCOHOL	05/18/2017	06/07/2017	156.50
Total OTT SCHWEIT	ZERI	DIST II	NC			156.50
WI PROFESSIONAL POLI	CE ^4	IA S				
WI PROFESSIONAL POLI			13640			

\sim 1	-	$^{\prime}$		۱ ۸	1 1	7-	_	 \sim
	ΙIΥ		_	١/١	$^{\prime}$	TE	ĸ	 н.

Invoice Register - Board Report Input Date(s): 06/01/2017 - 06/14/2017

Page: 8 Jun 12, 2017 08:52pm

Vendor Name Invoice No	Seq	Туре	Vendor No	Description		Inv Date	Due Date	Total Cost
WPPA5-31-17	1	Inv	POLICE PATRO	L UNION DUES 05	2017	05/31/2017	06/07/2017	250.80
Total WI PROFESSIO	DNAL	POLIC	E ASSN					250.80
WISCONSIN DISTRIBUTOR WISCONSIN DISTRIBUTOR 89005387	RS	Inv	13955	NS PARK ALCOHO	ıl	05/19/2017	06/07/2017	1 260 00
09000307	i	IIIV	PARKS FIREIVIE	INS PARK ALCOHO	,r_	05/19/2017	06/07/2017	1,260.00
Total WISCONSIN DI	STRII	BUTO	RS					1,260.00
WISCONSIN SCTF WISCONSIN SCTF WK#12 2017	1	Inv	14080 CHILD SUPPOF	RT WK #12 BURGO	6	06/07/2017	06/07/2017	23.08
Total WISCONSIN S	CTF							23.08
Total 6/7/2017								5,608.31
Grand Total:								305,479.54
Vendor Number Hash: Vendor Number Hash - Spli Total Number of Invoices: Total Number of Transactio			1157579 1371045 63 85					
Terms Description	on		Invoice Amt	Net Inv Amt				
Open Terms			305,479.54	305,479.54				
			305,479.54	305,479.54				

Invoice Register - Board Report Input Date(s): 06/15/2017 - 06/15/2017 Page: 1 Jun 12, 2017 08:54pm

Vendor Name Invoice No	Seq	Туре	Vendor No Description	Inv Date	Due Date	Total Cost
6/15/2017 3 RIVERS BILLING, INC						
3 RIVERS BILLING, INC 4106	1	Inv	100100 FIRE DEPT EMS BILLING FEE 05/2017	06/05/2017	06/15/2017	959.28
Total 3 RIVERS BILLI	NG, I	NC				959.28
5 ALARM			400400			
5 ALARM 167362-1	1	lnv	100120 FIRE & EMS PROTECT UNIFORM WIPES	05/25/2017	06/15/2017	68.53
Total 5 ALARM						68.53
ADVANCED DISPOSAL ADVANCED DISPOSAL			190			
A10000631347 A10000631347		lnv Inv	REFUSE COLLECT GARBAGE 05/2017 REFUSE COLLECT RECYCLE 05/2017	05/31/2017 05/31/2017	06/15/2017 06/15/2017	10,216.44 3,982.68
Total A10000631347						14,199.12
Total ADVANCED DIS	SPOS	AL				14,199.12
ALERE TOXICOLOGY LAE	BORA	TORY				
ALERE TOXICOLOGY LAB L115516		ORY Inv	290 UTLITY DRUG & ALOCHOL TEST/LINS	05/31/2017	06/15/2017	62.75
L115516 L115516	2	lnv Inv	DPW G&S DRUG & ALCOHOL TESTING CATV/WLOO DRUG & ALCOHOL TESTING V	05/31/2017 05/31/2017	06/15/2017 06/15/2017	114.50 51.75
Total L115516				00/01/2011	00/10/2017	229.00
Total ALERE TOXICO)LOG	Y LAB	ORATORY			229.00
ALSCO						
ALSCO IMIL 1209679	1	lnv	100250 FIRE DEPT ADMIN SUPPLIES TOWELS	06/02/2017	06/15/2017	68.92
Total ALSCO						68.92
AXLEY BRYNELSON, LLP						
AXLEY BRYNELSON, LLP 697127	1	lnv	780 ATTORNEY FEES FEES 05/2017 GENERAL	05/26/2017	06/15/2017	16.50
Total AXLEY BRYNE	LSON	, LLP				16.50
BADGER STATE INDUSTR						
BADGER STATE INDUSTR 927-170053		Inv	902 CLERK XEROX SUPPLIES LETTERHEAD	05/30/2017	06/15/2017	95.84
Total BADGER STAT	E IND	USTR	IES			95.84
BADGERLAND COMPUTE						
BADGERLAND COMPUTER 10052		NETW Inv	(900 CLERK COMPUTER MAINT SWITCH	06/01/2017	06/15/2017	89.99
10052		Inv	CLERK COMPUTER LABOR SWITCH	06/01/2017	06/15/2017	85.00

Invoice Register - Board Report Input Date(s): 06/15/2017 - 06/15/2017

Page: 2 Jun 12, 2017 08:54pm

	Vendor Name Invoice No	Seq	Туре	Vendor No Description	Inv Date	Due Date	Total Cost
	Total 10052						174.99
	Total BADGERLAND	СОМІ	PUTEF	RS & NETWORK			174.99
BP				100520			
BP	50535556	1	Inv	FIRE MACH & EQUIP GAS 05/2017	06/02/2017	06/15/2017	527.03
	Total BP						527.03
BP BP				1380			
DF	50594436 50594436 50594436		Inv Inv Inv	POLICE PATROL GAS 05/2017 TREE & BRUSH CHIPPER GAS 05/2017 DPW MACH & EQUIP GAS 05/2017	05/31/2017 05/31/2017 05/31/2017	06/15/2017 06/15/2017 06/15/2017	683.72 87.85 1,075.90
	Total 50594436						1,847.47
	Total BP						1,847.47
	ITENFELDT, NICHOLA ITENFELDT, NICHOLA BREIT 06-05-17		lnv	1432 POLICE PATROL UNIFORM ALLOW BREITEN	06/05/2017	06/15/2017	20.98
	Total BREITENFELD	T, NIC	HOLA	S			20.98
	TER POINT LARGE P						
CEN	TER POINT LARGE PI 14821273	RINT 1	lnv	2002 LIBRARY BOOKS ADULT CO\$	06/08/2017	06/15/2017	26.57
	Total CENTER POIN	T LAR	GE PF	RINT			26.57
	.IBRI SYSTEMS NORT IBRI SYSTEMS NORT						
COL	12384 12384	1	Inv Inv	LIBRARY SUPPLIES PRINT CO\$ LIBRARY SUPPLIES PRINT CO\$ S&H	06/01/2017 06/01/2017	08/15/2017 08/15/2017	105.00 20.59
	Total 12384						125.59
	Total COLIBRI SYST	EMS I	NORT	H AMERICA,			125.59
	D CLEANING SERVIC D CLEANING SERVIC D&D6-12-17 D&D6-12-17 D&D6-12-17 D&D6-12-17	E LLC 1 2 3	Inv Inv	2670 LIBRARY CLEAN CONTRACT 5/30-6/8/17 LIBRARY BATHROOM FLOOR CLEANING 6/4 POLICE ADMIN CLEANING 5/30-6/8/17 MUNI BLDG CLEAN CONTRACT 5/30-6/8/17	06/12/2017 06/12/2017 06/12/2017 06/12/2017	06/15/2017 06/15/2017 06/15/2017 06/15/2017	560.77 197.50 218.75 218.75
	Total D&D6-12-17						1,195.77
	MBC066 THF042		Inv Inv	MANUESHA BUSINESS CLEANING 5-3-17 TRAILHEAD CLEANING CONTRACT 05-06-17	06/05/2017 06/05/2017	06/15/2017 06/15/2017	74.40 45.00

Invoice Register - Board Report Input Date(s): 06/15/2017 - 06/15/2017

Page: 3 Jun 12, 2017 08:54pm

Vendor Name Invoice No	Seq	Туре	Vendor No Description	Inv Date	Due Date	Total Cost
Total D & D CLEANIN	G SE	RVICE	ELLC			1,315.17
D.B.A. WAYNE THE WIZAR D.B.A. WAYNE THE WIZAR 07/04/2017 CONTRACT	D	Inv	13312 PARKS FIREMENS JULY 4TH WAYNE THE W	05/31/2017	06/15/2017	300.00
Total D.B.A. WAYNE	THE \	NIZAF	RD			300.00
DECHANT, MICHAEL DECHANT, MICHAEL DECHANT06-17	1	Inv	2875 PARKS FIREMENS PAVILLION DEPOSIT RET	06/01/2017	06/15/2017	50.00
Total DECHANT, MICI	HAEL					50.00
GFC LEASING GFC LEASING 100373413	1	Inv	4580 LIBRARY CO\$ COPIER LEASE 07/2017	06/05/2017	06/15/2017	657.43
Total GFC LEASING						657.43
GREG'S CO'2 GREG'S CO'2 9	1	lnv	4822 PARKS FP ALCOHOL CO2	06/01/2017	06/15/2017	30.00
Total GREG'S CO'2						30.00
HOMETOWN NEWS GROU HOMETOWN NEWS GROU 51963 52114 Total HOMETOWN NE	P 1 1	Inv Inv	5590 PUBLICATIONS/GENERAL LIBRARY CHILDRENS PROG CO\$/SUMMER (05/31/2017 05/31/2017	06/15/2017 06/15/2017	632.06 104.00
	_	GNOC	r -			736.06
HUSTISFORD FIRE DEPT HUSTISFORD FIRE DEPT HUSTIS6-12-17	1	Inv	101411 FIRE & EMS TRAINING LADDERS - WEBER	06/12/2017	06/15/2017	125.00
Total HUSTISFORD F	IRE D	DEPT				125.00
INSIGHT FS INSIGHT FS 1568388 36871		Inv Inv	5802 PARKS MACH & EQUIP GAS WEED CONTROL ROUNDUP	06/05/2017 05/15/2017	06/15/2017 06/15/2017	244.71 149.06
Total INSIGHT FS						393.77
JEFFERSON FIRE & SAFE JEFFERSON FIRE & SAFE 237572 WTLFD040317TFT	ΓΥ, IN 1 2	IC. Inv Inv	101510 FIRE MACH & EQUIP PROTECT UNIFORM HOTER MACH & EQUIP TRK #8 MAINT SEALS (05/24/2017 04/03/2017	06/15/2017 04/20/2017	421.56 192.34
Total JEFFERSON FIF			IY, INC.			229.22
JIM'S TAP CLEANING SER JIM'S TAP CLEANING SER\			6242			

Vendor Name Invoice No	Seq	Туре	Vendor No Description	Inv Date	Due Date	Total Cost
23	1	Inv	PARKS FP ALCOHOL TAP CLEANING	06/01/2017	06/15/2017	45.00
Total JIM'S TAP CLE	ANINC	3 SER	VICE			45.00
KWIK TRIP						
KWIK TRIP 23000247 05/2017 23000247 05/2017		Inv Inv	6860 OAK HILL CEMETERY GAS 05/2017 POLICE PATROL GAS 05/2017	06/07/2017 06/07/2017	06/15/2017 06/15/2017	125.80 26.97
Total 23000247 05/20	017					152.77
Total KWIK TRIP						152.77
MADISON COLLEGE MADISON COLLEGE 173424	1	Inv	101785 FIRE & EMS TRAINING EXAM GLASS	05/24/2017	06/15/2017	150.00
Total MADISON COL	LEGE					150.00
NAPA OF WATERLOO						
NAPA OF WATERLOO 299927 300367 400009329	1	Inv Inv Inv	8500 MAC & EQUIP REPAIR TRK#4 OIL-FILTER DPW MACH & SUPPLIES TIRE FOAM DPW MACH & EQUIP SUPPLIES TRAILER BA	05/31/2017 06/08/2017 06/06/2017	06/15/2017 06/15/2017 06/15/2017	27.87 10.98 8.98
Total NAPA OF WAT	ERLO	00				47.83
NEITZEL AUTO & HARDW NEITZEL AUTO & HARDW 96750 05/2017 96750 05/2017 96750 05/2017			102150 FIRE STATION MAINT DRIVER/WALL PLATE FIRE MACH & EQUIP SUPPLIES MALLET FIRE MACH & EQUIP TRAINING TOOLS FIRE DEPT ADMIN CLEANING SUPPLIES CLI	05/31/2017 05/31/2017 05/31/2017 05/31/2017	06/15/2017 06/15/2017 06/15/2017 06/15/2017	25.54 7.99 41.97 50.44
Total 96750 05/2017						125.94
Total NEITZEL AUTC	8 HA	ARDW	ARE			125.94
NEITZEL AUTO PARTS & NEITZEL AUTO PARTS & 96738 05/2017 96738 05/2017 96738 05/2017 96738 05/2017 96738 05/2017 96738 05/2017 96738 05/2017 96738 05/2017 96738 05/2017 96738 05/2017 96738 05/2017 96738 05/2017 96738 05/2017 96738 05/2017 96738 05/2017	HARD 1 2 3 4 5 6 7 8 9 10 11	WARE Inv		05/31/2017 05/31/2017 05/31/2017 05/31/2017 05/31/2017 05/31/2017 05/31/2017 05/31/2017 05/31/2017 05/31/2017 05/31/2017 05/31/2017	06/15/2017 06/15/2017 06/15/2017 06/15/2017 06/15/2017 06/15/2017 06/15/2017 06/15/2017 06/15/2017 06/15/2017 06/15/2017	29.99 49.98 18.99 14.99 9.99 28.99 81.59 802.24 49.85 29.99 17.49 12.53
Total 96738 05/2017						1,121.56

Invoice Register - Board Report Input Date(s): 06/15/2017 - 06/15/2017

Page: 5 Jun 12, 2017 08:54pm

Vendor Name Invoice No	Seq	Туре	Vendor No Description	Inv Date	Due Date	Total Cost
Total NEITZEL AUTO	PAR	 TS & F	HARDWARE			1,121.56
NEUBERGER, GRIGGS, S\						
NEUBERGER, GRIGGS, S\ 136		`& Inv	8700 POLICE ADMIN COURT FEES 05/2017	06/02/2017	06/15/2017	1,100.17
Total NEUBERGER, (GRIG	3S, S\	WEET &			1,100.17
OVERDRIVE INC						
OVERDRIVE INC CD-0006976	1	Inv	9197 LIBRARY C/O CONTENT PURCHASES	05/24/2017	06/15/2017	165.00
Total OVERDRIVE IN	С					165.00
PEACHEY, DON						
PEACHEY, DON PEACHEY 7-1-17	1	Inv	3282 PARKS FIREMENS PARK 4TH OF JULY	06/15/2017	06/15/2017	750.00
Total PEACHEY, DOI	4					750.00
PETTY CASH			0.400			
PETTY CASH PD PETTY 6-7-17	1	lnv	9430 POLICE ADMIN MISCELLANEOUS POSTAGE	06/07/2017	06/15/2017	27.72
Total PETTY CASH						27.72
PIGGLY WIGGLY						
PIGGLY WIGGLY 280 05/17 FIRE	1	Inv	102340 FIRE DEPT ADMIN MEETINGS GROCERY	06/01/2017	06/15/2017	307.23
PIGGLY WIGGLY 640 05/2017		lnv	9480 CELEB & ENTER BAIRD RETIREMENT	05/31/2017	06/15/2017	185.00
640 05/2017	2	inv	PARKS FIREMEN'S CONCESSION SUPPLIES	05/31/2017	06/15/2017	42.36
Total 640 05/2017						227.36
PIG 06-01-17 PIG 06-01-17		lnv Inv	LIBRARY YA PROGRAMS CLARK\$ JUICE LIBRARY YA PROGRAMS CLARK\$ JUICE	06/01/2017 06/01/2017	06/15/2017 06/15/2017	23.94 21.43
PIG 06-01-17 PIG 06-01-17		Inv	LIBRARY ADULT PROG CO\$ MISC/GIFT CAR	06/01/2017	06/15/2017	34.49
Total PIG 06-01-17	4	lnv	LIBRARY ADULT PROG CO\$ MISC/GIFT CAR	06/01/2017	06/15/2017	28.49
	V					108.35
Total PIGGLY WIGGI	_ ĭ					642.94
RICOH USA, INC RICOH USA, INC			102480			
5048638889		Inv	FIRE ADMIN COPIER CHARGE 05/2017	05/23/2017	06/15/2017	17.91
Total RICOH USA, IN	C					17.91
SAFEBUILT LLC SAFEBUILT LLC 0032996-IN	1	Inv	10356 CONTRACTED BLDG SERVICES 05/2017	05/31/2017	06/15/2017	799.12

Invoice Register - Board Report Input Date(s): 06/15/2017 - 06/15/2017 Page: 6 Jun 12, 2017 08:54pm

	Vendor Name Invoice No		Туре	Vendor No Description	Inv Date	Due Date	Total Cost
	Total SAFEBUILT LL	С					799.12
STRU	JCK & IRWIN PAVINO JCK & IRWIN PAVINO Y REQUEST 1-FINAL	, INC	lnv	11360 CAPITAL PROJ STREET CONST/MICO SURF.	05/24/2017	06/15/2017	69,804.00
	Total STRUCK & IRV	VIN PA	AVING	, INC			69,804.00
	CELLULAR CELLULAR 0194532542 Total U.S. CELLULA		Inv	12060 POLICE ADMIN WIRELESS INTERNET 05/201	05/28/2017	06/15/2017	66.00
	ZON WIRELESS ZON WIRELESS 9786599586 Total VERIZON WIR	1	Inv S	102964 FIRE DEPT ADMIN TELEPHONE	05/28/2017	06/15/2017	14.14
VISA VISA			Inv Inv	102990 FIRE & EMS EMS TRAINING REGISTRY FIRE & EMS EMS TRAINING-LOOMIS	05/31/2017 05/31/2017	06/15/2017 06/15/2017	80.00 230.00
	Total 0555 05/2017						310.00
	Total VISA 0555						310.00
VISA VISA			Inv Inv	103000 FIRE & EMS MEAL ALLOW INDIANAPOLIS FIRE DEPT ADMIN PARKING FEES	05/31/2017 05/31/2017	06/15/2017 06/15/2017	37.70 12.00
	Total 4935 05/2017						49.70
	Total VISA 4935						49.70
	8214 8214 8214 5/2017	1	Inv	12608 POLICE ADMIN OFFICE SUPPLY BOND BOO	05/31/2017	06/15/2017	27.84
	Total VISA 8214						27.84
	8867 8867 05/2017 8867 05/2017 8867 05/2017 8867 05/2017 8867 05/2017 8867 05/2017	2 3 4 5	Inv Inv Inv Inv Inv	12609 CATV WLOO OUTLAY RETURN CAMERA CATV WLOO VIDEO TAPE PROGRAM/ FEES CATV WLOO OUTLAY CAMERA MOUNT CATV WLOO SUPPLIES/POSTAGE CATV WLOO EQUIP REPAIRS SHIPPING CATV WLOO SUBSCRIPTION FEES	05/31/2017 05/31/2017 05/31/2017 05/31/2017 05/31/2017 05/31/2017	06/15/2017 06/15/2017 06/15/2017 06/15/2017 06/15/2017 06/15/2017	1,189.91 45.00 767.07 18.85 75.00 404.00

Vendor Name Invoice No	Seq	Туре	Vendor No Description	Inv Date	Due Date	Total Cost
Total 8867 05/2017						120.01
Total VISA 8867						120.01
VISA 8206 VISA 8206 8206 05/2017 8206 05/2017	2	Inv Inv	12602 LIBRARY CARRYOVER/INFLATABLES LIBRARY VIDEO/ADULT YA CO\$	05/31/2017 05/31/2017	06/15/2017 06/15/2017	906.30 83.30
8206 05/2017 8206 05/2017 8206 05/2017 8206 05/2017	3 4 5 6	Inv Inv Inv Inv	LIBRARY CO\$ MISC/MALLARD TICKETS LIBRARY CO\$ ADULT PROG/GNOME DPW WEED CONTROL/HERBICIDE LIBRARY PLANTING POT/DONATION MONE)	05/31/2017 05/31/2017 05/31/2017 05/31/2017	06/15/2017 06/15/2017 06/15/2017 06/15/2017	186.00 24.72 65.98 39.98
Total 8206 05/2017						1,306.28
Total VISA 8206						1,306.28
VOSS SIGNS, LLC VOSS SIGNS, LLC S-199121	1	Inv	12650 POLICE ADMIN GEN SUPPLIES SIGNS	05/31/2017	06/15/2017	170.00
Total VOSS SIGNS, L	.LC					170.00
WATERLOO SCHOOL DIS' WATERLOO SCHOOL DIS'			13090			
MAY 2017	1	lnv	MOBILE HOME SCHOOL TAX 05/2017	05/31/2017	06/15/2017	845.61
Total WATERLOO SC	CHOO	L DIST	RICT #6118			845.61
WATERLOO UTILITIES WATERLOO UTILITIES 40360 05/17 40360 05/17		Inv Inv	103070 FIRE DEPT ADMIN ELECTRIC FIRE DEPT ADMIN WATER & SEWER	06/08/2017 06/08/2017	06/15/2017 06/15/2017	526.67 170.81
Total 40360 05/17						697.48
40361 05/17 WATERLOO UTILITIES	1	Inv	FIRE DEPT ADMIN ELECTRIC STORAGE BLI 13120	06/08/2017	06/15/2017	21.26
801875 801875		inv Inv	MISC GEN GOVT GARBAGE 05/2017 PARKS FIREMEN'S FACILITY MAINT LIFT ST.	06/09/2017 06/09/2017	06/15/2017 06/15/2017	321.75 370.84
Total 801875						692.59
MAY-2017 MAY-2017 MAY-2017 MAY-2017 MAY-2017 MAY-2017 MAY-2017 MAY-2017 MAY-2017 MAY-2017	2	Inv Inv Inv Inv Inv Inv Inv Inv	MUNI BLDG ELECTRIC 40% POLICE ADMIN ELECTRIC 60% MUNI BLDG WATER & SEWER 40% POLICE ADMIN WATER & SEWER 60% MAUNESHA BUSINESS CENTER ELECTRIC MAUNESHA BUSINESS CENTER WATER & S GARAGE & SHED ELECTRIC GARAGE & SHED WATER & SEWER GARAGE & SHED ELECTRIC BLDG #3 GARAGE & SHED WATER & SEWER BLDG # STREET LIGHTS	06/08/2017 06/08/2017 06/08/2017 06/08/2017 06/08/2017 06/08/2017 06/08/2017 06/08/2017 06/08/2017 06/08/2017	06/15/2017 06/15/2017 06/15/2017 06/15/2017 06/15/2017 06/15/2017 06/15/2017 06/15/2017 06/15/2017 06/15/2017	215.58 323.36 55.47 83.21 225.86 49.43 212.77 116.59 72.25 30.35 5,222.32

Vendor Name Invoice No	Seq	Туре	Vendor No Description	Inv Date	Due Date	Total Cost
MAY-2017 MAY-2017 MAY-2017		Inv Inv Inv	FLASHERS LIBRARY ELECTRIC LIBRARY WATER & SEWER	06/08/2017 06/08/2017 06/08/2017	06/15/2017 06/15/2017 06/15/2017	10.94 628.97 148.72
Total MAY-2017						7,406.12
PARKS MAY 2017 PARKS MAY 2017 PARKS MAY 2017 PARKS MAY 2017 PARKS MAY 2017 PARKS MAY 2017 PARKS MAY 2017	2 3 4 5 6	Inv Inv Inv Inv Inv	FIREMEN'S PARK ELECTRIC FIREMEN'S PARK ELECTRIC LIFT STATION FIREMEN'S PARK WATER & SEWER VET'S PARK ELECTRIC VET'S PARK WATER & SEWER TRAILHEAD ELECTRIC TRAILHEAD WATER & SEWER	06/08/2017 06/08/2017 06/08/2017 06/08/2017 06/08/2017 06/08/2017	06/15/2017 06/15/2017 06/15/2017 06/15/2017 06/15/2017 06/15/2017	1,160.53 19.00 404.11 10.30 28.64 70.88 80.06
Total PARKS MAY 20°	17					1,773.52
Total WATERLOO UT	ILITIE	ES				10,590.97
WEGNER, TOM WEGNER, TOM 2017-07-04	1	Inv	13411 PARKS FIREMEN'S ENTERTAINMENT 7/4/17	05/31/2017	06/15/2017	1,400.00
Total WEGNER, TOM						1,400.00
WOLESKE CONSTRUCTION WOLESKE CONSTRUCTION PAY #5 PORTER	N CO		14134 CAPITAL PROJECT STREETS PORTER PAY:	05/31/2017	06/15/2017	14,370.00
Total WOLESKE CON	STR	JCTIO	N CO, INC			14,370.00
WOLF PAVING & EXCAVAT WOLF PAVING & EXCAVAT 58714 58714	ING 1		14140 STREET MAINT BLACKTOP CITY STREET MAINT BLACKTOP UTILITY	05/31/2017 05/31/2017	06/15/2017 06/15/2017	151.40 291.28
Total 58714	o =\/	0.43.74	FILLO GO			442.68
Total WOLF PAVING	& EX	JAVA	TING CO			442.68
WSFA WSFA 2017-2018	1	Inv	103001 FIRE DEPT ADMIN PROF DUE RENEWALS	05/31/2017	06/15/2017	750.00
Total WSFA						750.00
Total 6/15/2017						127,609.66
Grand Total:						127,609.66
Vendor Number Hash: Vendor Number Hash - Split: Total Number of Invoices: Total Number of Transaction			2074023 3259910 63 127			
Terms Description	n		Invoice Amt Net Inv Amt			

Invoice Register - Board Report Input Date(s): 06/15/2017 - 06/15/2017 Page: 9 Jun 12, 2017 08:54pm

Vendor Name Invoice No	Туре	Vendor No	Description	Inv Date	Due Date	Total Cost
Open Terms		127,609.66	127,609.66			
		127,609.66	127,609.66			

CITY OF WATERLOO TREASURER'S REPORT 2ND QUARTER 2017 (Page 1 of 2)

_		April, 2017		May, 2017	Ju	ıne, 2017
XXX-11100						
Muni Checking Account #102-584						
Balance Brought Forward	\$	75,518.07	\$	30,030.09		
Deposit Register (Report Attached)		442,297.40		565,641.41		
Accounts Payable Checks (Report Attached)		(316,717.87)		(396, 529.39)		
Payroll Direct Deposits (Report Attached)		(68, 328.52)		(70, 872.56)		
EFT-Fed W/H & Soc Sec		(24,758.67)		(25,734.28)		
EFT-State W/H		(4,216.38)		(4,346.86)		
EFT-Deferred Comp		(2,006.00)		(2,006.00)		
EFT-FSA		(724.66)		(724.66)		
EFT-Income Continuation Ins		-		-		
EFT-Health Insurance		(45,679.08)		(45,679.08)		
EFT-Retirement		(24,647.39)		(18,962.14)		
Bank Service Charge		(39.78)		(50.76)		
B2B Custom Maintenance		(29.95)		(29.95)		
Payroll Direct Deposit Bank Fee		(37.08)		(30.00)		
State TID Annual Fee.		(600.00)		-		
Sales Tax 2017		· .				
Employee Benefit FSA Medical Excess		-		-		
Balance on Hand		30,030.09	\$	30,705.82	\$	-
Super Now Checking Account Bank Reconciliation #102-584:						
Cash Reported by Bank	\$	50,976.23	\$	334,849.31		
Deposits Outstanding		-		2,680.97		
Checks Outstanding		(20,946.14)		(306, 824.46)		
Balance on Hand	\$	30,030.09	\$	30,705.82	\$	
100-11101						
Muni Savings Account #3015295:						
Balance Brought Forward	\$	2,397,118.63	\$	2,248,230.32		
Deposits		· · ·				
Deposits Outstanding.		_				
Withdrawals.		(150,000.00)		(465,000.00)		
Withdrawals Outstanding		(150,000.00)		(400,000.00)		
				1.050.50		
Monthly Interest Earned		1,111.69		1,253.79		
Service Charge				1 504 404 11	0	
Balance on Hand	\$	2,248,230.32	\$	1,784,484.11	\$	-
100-11104						
Muni SWIB Savings Account #8595-Avestar Credit Union:						
Balance Brought Forward	\$	380,994.46	\$	381,041.43		
Deposits	·					
Withdrawals		-				
Monthly Interest Earned		46.97		48,54		
Service Charge		40.07		10,01		
Balance on Hand		381,041.43	\$	381,089.97		
	Ψ	301,011.13	Ψ	001,000.01	<u> </u>	
100-11300, 200-11510, 220-11201, 812-11602						
Muni Temporary Investments (Certificates of Deposit) (Report Attached)						
Balance Brought Forward.	Q.	1,100,000.00	Q	1,100,000.00		
Deposits		1,100,000.00	Ψ	1,100,000.00		
Withdrawals		_		_		
Monthly Interest Earned		-		-		
Balance on Hand		1,100,000.00	\$	1,100,000.00	\$	_
=	Ψ	-,,	Ψ	_,,		
Debt Service Fund for 1988 Utility SWIB Savings Account #3015323:						
Balance Brought Forward.	\$	298,227.95	\$	229,423.87		
Deposits	*	53,420.00	Ψ	53,420.00		
Withdrawals		(122,362.34))	,		
Monthly Interest Earned		138.26		149.54		
Balance on Hand		229,423.87	\$		\$	-
Durance on management of the control	Ψ		Ψ			

CITY OF WATERLOO TREASURER'S REPORT 2ND QUARTER 2017 (Page 2 of 2)

		April, 2017	N	Лау, 2017	June, 201	7
CDBG Grant \$ 720 W Madison Street - Checking Account #1013937:						
Balance Brought Forward	\$	-	\$	-	\$	-
Deposits		-		-		-
Outstanding Deposits		-				-
Withdrawals Monthly Interest Earned		-		-		•
Balance on Hand			\$		\$	-
	Ψ		Ψ		Ψ	
201-11500						
Storm Water System Impact Fee SWIB Savings Account #3019509:						
Balance Brought Forward		50.88	\$	50.90		
Deposits		-		-		
Outstanding Deposit		•		-		
Withdrawals				-		
Monthly Interest Earned		0.02		0.03		
Refund Service Charge		50.90		50.93	\$	
Datance on Hand	<u> </u>	50.90	<u> </u>	50.95	ð	
202-11600						
Public Works Impact Fee SWIB Savings Account #3019495:						
Balance Brought Forward	. \$	51.82	\$	51.84		
Deposits	. `	-	,	-		
Outstanding Deposit	ı.	•		-		
Withdrawals		-		-		
Monthly Interest Earned		0.02		0.03		
Refund Service Charge		•		-		
Balance on Hand	\$	51.84	\$	51.87	\$	
000 11800						
203-11700 Public Park & Rec Impact Fee SWIB Savings Account #3019488:						
Balance Brought Forward	æ	51.35	Ф	51.37		
Deposits		91.39	φ	91,37		
Outstanding Deposit		-				
Withdrawals		-		-		
Monthly Interest Earned		0.02		0.03		
Refund Service Charge		-		-		
Balance on Hand		51.37	\$	51.40	\$	-
204-11800						
Sanitary Sewer Sys Impact Fee SWIB Savings Account #3019502:			_			
Balance Brought Forward	,	52.90	\$	52.92		
Deposits		•		-		
Outstanding Deposit		-		-		
Withdrawals Monthly Interest Earned				0.00		
Refund Service Charge.		0.02		0.03		
		59.09	<u>e</u>	59.05	ę.	
Balance on Hand		52.92	\$	52.95	\$	_
205-11900		52.92	\$	52.95	\$	
205-11900		52.92	\$	52.95	\$	-
		52.92 52.63		52.95 52.65	\$	-
205-11900 Water Impact Fee SWIB Savings Account #3019516:	. <u>\$</u>				\$	
205-11900 Water Impact Fee SWIB Savings Account #3019516: Balance Brought Forward	. \$				\$	-
205-11900 Water Impact Fee SWIB Savings Account #3019516: Balance Brought Forward	. \$				\$	-
205-11900 Water Impact Fee SWIB Savings Account #3019516: Balance Brought Forward	. \$		\$		\$	

City of Waterloo 2017 Investment Allocation As of 5/31/2017

Bank Name	CD#	Initital Date	Maturity	Int Rate	CD Amount	SWIB SAVINGS ACCT 100-11300	CATV/WLOO 200-11510	FUND 220 WFD TRUCK & EQUIP 220-11201	LIBRARY MEMORIAL DONATION 812-11602	
ank of Sun Prairie	#54323540	6/9/2016	6/9/2017	0.900%	350,000.00	250,727.27	50,909.08	35,000.00	13,363.65	
pring Bank, Brookfield	#80001633	2/5/2017	2/5/2018	1.160%	250,000.00	179,090.91	36,363.64	25,000.00	9,545.45	
Charter Bank, Eau Claire	#31002	4/6/2017	4/6/2018	1.070%	250,000.00	179,090.91	36,363.64	25,000.00	9,545.45	
harter Bank, Eau Claire	#31082	4/28/2017	4/28/2018	1.070%	250,000.00	179,090.91	36,363.64	25,000.00	9,545.45	
•				_						
			Totals		1,100,000.00	788,000.00	160,000.00	110,000.00	42,000.00	1

Accounting Summary:	Amount	Percentage	
100-11300	788,000.00	71.6364%	GENERAL SAVINGS INVESTMENT
200-11510	160,000.00	14.5455%	CATV/WLOO
220-11201	110,000.00	10.0000%	WFD TRUCK & EQUIP ACCT
812-11602	42,000.00	3.8182%	LIBRARY SPECIAL REVENUE FUND
Total	1,100,000.00	100.0000%	

Journals - Receipts Journal for Treasurers Report CASH RECEIPTS DEPOSIT - CHECKING CR JOURNAL

Page: 1 Jun 05, 2017 08:29am

Period: 05/31/2017 (5/17)

Report Criteria:

Transaction.Ref No () = {>} 1000 Transaction.Journal Code = cr

Date	Ref No	Payee or Description	GL Account No	Debit Amount	Credit Amount
/8/2017					
05/08/2017	33069	LOEDER OIL/10-RENEWAL OPERATORS LICENSES	100-44-4412-000		300.00 -
05/08/2017	33070	J MARA/RENT UPPER PAVILION 8-19-2017	225-46-4622-000		850.00 -
05/08/2017	33071	B KREGER/RENEWAL OPERATORS LICENSE	100-44-4415-000		30.00 -
05/08/2017	33072	S LEISTICO/RENEWAL OPERATORS LICENSE	100-44-4412-000		30.00
05/08/2017	33073	SAFEBUILT/BULDING PERMITS 4/17	100-44-4430-000		220.00
		SAFEBUILT/ELECTRIC PERMITS 04/17	100-44-4431-000		50,00 -
		SAFEBUILT/PLUMBING PERMITS 04/17	100-44-4432-000		50.00
					320.00*
05/08/2017	33074	FRIENDS OF KJML/TEMP WINE LIC 5/12/17	100-44-4411-000		10.00
05/08/2017	33075	B GRUNEWALD/RENEWAL OPERATORS LICENSE	100-44-4412-000		30.00
05/08/2017	33076	J MIESCHER/CAROUSEL DONATI ON	225-48-4854-000		10.00
05/08/2017	33077	FIDELITY/PROPERTY ASESSMENT	100-46-4611-000		25.00
05/08/2017	33078	JIMS CHEESE/CLASS A LIQUOR LIC	100-44-4411-000		500.00
		JIMS CHEESE/CLASS A BEER LICENSE	100-44-4411-000		500.00
		JIMS CHEESE/PUBLICATION FEE	100-44-4440-000		10.00
					1,010.00*
05/08/2017	33079	JEFFERSON COUNTY/COURT COST-FINES 4/17	100-45-4510-000		1,343.83
05/08/2017	33080	GREENINGHAME/MOBILE HOME TAXES 4/2017	100-41-4114-000		1,871.35
05/08/2017	33081	WILPARK/MOBILE HOME TAXES 04/2017	100-41-4114-000		370.80
05/08/2017	33082	WILPARK/ANNUAL MOBILE HOME LIC 2017	100-44-4415-000		34.00
05/08/2017	33083	GREENINGHAME/ANNUAL MOBILE PARK LIC 2017	100-44-4415-000		140.00
05/08/2017	33084	C PINEDA/FIREMENS PARK RENTAL	225-46-4622-000		250.00
		C PINEDA/FIREMENS PARK RENTAL SODA	225-46-4630-000		250.00
		C PINEDA/FIREMENS PARK RENTAL ALCOHOL	225-46-4632-000		250.00
		C PINEDA/FIREMENS PARK RENTAL BARTENDERS	225-46-4638-000		192.00
					942.00*
05/08/2017	33085	CLERK/TREAS OFFICE/DOG PARK LICENSES	225-44-4421-000		50.00
		CLERK/TREAS OFFICE/DOG LICENSES CO SHARE	100-24300		73.75
		CLERK/TREAS OFFICE/DOG LIC CITY SHARE	100-44-4421-000		205.25
		CLERK/TREAS OFFICE/DOG LIC LATE FEES	100-44-4421-000		230.00
					559.00*
			5/8/2017: Totals:	.00	7,875.98
5/11/2017					
05/11/2017	33086	G MONTES/UPPER PAVILION RENTAL	225-46-4622-000		250.00
		G MONTES/UPPER PAVILION RENTAL ALCOHOL	225-46-4632-000		100.00
					350,00*
05/11/2017		J HEMMINGER/UPPER PAVILION RENTAL	225-46-4622-000		500.00
05/11/2017		VOID	001-11100	.00	
05/11/2017		VOID	001-11100	.00	
05/11/2017		VOID	001-11100	.00	
05/11/2017		G HABERKORN/PARK RENTAL BOOSTER 4/29/17	225-46-4622-000		848.00
05/11/2017		G HABERKORN/PARK RENTAL CINCO 05/07/17	225-46-4622-000		1,290.00
05/11/2017	33003	L ACOSTA/BINGO HALL RENT 05/20/17	225-46-4622-000		200.00

Journals - Receipts Journal for Treasurers Report CASH RECEIPTS DEPOSIT - CHECKING CR JOURNAL

Page: 2 Jun 05, 2017 08:29am

Period: 05/31/2017 (5/17)

Date	Ref No	Payee or Description	GL Account No	Debit Amount	Credit Amount	
05/11/2017	33094	KRAUSE-LANGER VFW/2 RENEWAL OP LIC	100-44-4412-000		60.00 -	
05/11/2017	33095	TRANSFER FROM SAVINGS	100-11101		80,000.00 -	
			5/11/2017: Totals:	.00	83,248.00 -	
:/18/2017						
710,2011						
05/18/2017	33096	L BAIRD/MOBILE PHONE 04/2017	100-13200		22.30 -	
		L BAIRD/MOBILE PHONE 04/2017 SALES TAX	100-46-4611-000		1.23 -	
05/40/0047	22007	JEFFERSON COUNTY/MEALS 04/2017	949 49 4974 000		23.53* -	
05/18/2017	33097	WATERLOO UTILITIES/HEALTH INSUR 05/2017	812-43-4374-000		696.54 -	
05/18/2017	33090	WATERLOO UTILITIES/LIFE INSUR 05/2017	100-21530		12,219.80 -	
		WATERLOO UTILITIES/LIFE INSUR 09/2017 WATERLOO UTILITIES/DEF COMP WK #10 5/17	100-21533 100-21570		312.52 - 400.00 -	
		WATERLOO UTILITIES/DEF COMP WK #10 5/17 WATERLOO UTILITIES/DEF COMP WK #11 5/17	100-21570		400.00 -	
		WATERLOO UTILITIES/FSA WK #10 5/17	100-21570		50.00 -	
		WATERLOO UTILITIES/FSA WK #11 5/17	100-21534		50.00 -	
		VATEREOU OTIERTEON ON VAR #11 0/17	100-21304		13,432.32* -	
05/18/2017	33099	R WEDEL/2014 DEL PERS PROP TAX	100-12320		21.10 -	
05/18/2017		M PORTER/RENEWAL OPERATORS LICENSE	100-44-4412-000		30.00 -	
05/18/2017		FIDELITY/PROPERTY ASSESS CHECK	100-46-4611-000		25.00 -	
05/18/2017		CHARTER BANK/CD INTEREST 4/28/16-4/28/17	100-48-4810-000		1,921.39 -	
00/10/2017	00102	CHARTER BANK/CD INTEREST 4/28/16-4/28/17	200-48-4810-000		390.13 -	
		CHARTER BANK/CD INTEREST 4/28/16-4/28/17	220-48-4810-000		268.22 -	
		CHARTER BANK/CD INTEREST 4/28/16-4/28/17	812-48-4810-000		102.41 -	
			012 10 1010 000		2,682.15* -	
05/18/2017	33103	L FREY/RENEWAL OPERATORS LICENSE	100-44-4412-000		30.00 -	
05/18/2017		S LOYA/REGIONAL TRAILHEAD RENTAL 5/28/17	225-46-4620-000		150.00 -	
05/18/2017		K THOMPSON/RENEWAL OPERATORS LICENSE	100-44-4412-000		30.00 -	
05/18/2017		FITZPATRICK/PROPERTY ASSESSMENT LETTER	100-46-4611-000		25.00 -	
05/18/2017	33107	N SCHOEMANN/RENEWAL OPERATORS LICENSE	100-44-4412-000		30.00 -	
05/18/2017	33108	G HABERKORN/MADISON ROCKETS ALCOHOL	225-46-4632-000		174.00 -	
00/10/2011		G HABERKORN/MADISON ROCKETS CONCESSIONS	225-46-4630-000		8.00 -	
		Ochozobiono			182.00* -	
05/18/2017	33109	G HABERKORN/UPPER PAVILION ALCOHOL	225-46-4632-000		939.00 -	
05/18/2017		CLERK/TREAS OFFICE/DOG PARK LICENSES	225-44-4421-000		20.00 -	
		CLERK/TREAS OFFICE/DOG LIC CO SHARE	100-24300		103.75 -	
		CLERK/TREAS OFFICE/DOG LIC CITY SHARE	100-44-4421-000		199.25 -	
		CLERK/TREAS OFFICE/DOG LIC LATE FEES	100-44-4421-000		190.00 -	
					513.00* -	
05/18/2017	33111	TRANSFER FROM SAVINGS TO CHECKING	100-11101		70,000.00 -	
			5/18/2017: Totals:	.00	88,809.64 -	
			5/18/2017: Totals:	.00	88,809.64 -	
5/24/2017						
05/24/2017		P FIDELITY/SPECIAL ASSESSMENT CHECK	100-46-4611-000		25.00 -	
05/24/2017		WATERLOO UTILITIES/2016 WORKERS COMP AUD	100-51-5193-511		35.00 -	
05/24/2017		L TORRES/UPPER PAVILION RENTAL 11/4/17	225-46-4622-000		200.00 -	
05/24/2017	00445	P HANSEN/RENEWAL OPERATOR LICENSE	100-44-4412-000		30.00 -	

Journals - Receipts Journal for Treasurers Report CASH RECEIPTS DEPOSIT - CHECKING CR JOURNAL

Page: 3 Jun 05, 2017 08:29am

Period: 05/31/2017 (5/17)

Date	Ref No	Payee or Description	GL Account No	Debit Amount	Credit Amount
05/24/2017	33116	C CHRISTIAN/MUNY PARKING PERMIT	100-44-4439-000		75.00
		C CHRISTIAN/MUNY PARKING PERMITSALES TAX	100-46-4611-000		4,13
					79.13*
05/24/2017	33117	R THOMPSON/MOBILE PHONE 05/2017	100-13200		43.95
		R THOMPSON/MOBILE PHONE 05/2017 SALE TAX	100-46-4611-000		2.42
					46.37*
05/24/2017	33118	JACOB MEMORIAL/DONATION TO DEFIB FUND	100-48-4851-000		315.00
		JACOB MEMORIAL/DONATION TO DEFIB FUND	100-32600	315.00	
		JACOB MEMORIAL/DONATION TO DEFIB FUND	100-32610		315.00
					315.00*
05/24/2017	33119	B LANNOY/RENEWAL OPERATORS LICENSE	100-44-4412-000		30.00
05/24/2017		M SCHWARTZ/RENEWAL OPERATORS LICENSE	100-44-4412-000		30.00
05/24/2017	33121	TRANSFER FROM SAVINGS TO CHECKING	100-11101		65,000.00
05/24/2017	33122		100-21520		5,238.58
05/24/2017		TOWN OF PORTLAND/2017 FIRE PAY 2 OF 3	220-41-4112-000		29,003.00
03/24/2017	00120	TOWN OF TORTEMBEZOTT FIRE FAT 2 OF 5	220-41-4112-000		29,003.00
			5/24/2017: Totals:	315.00	100,347.08
5/30/2017					
05/30/2017	33124	WISCONSIN TITLE GROUP/PROP ASSESS LETTER	100-46-4611-000		25.00
05/30/2017		A HABERMAN/RENEWAL OPERATORS LICENSE	100-44-4412-000		30.00
05/30/2017		J KESSENICH/RENEWAL OPERATORS LICENSE	100-44-4412-000		60.00
05/30/2017	33127	M HABERMAN/RENEW OPERATORS LICENSE	100-44-4412-000		30.00
05/30/2017		A GAMON/RENT UPPER PAVILLION 6-3-2017	225-46-4622-000		350.00
05/30/2017	33129	M HOLYHUETER/RENEWAL OPERATORS LICENSE	100-44-4412-000		30.00
		D WEBER/WRT RENTAL 7-8-22017			
05/30/2017			225-46-4620-000		100.00
05/30/2017	33131	G HABERKORN/SUMMER CONCERT 5-25-17	225-46-4632-000		500.00
		G HABERKORN/SUMMER CONCERT 5-25-17	225-46-4630-000		30.00
25/22/22/3	00400	O HADEDIO DANGLOME TALENT DA OEDALLES OF AT			530.00*
05/30/2017	33132	G HABERKORN/HOME TALENT BASEBALL 5-25-17	225-46-4632-000		169.00
		G HABERKORN/HOME TALENT BASEBALL 5-25-17	225-46-4630-000		12.00
	=2 -				181.00*
05/30/2017		G HABERKORN/CONCERT DONATIONS 5-26-17	225-48-4852-000		56.00
05/30/2017	33134		225-46-4622-000		250,00
		B MILLER/UPPER PAVILLION RENTAL ALCOHOL	225-46-4632-000		400.00
		B MILLER/UPPER PAVILLION RENT CONCESSION	225-46-4630-000		250.00
		B MILLER/UPPER PAVILLION RENT BARTENDERS	225-46-4638-000		120.00
		B MILLER/UPPER PAVILLION RENT CAROUSEL	225-46-4674-000		120.00
					1,140.00*
05/30/2017	33135	C SCHONHOFF/FP VOLLEY BALL COURT DONATE	225-48-4852-000		5,000.00
05/30/2017	33136	A WHITE/UPPER PAVILLION RENT 6-24-17	225-46-4622-000		337.50
05/30/2017	33137	WATERLOO ATHLETIC BOOSTER/ALCOHOL	225-46-4632-000		32.00
05/30/2017	33138	ESTATE OF R DECHANT/RENTAL	225-46-4622-000		150.00
		ESTATE OF R DECHANT/RENTAL DEPOSIT	225-46-4622-000		50.00
					200.00*
05/30/2017	33139	JIMS CHEESE/BINGO HALL RENT 6-22-17	225-46-4622-000		100.00
05/30/2017		WATERLOO JR SR HS/PAVILLION RENTAL	225-46-4622-000		500.00
05/30/2017		K PAAPE/KITCHEN LOWER PAVILLION RENT	225-46-4622-000		25.00
			5/30/2017: Totals:	.00	8,726.50

Journals - Receipts Journal for Treasurers Report CASH RECEIPTS DEPOSIT - CHECKING CR JOURNAL

Page: 4 Jun 05, 2017 08:29am

Period: 05/31/2017 (5/17)

Date	Ref No	Payee or Description	GL Account No	Debit Amount	Credit Amount	
5/31/2017						
05/31/2017	33142	WE ENERGIES/STEET OPEING PERMIT	100-44-4439-000		30.00 -	
05/31/2017	33143	SUSSEK MACHINE/3 TEMP SIGN PERMITS	100-44-4438-000		193.00 -	
05/31/2017	33144	K MOUNTFORD/COPIES 05-17	812-46-4671-000		73.50 -	
		K MOUNTFORD/PHONE-FAX 05-17	812-45-4519-000		50.50 -	
		K MOUNTFORD/FINES 05-17	812-45-4519-000		188.26 -	
		K MOUNTFORD/ADULT CRAFTS 05-17	812-45-4519-000		55.00 -	
		K MOUNTFORD/MEETING ROOMS 05-17	812-46-4674-000		80.00 -	
		K MOUNTFORD/LIBRARY MATERIALS 05-17	812-45-4519-000		45.94 -	
					493.20* -	
05/31/2017	33145	K MOUNTFORD/DONATIONS SENIOR EXER 05-17	812-48-4815-000		100.00 -	
		K MOUNTFORD/DONATIONS MISC 05-17	812-48-4815-000		2.65 -	
		K MOUNTFORD/DONATIONS BOOK SALE 05-17	812-48-4815-000		41.39 -	
		K MOUNTFORD/DONATIONS 05-17	812-48-4815-000		70.00 -	
					214.04* -	
05/31/2017	33146	C HUBRED/RENEWAL OPERATORS LICENSE	100-44-4412-000		30.00 -	
05/31/2017	33147	TRANSFER FROM SAVINGS	100-11101		250,000,00 -	
05/31/2017	33148	SAFEBUILT/05-17 PERMITS BUILDING	100-44-4430-000		670.00 -	
		SAFEBUILT/05-17 PERMITS ELECTRICAL	100-44-4431-000		195.93 -	
		SAFEBUILT/05-17 PERMITS PLUMBING	100-44-4432-000		200.00 -	
		SAFEBUILT/05-17 PERMITS HVAC	100-44-4433-000		265.93 -	
					1,331.86* -	
05/31/2017	33157	NGS INC/EMS RUN REV/MED PART B 05/2017	220-46-4622-000		6,670.03 -	
05/31/2017	33158	3 RIVERS BILLING/EMS RUN REV-05/2017	220-46-4622-000		7,033.93 -	
05/31/2017	33159	CHARTER/FRAN FEE 1ST QTR 2017 WATERLOO	200-44-4450-000		10,224.45 -	
		CHARTER/FRAN FEE 1ST QTR 2017 PORTLAND	200-44-4450-000		724.76 -	
		F&M BANK/INTEREST-CHECKING 05/2017	100-48-4810-000		3.94 -	
					10,953.15* -	
			5/31/2017: Totals:	.00	276,949.21 -	
Documents: 83 Transactions: 131		Totals:	315.00	565,956.41 -		
			*** Journal is out of balance: \$ 565,641.41 - ***			

Report Criteria:

Transaction.Ref No () = {>} 1000 Transaction.Journal Code = cr

Per	Date	Check No	Vendor No	Payee	Amount
5/5/201	7				
05/17	05/05/2017	47046	1020	BAYCOM INC	356.00
05/17	05/05/2017	47047	2852	DEAN CLINIC	424.00
05/17	05/05/2017	47048	3815	ENVIRONMENTAL SAFETY INC	598.50
05/17	05/05/2017	47049		FORTNEY, ALEXANDER K.	700.00
05/17	05/05/2017	47050	5954		31.03
05/17	05/05/2017	47051	6240		50.00
05/17	05/05/2017	47052	6270		166.67
05/17	05/05/2017	47053	6840		24,222.25
05/17	05/05/2017	47054	6950		600.00
05/17	05/05/2017	47055		MICRO MARKETING LLC	45.00
05/17	05/05/2017	47056		NAPA OF WATERLOO	49.88
05/17	05/05/2017	47057		ORIENTAL TRADING COMPANY	211.82
05/17	05/05/2017	47058		RESPONDER SERVICES	165.50
05/17	05/05/2017	47059		WE ENERGIES	853.96
05/17	05/05/2017	47060	13640		250.80
05/17	05/05/2017	47061		YERGES, GARY	189.55
05/17	05/05/2017	47062	100120	5 ALARM	181.76
05/17 05/17	05/05/2017	47063		ARROW INTERNATIONAL, INC	310.05
05/17	05/05/2017	47063	100322	BADGER WELDING SUPPLIES, INC	48.45
05/17	05/05/2017	47065	100560		213.14
05/17 05/17	05/05/2017	47065	101020		
					1,430.00
05/17	05/05/2017	47067	101030		2,930.53
05/17	05/05/2017	47068	101033		650.00
05/17	05/05/2017	47069	101100	FIRE SAFETY U.S.A., INC.	363.50
05/17	05/05/2017	47070	101230		599.20
05/17	05/05/2017	47071	101365		717.40
05/17	05/05/2017	47072	101530		11.50
05/17	05/05/2017	47073	101785		320.00
05/17	05/05/2017	47074	102168	NIR ROOF CARE, INC	200.00
05/17	05/05/2017	47075	102440		88.14
05/17	05/05/2017	47076	102480		29.88
05/17	05/05/2017	47077	102670		30.00
05/17	05/05/2017	47078	103090		219.08
05/17	05/05/2017	47079	103150	WISCONSIN EMS ASSOCIATION	660.00
T	otal 5/5/2017				37,917.59
5/11/20 05/17	05/11/2017	47080	2050	CHARTER COMMUNICATIONS	64.98
05/17	05/11/2017	47080	2670		1,260.28
05/17	05/11/2017	47081	5954		
				JACOB, PAULA L.	41.45
05/17 05/17	05/11/2017 05/11/2017	47083 47084	6860	KWIK TRIP MINNESOTA LIFE INS. CO.	798.87
			8270		1,077.00
05/17	05/11/2017	47085	8390	MOUNTFORD, KELLI ANN	58.63
05/17	05/11/2017	47086	10356		67.50
05/17	05/11/2017	47087	10770		60.99
05/17	05/11/2017	47088	12060		66.00
05/17	05/11/2017	47089	12602		324.31
05/17	05/11/2017	47090	12608		224.25
05/17	05/11/2017	47091	14080	WISCONSIN SCTF	23.08
05/17	05/11/2017	47092	100520		887.60
05/17	05/11/2017	47093	100570	'	16.20
05/17	05/11/2017	47094	102964		14.10
05/17	05/11/2017	47095	103000	VISA 4935	975.64

Per	Date	Check No	Vendor No	Payee	Amount
05/17	05/11/2017	47096	500090	SCHMIDT, MARLYS	120.08
Т	otal 5/11/2017				6,080.96
5/18/20	17				
05/17	05/18/2017	47097		ADVANCED DISPOSAL	14,169.67
05/17	05/18/2017	47098		ADVANTAGE SAFETY PLUS	288.90
05/17	05/18/2017	47099		ALASKAN ICE COMPANY, INC	75.00
05/17	05/18/2017	47100	290	ALERE TOXICOLOGY LABORATORY	62.75
05/17 05/17	05/18/2017	47101 47102		AMAZON.COM	680.92
05/17	05/18/2017 05/18/2017	47102	525 633	ANDERSON, AARON WILLIAMS ASSOCIATED APPRAISAL	600.00
05/17	05/18/2017	47103		AXLEY BRYNELSON, LLP	21.27
05/17	05/18/2017	47104	850		2,094.91
05/17	05/18/2017	47106	900		40.00 63.75
05/17	05/18/2017	47107	950		6,106.00
05/17	05/18/2017	47108	1077		146.40
05/17	05/18/2017	47109	1380		760.79
05/17	05/18/2017	47110		COMPLETE OFFICE OF WISCONSIN	248.95
05/17	05/18/2017	47111	3450	DUNNEISEN EXCAVATING, LLC	318.15
05/17	05/18/2017	47112	3510		50.00
05/17	05/18/2017	47113	3785		37.50
05/17	05/18/2017	47114	4500		3,298.13
05/17	05/18/2017	47115	4510	GENERAL COMMUNICATIONS, INC.	592.99
05/17	05/18/2017	47116		GFC LEASING	657.43
05/17	05/18/2017	47117		GRAINGER	138.10
05/17	05/18/2017	47118 47110	5320	HELLENBRAND'S HARDWARE	122.12
05/17 05/17	05/18/2017 05/18/2017	47119 47120	5802	HOMETOWN NEWS GROUP	238.50
05/17	05/18/2017	47121	6040		220.48
05/17	05/18/2017	47121	6242		380.99 45.00
05/17	05/18/2017	47123		JOHN DEERE FINANCIAL	539.94
05/17	05/18/2017	47124	6330	JONAS OFFICE PRODUCTS, LTD	261.54
05/17	05/18/2017	47125	6390	K & B AUTO SERVICE	32.50
05/17	05/18/2017	47126	7760		410.00
05/17	05/18/2017	47127	8500	NAPA OF WATERLOO	93.38
05/17	05/18/2017	47128		Information Only Check	.00 V
05/17	05/18/2017	47129	8650		499.69
05/17	05/18/2017	47130		NEUBERGER, GRIGGS, SWEET &	586.22
05/17	05/18/2017	47131	9391		112.00
05/17	05/18/2017	47132		PIGGLY WIGGLY	441.24
05/17	05/18/2017	47133		QUILL CORP	184.97
05/17 05/17	05/18/2017	47134 47135	10356		192.00
05/17	05/18/2017 05/18/2017	47135 47136	10525		102.86
05/17	05/18/2017	47137		OTT SCHWEITZER DIST INC SIGNS BY TOMORROW	617.75
05/17	05/18/2017	47138		HOLY FAMILY CATHOLIC SCHOOL	480.50 650.00
05/17	05/18/2017	47139		THOM, TRACY	55.40
05/17	05/18/2017	47140	11760		171.80
05/17	05/18/2017	47141	12060		130.20
05/17	05/18/2017	47142	12860		17.25
05/17	05/18/2017	47143	13090		845.61
05/17	05/18/2017	47144		Information Only Check	.00 V
05/17	05/18/2017	47145		Information Only Check	.00 V
_05/17	05/18/2017	47146	13120	WATERLOO UTILITIES	9,172.83

Date Date Check No	Check Issue Date(s): 05/01/2017 - 05/31/2017						
D5/17 D5/18/2017 47148 13955 WISCONSIN DISTRIBUTORS 292 05 D5/17 D5/18/2017 47149 14170 WOLFF, GLENN 10.00 D5/17 D5/18/2017 47150 100100 3 RIVERS BILLING, INC 55.3 69 D5/17 D5/18/2017 47151 100250 ALSOO D5/17 D5/18/2017 47152 10250 NEITZEL AUTO & HARDWARE 303.86 D5/17 D5/18/2017 47154 102630 SERVICE INSURANCE AGENCY 1,601.00 D5/17 D5/18/2017 47155 102785 THOMAS EMS 71.00 D5/17 D5/18/2017 47155 102785 THOMAS EMS 77.100 D5/17 D5/18/2017 47155 102785 THOMAS EMS 77.100 D5/17 D5/18/2017 47157 900 BADGERLAND COMPUTERS & NETWORK 473.75 D5/17 D5/25/2017 47159 14080 WISCONSIN SCTF 30.82 Total 5/25/2017 47159 14080 WISCONSIN SCTF 30.82 T5/25/2017 47160 63.3 ASSOCIATED APPRAISAL 21.27 D5/17 D5/31/2017 47161 670 AT & T 30.195 D5/17 D5/31/2017 47163 670 AT & T 30.195 D5/17 D5/31/2017 47164 670 AT & T 30.195 D5/17 D5/31/2017 47164 2002 CENTER POINT LARGE PRINT 75.51 D5/17 D5/31/2017 47165 2448 ROBERT CROSBY 25.00 D5/17 D5/31/2017 47166 2670 D & D CLEANING SERVICE LLC 610.44 D5/17 D5/31/2017 47160 63.3 ASSOCIATED APPRAISAL 21.27 D5/17 D5/31/2017 47164 2002 CENTER POINT LARGE PRINT 75.51 D5/17 D5/31/2017 47165 2548 ROBERT CROSBY 25.00 D5/17 D5/31/2017 47168 2670 D & D CLEANING SERVICE LLC 610.44 D5/17 D5/31/2017 47168 2670 D & D CLEANING SERVICE LLC 610.44 D5/17 D5/31/2017 47168 2670 D & D CLEANING SERVICE LLC 610.44 D5/17 D5/31/2017 47168 2670 D & D CLEANING SERVICE LLC 610.44 D5/17 D5/31/2017 47168 2670 D & D CLEANING SERVICE LLC 610.44 D5/17 D5/31/2017 47168 2670 D & D CLEANING SERVICE LLC 610.44 D5/17 D5/31/2017 47168 2670 D & D CLEANING SERVICE LLC 610.44 D5/17 D5/31/2017 47168 2670 D & D CLEANING SERVICE LLC 610.44 D5/17 D5/31/2017 47169 2670 D & D CLEANING SERV	Per	Date	Check No	Vendor No	Payee	Amount	
D5/17 D5/18/2017 47148 13955 WISCONSIN DISTRIBUTORS 292 05 D5/17 D5/18/2017 47149 14170 WOLFF, GLENN 10.00 D5/17 D5/18/2017 47150 100100 3 RIVERS BILLING, INC 55.3 69 D5/17 D5/18/2017 47151 100250 ALSOO D5/17 D5/18/2017 47152 10250 NEITZEL AUTO & HARDWARE 303.86 D5/17 D5/18/2017 47154 102630 SERVICE INSURANCE AGENCY 1,601.00 D5/17 D5/18/2017 47155 102785 THOMAS EMS 71.00 D5/17 D5/18/2017 47155 102785 THOMAS EMS 77.100 D5/17 D5/18/2017 47155 102785 THOMAS EMS 77.100 D5/17 D5/18/2017 47157 900 BADGERLAND COMPUTERS & NETWORK 473.75 D5/17 D5/25/2017 47159 14080 WISCONSIN SCTF 30.82 Total 5/25/2017 47159 14080 WISCONSIN SCTF 30.82 T5/25/2017 47160 63.3 ASSOCIATED APPRAISAL 21.27 D5/17 D5/31/2017 47161 670 AT & T 30.195 D5/17 D5/31/2017 47163 670 AT & T 30.195 D5/17 D5/31/2017 47164 670 AT & T 30.195 D5/17 D5/31/2017 47164 2002 CENTER POINT LARGE PRINT 75.51 D5/17 D5/31/2017 47165 2448 ROBERT CROSBY 25.00 D5/17 D5/31/2017 47166 2670 D & D CLEANING SERVICE LLC 610.44 D5/17 D5/31/2017 47160 63.3 ASSOCIATED APPRAISAL 21.27 D5/17 D5/31/2017 47164 2002 CENTER POINT LARGE PRINT 75.51 D5/17 D5/31/2017 47165 2548 ROBERT CROSBY 25.00 D5/17 D5/31/2017 47168 2670 D & D CLEANING SERVICE LLC 610.44 D5/17 D5/31/2017 47168 2670 D & D CLEANING SERVICE LLC 610.44 D5/17 D5/31/2017 47168 2670 D & D CLEANING SERVICE LLC 610.44 D5/17 D5/31/2017 47168 2670 D & D CLEANING SERVICE LLC 610.44 D5/17 D5/31/2017 47168 2670 D & D CLEANING SERVICE LLC 610.44 D5/17 D5/31/2017 47168 2670 D & D CLEANING SERVICE LLC 610.44 D5/17 D5/31/2017 47168 2670 D & D CLEANING SERVICE LLC 610.44 D5/17 D5/31/2017 47168 2670 D & D CLEANING SERVICE LLC 610.44 D5/17 D5/31/2017 47169 2670 D & D CLEANING SERV	05/17	05/18/2017	47147	13290	WAUKESHA LIME AND STONE	38.25	
D6517 D65/18/2017 47149							
05/17 05/18/2017 47150 100100 3 RIVERS BILLING, INC 553.59							
105/17 05/18/2017 47152 102150 NEITZEL AUTO & HARDWARE 303.86 105/17 05/18/2017 47154 102830 SERVICE INSURANCE AGENCY 1,501.00 105/17 05/18/2017 47155 102305 SERVICE INSURANCE AGENCY 1,501.00 105/17 05/18/2017 47155 103070 WATERLOO UTILITIES 763.91							
105/17 05/18/2017 47153 102340 PIGGLY WIGGLY 1,501 0 1,001 0							
DS/17 DS/18/2017	05/17	05/18/2017	47153	102340			
Total 5/18/2017	05/17	05/18/2017	47154		SERVICE INSURANCE AGENCY	1,501.00	
Total 5/18/2017	05/17	05/18/2017	47155	102785	THOMAS EMS		
1,40,88	05/17	05/18/2017	47156	103070	WATERLOO UTILITIES	763.91	
05/17 05/25/2017 47158 2670 D & D.CLEANING SERVICE LLC 1,140.88 05/17 05/25/2017 47158 2670 D & D.CLEANING SERVICE LLC 1,140.88 30.82 1,645.45 1,6	T	otal 5/18/2017				51,014.16	
05/17 05/25/2017 47158 2670 D.&. D.C.LEANING SERVICE LLC 1,140.88 30.82 Total 5/25/2017 47159 14080 WISCONSIN SCTF 30.82 S/31/2017 47161 670 AT & T 301.95 05/17 05/31/2017 47161 670 AT & T 301.95 05/17 05/31/2017 47161 670 AT & T 301.95 05/17 05/31/2017 47162 780 AALEY BRYNELSON, LLP 2,336.75 05/17 05/31/2017 47163 1592 COMPLETE OFFICE OF WISCONSIN 1,125.16 05/17 05/31/2017 47164 2002 CENTER POINT LARGE PRINT 75.51 05/17 05/31/2017 47165 2648 ROBERT CROSBY 25.00 05/17 05/31/2017 47166 2670 D.&. D.C.LEANING SERVICE LLC 610.44 05/17 05/31/2017 47168 2670 D.&. D.C.LEANING SERVICE LLC 610.44 05/17 05/31/2017 47168 3674 EMERGENCY COMMUNICATION SYTEMS 990.67 05/31/2017 47169 4340 FRONTIER 660.51 660.51 67/31/2017 47170 4510 GENERAL COMMUNICATIONS, INC. 62.50 05/17 05/31/2017 47171 5355 HERMANSON SNOW & ICE CONTROL 1,550.00 05/17 05/31/2017 47172 5660 HOTMAR, THOMAS 90.00 05/17 05/31/2017 47176 8465 KAWULA, MICHAEL J 85.60 05/17 05/31/2017 47176 8940 NORTON, LINDA 25.00 05/17 05/31/2017 47180 10884 SIGNS BY TOMORROW 124.00 05/17 05/31/2017 47180 10884 SIGNS BY TOMORROW 124.00 05/17 05/31/2017 47181 11000 SOLVITING 229.50 05/17 05/31/2017 47185 14140 WOLESKE CONSTRUCTION CO, INC 265.00 05/17 05/31/2017 47185 14140 WOLESKE CONSTRUCTION CO, INC 265.00 05/17 05/31/2017 47185 14140 WOLESKE CONSTRUCTION CO, INC 265.00 05/17 05/31/2017							
Total 5/25/2017							
Total 5/25/2017							
	05/17	05/25/2017	47159	14080	WISCONSIN SCTF	30.82	
06/17 05/31/2017 47160 633 ASSOCIATED APPRAISAL 21.27 05/17 05/31/2017 47161 670 AT & T 301.95 05/17 05/31/2017 47162 780 AXLEY BRYNELSON, LLP 2,336.75 05/17 05/31/2017 47163 1592 COMPLETE OFFICE OF WISCONSIN 1,125.16 05/17 05/31/2017 47165 2648 ROBERT CROSBY 25.00 05/17 05/31/2017 47166 2670 D & D CLEANING SERVICE LLC 610.44 05/17 05/31/2017 47168 3674 EMERGENCY COMMUNICATION SYTEMS 990.67 05/17 05/31/2017 47168 3674 EMERGENCY COMMUNICATIONS, INC. 62.50 05/17 05/31/2017 47169 4340 FRONTIER 786.51 05/17 05/31/2017 47171 4510 GENERAL COMMUNICATIONS, INC. 62.50 05/17 05/31/2017 47171 5355 HERMANSON SNOW & ICE CONTROL 1,550.00 05/17 05/31/2017 47172 <td>Т</td> <td>otal 5/25/2017</td> <td></td> <td></td> <td></td> <td>1,645.45</td>	Т	otal 5/25/2017				1,645.45	
05/17 05/31/2017 47161 670 AT & T 301.95 05/17 05/31/2017 47162 780 AXLEY BRYNELSON, LLP 2,336.75 05/17 05/31/2017 47163 1592 COMPLETE OFFICE OF WISCONSIN 1,125.16 05/17 05/31/2017 47164 2002 CENTER POINT LARGE PRINT 75.51 05/17 05/31/2017 47166 2648 ROBERT CROSBY 25.00 05/17 05/31/2017 47167 2950 DeMCO, INC. 145.09 05/17 05/31/2017 47167 2950 DEMCO, INC. 145.09 05/17 05/31/2017 47168 3674 EMERGENCY COMMUNICATION SYTEMS 990.67 05/17 05/31/2017 47169 4340 FRONTIER 786.51 05/17 05/31/2017 47171 4510 GENERAL COMMUNICATIONS, INC. 62.50 05/17 05/31/2017 47171 5355 HERMANSON SNOW & ICE CONTROL 1,550.00 05/17 05/31/2017 47173 6465							
05/17 05/31/2017 47162 780 AXLEY BRYNELSON, LLP 2,336.75 05/17 05/31/2017 47163 1592 COMPLETE OFFICE OF WISCONSIN 1,125.16 05/17 05/31/2017 47164 2002 CENTER POINT LARGE PRINT 75.51 05/17 05/31/2017 47165 2648 ROBERT CROSBY 25.00 05/17 05/31/2017 47166 2670 D & D CLEANING SERVICE LLC 610.44 05/17 05/31/2017 47168 3674 EMERGENCY COMMUNICATION SYTEMS 990.67 05/17 05/31/2017 47169 4340 FRONTIER 786.51 05/17 05/31/2017 47169 4340 FRONTIER 786.51 05/17 05/31/2017 47171 4510 GENERAL COMMUNICATIONS, INC. 62.50 05/17 05/31/2017 47171 5355 HERMANSON SNOW & ICE CONTROL 1,550.00 05/17 05/31/2017 47173 6465 KAWULA, MICHAEL J 85.60 05/17 05/31/2017 47176							
05/17 05/31/2017 47163 1592 COMPLETE OFFICE OF WISCONSIN 1,125.16 05/17 05/31/2017 47164 2002 CENTER POINT LARGE PRINT 75.51 05/17 05/31/2017 47165 2648 ROBERT CROSBY 25.00 05/17 05/31/2017 47166 2670 D & D CLEANING SERVICE LLC 610.44 05/17 05/31/2017 47167 2950 DEMCO, INC. 145.09 05/17 05/31/2017 47168 3674 EMERGENCY COMMUNICATION SYTEMS 990.67 05/17 05/31/2017 47169 4340 FRONTIER 786.51 05/17 05/31/2017 47170 4510 GENERAL COMMUNICATIONS, INC. 62.50 05/17 05/31/2017 47171 5355 HERMANSON SNOW & ICE CONTROL 1,550.00 05/17 05/31/2017 47171 5365 HERMANSON SNOW & ICE CONTROL 1,550.00 05/17 05/31/2017 47173 6465 KAWULA, MICHAEL J 85.60 05/17 05/31/2017 47							
05/17 05/31/2017 47164 2002 CENTER POINT LARGE PRINT 75.51 05/17 05/31/2017 47165 2648 ROBERT CROSBY 25.00 05/17 05/31/2017 47166 2670 D & D CLEANING SERVICE LLC 610.44 05/17 05/31/2017 47167 2950 DEMCO, INC. 145.09 05/17 05/31/2017 47168 3674 EMERGENCY COMMUNICATION SYTEMS 990.67 05/17 05/31/2017 47169 4340 FRONTIER 786.51 05/17 05/31/2017 47170 4510 GENERAL COMMUNICATIONS, INC. 62.50 05/17 05/31/2017 47171 5355 HERMANSON SNOW & ICE CONTROL 1,550.00 05/17 05/31/2017 47173 6465 KAWULA, MICHAEL J 85.60 05/17 05/31/2017 47174 6840 KUNKEL ENGINEERING GROUP 21,377.50 05/17 05/31/2017 47175 7590 MARIS ASSOCIATES 338.58 05/17 05/31/2017 47178				780			
05/17 05/31/2017 47165 2648 ROBERT CROSBY 25.00 05/17 05/31/2017 47166 2670 D & D CLEANING SERVICE LLC 610.44 05/17 05/31/2017 47167 2950 DEMCO, INC. 145.09 05/17 05/31/2017 47168 3674 EMERGENCY COMMUNICATION SYTEMS 990.67 05/17 05/31/2017 47169 4340 FRONTIER 786.51 05/17 05/31/2017 47170 4510 GENERAL COMMUNICATIONS, INC. 62.50 05/17 05/31/2017 47171 5355 HERMANSON SNOW & ICE CONTROL 1,550.00 05/17 05/31/2017 47173 6465 KAWULA, MICHAEL J 85.60 05/17 05/31/2017 47173 6465 KAWULA, MICHAEL J 85.60 05/17 05/31/2017 47175 7590 MARIS ASSOCIATES 338.58 05/17 05/31/2017 47176 8940 NORTON, LINDA 25.00 05/17 05/31/2017 47177 9430							
05/17 05/31/2017 47166 2670 D & D CLEANING SERVICE LLC 610.44 05/17 05/31/2017 47167 2950 DEMCO, INC. 145.09 05/17 05/31/2017 47168 3674 EMERGENCY COMMUNICATION SYTEMS 990.67 05/17 05/31/2017 47169 4340 FRONTIER 786.51 05/17 05/31/2017 47170 4510 GENERAL COMMUNICATIONS, INC. 62.50 05/17 05/31/2017 47171 5355 HERMANSON SNOW & ICE CONTROL 1,550.00 05/17 05/31/2017 47173 6465 KAWULA, MICHAEL J 85.60 05/17 05/31/2017 47174 6840 KUNKEL ENGINEERING GROUP 21,377.50 05/17 05/31/2017 47176 8940 NORTON, LINDA 25.00 05/17 05/31/2017 47177 9430 PETTY CASH 55.36 05/17 05/31/2017 47178 9970 RADLOFF, KAY 25.00 05/17 05/31/2017 47180 10848							
05/17 05/31/2017 47167 2950 DEMCO, INC. 145.09 05/17 05/31/2017 47168 3674 EMERGENCY COMMUNICATION SYTEMS 990.67 05/17 05/31/2017 47169 4340 FRONTIER 786.51 05/17 05/31/2017 47170 4510 GENERAL COMMUNICATIONS, INC. 62.50 05/17 05/31/2017 47171 5355 HERMANSON SNOW & ICE CONTROL 1,550.00 05/17 05/31/2017 47172 5660 HOTMAR, THOMAS 90.00 05/17 05/31/2017 47173 6465 KAWULA, MICHAEL J 85.60 05/17 05/31/2017 47174 6840 KUNKEL ENGINEERING GROUP 21,377.50 05/17 05/31/2017 47175 7590 MARIS ASSOCIATES 338.58 05/17 05/31/2017 47176 8940 NORTON, LINDA 25.00 05/17 05/31/2017 47178 9970 RADLOFF, KAY 25.00 05/17 05/31/2017 47180 10824 <t< td=""><td></td><td></td><td></td><td></td><td></td><td></td></t<>							
05/17 05/31/2017 47168 3674 EMERGÉNCY COMMUNICATION SYTEMS 990.67 05/17 05/31/2017 47169 4340 FRONTIER 786.51 05/17 05/31/2017 47170 4510 GENERAL COMMUNICATIONS, INC. 62.50 05/17 05/31/2017 47171 5355 HERMANSON SNOW & ICE CONTROL 1,550.00 05/17 05/31/2017 47172 5660 HOTMAR, THOMAS 90.00 05/17 05/31/2017 47173 6465 KAWULA, MICHAEL J 85.60 05/17 05/31/2017 47174 6840 KUNKEL ENGINEERING GROUP 21,377.50 05/17 05/31/2017 47176 8940 NORTON, LINDA 25.00 05/17 05/31/2017 47177 9430 PETTY CASH 55.36 05/17 05/31/2017 47178 9970 RADLOFF, KAY 25.00 05/17 05/31/2017 47180 10884 SIGNS BY TOMORROW 124.00 05/17 05/31/2017 47181 11000 <t< td=""><td></td><td></td><td></td><td></td><td></td><td></td></t<>							
05/17 05/31/2017 47169 4340 FRONTIER 786.51 05/17 05/31/2017 47170 4510 GENERAL COMMUNICATIONS, INC. 62.50 05/17 05/31/2017 47171 5355 HERMANSON SNOW & ICE CONTROL 1,550.00 05/17 05/31/2017 47172 5660 HOTMAR, THOMAS 90.00 05/17 05/31/2017 47173 6465 KAWULA, MICHAEL J 85.60 05/17 05/31/2017 47174 6840 KUNKEL ENGINEERING GROUP 21,377.50 05/17 05/31/2017 47175 7590 MARIS ASSOCIATES 338.58 05/17 05/31/2017 47176 8940 NORTON, LINDA 25.00 05/17 05/31/2017 47178 8940 NORTON, LINDA 25.00 05/17 05/31/2017 47178 9970 RADLOFF, KAY 25.00 05/17 05/31/2017 47180 10825 SHADOW FAX 164.00 05/17 05/31/2017 47181 11000 SOLVIT INC							
05/17 05/31/2017 47170 4510 GENERAL COMMUNICATIONS, INC. 62.50 05/17 05/31/2017 47171 5355 HERMANSON SNOW & ICE CONTROL 1,550.00 05/17 05/31/2017 47172 5660 HOTMAR, THOMAS 90.00 05/17 05/31/2017 47173 6465 KAWULA, MICHAEL J 85.60 05/17 05/31/2017 47175 7590 MARIS ASSOCIATES 338.58 05/17 05/31/2017 47176 8940 NORTON, LINDA 25.00 05/17 05/31/2017 47177 9430 PETTY CASH 55.36 05/17 05/31/2017 47177 9430 PETTY CASH 55.36 05/17 05/31/2017 47178 9970 RADLOFF, KAY 25.00 05/17 05/31/2017 47180 10884 SIGNS BY TOMORROW 124.00 05/17 05/31/2017 47181 11000 SOLVIT INC 229.50 05/17 05/31/2017 47183 12420 UW-GREEN BAY OUTREACH							
05/17 05/31/2017 47171 5355 HERMANSON SNOW & ICE CONTROL 1,550.00 05/17 05/31/2017 47172 5660 HOTMAR, THOMAS 90.00 05/17 05/31/2017 47173 6465 KAWULA, MICHAEL J 85.60 05/17 05/31/2017 47174 6840 KUNKEL ENGINEERING GROUP 21,377.50 05/17 05/31/2017 47176 8940 NORTON, LINDA 25.00 05/17 05/31/2017 47177 9430 PETTY CASH 55.36 05/17 05/31/2017 47178 9970 RADLOFF, KAY 25.00 05/17 05/31/2017 47179 10825 SHADOW FAX 164.00 05/17 05/31/2017 47180 10884 SIGNS BY TOMORROW 124.00 05/17 05/31/2017 47181 11000 SOLVIT INC 229.50 05/17 05/31/2017 47183 12420 UW-GREEN BAY OUTREACH 472.00 05/17 05/31/2017 47183 12420 UW-GREEN BAY OUTREA							
05/17 05/31/2017 47172 5660 HOTMAR, THOMAS 90.00 05/17 05/31/2017 47173 6465 KAWULA, MICHAEL J 85.60 05/17 05/31/2017 47174 6840 KUNKEL ENGINEERING GROUP 21,377.50 05/17 05/31/2017 47176 8940 NORTON, LINDA 25.00 05/17 05/31/2017 47178 8940 NORTON, LINDA 25.00 05/17 05/31/2017 47178 9970 RADLOFF, KAY 25.00 05/17 05/31/2017 47178 9970 RADLOFF, KAY 25.00 05/17 05/31/2017 47180 10825 SHADOW FAX 164.00 05/17 05/31/2017 47181 11000 SOLVIT INC 229.50 05/17 05/31/2017 47181 11000 SOLVIT INC 229.50 05/17 05/31/2017 47183 12420 U.S. CELLULAR 69.01 05/17 05/31/2017 47183 12420 UW-GREEN BAY OUTREACH 472.00							
05/17 05/31/2017 47173 6465 KAWULA, MICHAEL J 85.60 05/17 05/31/2017 47174 6840 KUNKEL ENGINEERING GROUP 21,377.50 05/17 05/31/2017 47175 7590 MARIS ASSOCIATES 338.58 05/17 05/31/2017 47176 8940 NORTON, LINDA 25.00 05/17 05/31/2017 47177 9430 PETTY CASH 55.36 05/17 05/31/2017 47178 9970 RADLOFF, KAY 25.00 05/17 05/31/2017 47180 10825 SHADOW FAX 164.00 05/17 05/31/2017 47180 10884 SIGNS BY TOMORROW 124.00 05/17 05/31/2017 47181 11000 SOLVIT INC 229.50 05/17 05/31/2017 47181 11000 SOLVIT INC 229.50 05/17 05/31/2017 47183 12420 UW-GREEN BAY OUTREACH 472.00 05/17 05/31/2017 47184 13360 WE ENERGIES 355.67							
05/17 05/31/2017 47174 6840 KUNKEL ENGINEERING GROUP 21,377.50 05/17 05/31/2017 47175 7590 MARIS ASSOCIATES 338.58 05/17 05/31/2017 47176 8940 NORTON, LINDA 25.00 05/17 05/31/2017 47177 9430 PETTY CASH 55.36 05/17 05/31/2017 47178 9970 RADLOFF, KAY 25.00 05/17 05/31/2017 47179 10825 SHADOW FAX 164.00 05/17 05/31/2017 47180 10884 SIGNS BY TOMORROW 124.00 05/17 05/31/2017 47181 11000 SOLVIT INC 229.50 05/17 05/31/2017 47182 12060 U.S. CELLULAR 69.01 05/17 05/31/2017 47183 12420 UW-GREEN BAY OUTREACH 472.00 05/17 05/31/2017 47184 13360 WE ENERGIES 355.67 05/17 05/31/2017 47185 14134 WOLESKE CONSTRUCTION CO, INC			47173				
05/17 05/31/2017 47176 8940 NORTON, LINDA 25.00 05/17 05/31/2017 47177 9430 PETTY CASH 55.36 05/17 05/31/2017 47178 9970 RADLOFF, KAY 25.00 05/17 05/31/2017 47179 10825 SHADOW FAX 164.00 05/17 05/31/2017 47180 10884 SIGNS BY TOMORROW 124.00 05/17 05/31/2017 47181 11000 SOLVIT INC 229.50 05/17 05/31/2017 47182 12060 U.S. CELLULAR 69.01 05/17 05/31/2017 47183 12420 UW-GREEN BAY OUTREACH 472.00 05/17 05/31/2017 47184 13360 WE ENERGIES 355.67 05/17 05/31/2017 47185 14134 WOLESKE CONSTRUCTION CO, INC 265,000.78 05/17 05/31/2017 47187 14310 ZASTROW, DAVID 25.00 05/17 05/31/2017 47188 25161 KERI SELLNOW 25.	05/17	05/31/2017	47174	6840		21,377.50	
05/17 05/31/2017 47177 9430 PETTY CASH 55.36 05/17 05/31/2017 47178 9970 RADLOFF, KAY 25.00 05/17 05/31/2017 47179 10825 SHADOW FAX 164.00 05/17 05/31/2017 47180 10884 SIGNS BY TOMORROW 124.00 05/17 05/31/2017 47181 11000 SOLVIT INC 229.50 05/17 05/31/2017 47182 12060 U.S. CELLULAR 69.01 05/17 05/31/2017 47183 12420 UW-GREEN BAY OUTREACH 472.00 05/17 05/31/2017 47184 13360 WE ENERGIES 355.67 05/17 05/31/2017 47185 14134 WOLESKE CONSTRUCTION CO, INC 265,000.78 05/17 05/31/2017 47186 14140 WOLF PAVING & EXCAVATING CO 351.75 05/17 05/31/2017 47188 25161 KERI SELLNOW 25.00 05/17 05/31/2017 47189 100120 5 ALARM	05/17	05/31/2017	47175	7590	MARIS ASSOCIATES	338.58	
05/17 05/31/2017 47178 9970 RADLOFF, KAY 25.00 05/17 05/31/2017 47179 10825 SHADOW FAX 164.00 05/17 05/31/2017 47180 10884 SIGNS BY TOMORROW 124.00 05/17 05/31/2017 47181 11000 SOLVIT INC 229.50 05/17 05/31/2017 47182 12060 U.S. CELLULAR 69.01 05/17 05/31/2017 47183 12420 UW-GREEN BAY OUTREACH 472.00 05/17 05/31/2017 47184 13360 WE ENERGIES 355.67 05/17 05/31/2017 47185 14134 WOLESKE CONSTRUCTION CO, INC 265,000.78 05/17 05/31/2017 47186 14140 WOLF PAVING & EXCAVATING CO 351.75 05/17 05/31/2017 47188 25161 KERI SELLNOW 25.00 05/17 05/31/2017 47189 100120 5 ALARM 935.46 05/17 05/31/2017 47191 101660 KWIK TRIP INC							
05/17 05/31/2017 47179 10825 SHADOW FAX 164.00 05/17 05/31/2017 47180 10884 SIGNS BY TOMORROW 124.00 05/17 05/31/2017 47181 11000 SOLVIT INC 229.50 05/17 05/31/2017 47182 12060 U.S. CELLULAR 69.01 05/17 05/31/2017 47183 12420 UW-GREEN BAY OUTREACH 472.00 05/17 05/31/2017 47184 13360 WE ENERGIES 355.67 05/17 05/31/2017 47185 14134 WOLESKE CONSTRUCTION CO, INC 265,000.78 05/17 05/31/2017 47186 14140 WOLF PAVING & EXCAVATING CO 351.75 05/17 05/31/2017 47187 14310 ZASTROW, DAVID 25.00 05/17 05/31/2017 47188 25161 KERI SELLNOW 25.00 05/17 05/31/2017 47189 100120 5 ALARM 935.46 05/17 05/31/2017 47191 101660 KWIK TRIP INC </td <td></td> <td></td> <td></td> <td></td> <td></td> <td></td>							
05/17 05/31/2017 47180 10884 SIGNS BY TOMORROW 124.00 05/17 05/31/2017 47181 11000 SOLVIT INC 229.50 05/17 05/31/2017 47182 12060 U.S. CELLULAR 69.01 05/17 05/31/2017 47183 12420 UW-GREEN BAY OUTREACH 472.00 05/17 05/31/2017 47184 13360 WE ENERGIES 355.67 05/17 05/31/2017 47185 14134 WOLESKE CONSTRUCTION CO, INC 265,000.78 05/17 05/31/2017 47186 14140 WOLF PAVING & EXCAVATING CO 351.75 05/17 05/31/2017 47187 14310 ZASTROW, DAVID 25.00 05/17 05/31/2017 47188 25161 KERI SELLNOW 25.00 05/17 05/31/2017 47189 100120 5 ALARM 935.46 05/17 05/31/2017 47191 101660 KWIK TRIP INC 63.06 05/17 05/31/2017 47191 101660 KWIK TRIP IN					RADLOFF, KAY		
05/17 05/31/2017 47181 11000 SOLVIT INC 229.50 05/17 05/31/2017 47182 12060 U.S. CELLULAR 69.01 05/17 05/31/2017 47183 12420 UW-GREEN BAY OUTREACH 472.00 05/17 05/31/2017 47184 13360 WE ENERGIES 355.67 05/17 05/31/2017 47185 14134 WOLESKE CONSTRUCTION CO, INC 265,000.78 05/17 05/31/2017 47186 14140 WOLF PAVING & EXCAVATING CO 351.75 05/17 05/31/2017 47187 14310 ZASTROW, DAVID 25.00 05/17 05/31/2017 47188 25161 KERI SELLNOW 25.00 05/17 05/31/2017 47189 100120 5 ALARM 935.46 05/17 05/31/2017 47191 101660 KWIK TRIP INC 63.06 05/17 05/31/2017 47191 101660 KWIK TRIP INC 63.06 05/17 05/31/2017 47192 101840 MAINTENANCE ENGI							
05/17 05/31/2017 47182 12060 U.S. CELLULAR 69.01 05/17 05/31/2017 47183 12420 UW-GREEN BAY OUTREACH 472.00 05/17 05/31/2017 47184 13360 WE ENERGIES 355.67 05/17 05/31/2017 47185 14134 WOLESKE CONSTRUCTION CO, INC 265,000.78 05/17 05/31/2017 47186 14140 WOLF PAVING & EXCAVATING CO 351.75 05/17 05/31/2017 47187 14310 ZASTROW, DAVID 25.00 05/17 05/31/2017 47188 25161 KERI SELLNOW 25.00 05/17 05/31/2017 47189 100120 5 ALARM 935.46 05/17 05/31/2017 47190 100422 BCN TELECOM, INC 137.11 05/17 05/31/2017 47191 101660 KWIK TRIP INC 63.06 05/17 05/31/2017 47192 101840 MAINTENANCE ENGINEERING LTD 560.69							
05/17 05/31/2017 47183 12420 UW-GREEN BAY OUTREACH 472.00 05/17 05/31/2017 47184 13360 WE ENERGIES 355.67 05/17 05/31/2017 47185 14134 WOLESKE CONSTRUCTION CO, INC 265,000.78 05/17 05/31/2017 47186 14140 WOLF PAVING & EXCAVATING CO 351.75 05/17 05/31/2017 47187 14310 ZASTROW, DAVID 25.00 05/17 05/31/2017 47188 25161 KERI SELLNOW 25.00 05/17 05/31/2017 47189 100120 5 ALARM 935.46 05/17 05/31/2017 47190 100422 BCN TELECOM, INC 137.11 05/17 05/31/2017 47191 101660 KWIK TRIP INC 63.06 05/17 05/31/2017 47192 101840 MAINTENANCE ENGINEERING LTD 560.69							
05/17 05/31/2017 47184 13360 WE ENERGIES 355.67 05/17 05/31/2017 47185 14134 WOLESKE CONSTRUCTION CO, INC 265,000.78 05/17 05/31/2017 47186 14140 WOLF PAVING & EXCAVATING CO 351.75 05/17 05/31/2017 47187 14310 ZASTROW, DAVID 25.00 05/17 05/31/2017 47188 25161 KERI SELLNOW 25.00 05/17 05/31/2017 47189 100120 5 ALARM 935.46 05/17 05/31/2017 47190 100422 BCN TELECOM, INC 137.11 05/17 05/31/2017 47191 101660 KWIK TRIP INC 63.06 05/17 05/31/2017 47192 101840 MAINTENANCE ENGINEERING LTD 560.69							
05/17 05/31/2017 47185 14134 WOLESKE CONSTRUCTION CO, INC 265,000.78 05/17 05/31/2017 47186 14140 WOLF PAVING & EXCAVATING CO 351.75 05/17 05/31/2017 47187 14310 ZASTROW, DAVID 25.00 05/17 05/31/2017 47188 25161 KERI SELLNOW 25.00 05/17 05/31/2017 47189 100120 5 ALARM 935.46 05/17 05/31/2017 47190 100422 BCN TELECOM, INC 137.11 05/17 05/31/2017 47191 101660 KWIK TRIP INC 63.06 05/17 05/31/2017 47192 101840 MAINTENANCE ENGINEERING LTD 560.69							
05/17 05/31/2017 47186 14140 WOLF PAVING & EXCAVATING CO 351.75 05/17 05/31/2017 47187 14310 ZASTROW, DAVID 25.00 05/17 05/31/2017 47188 25161 KERI SELLNOW 25.00 05/17 05/31/2017 47189 100120 5 ALARM 935.46 05/17 05/31/2017 47190 100422 BCN TELECOM, INC 137.11 05/17 05/31/2017 47191 101660 KWIK TRIP INC 63.06 05/17 05/31/2017 47192 101840 MAINTENANCE ENGINEERING LTD 560.69							
05/17 05/31/2017 47187 14310 ZASTROW, DAVID 25.00 05/17 05/31/2017 47188 25161 KERI SELLNOW 25.00 05/17 05/31/2017 47189 100120 5 ALARM 935.46 05/17 05/31/2017 47190 100422 BCN TELECOM, INC 137.11 05/17 05/31/2017 47191 101660 KWIK TRIP INC 63.06 05/17 05/31/2017 47192 101840 MAINTENANCE ENGINEERING LTD 560.69							
05/17 05/31/2017 47188 25161 KERI SELLNOW 25.00 05/17 05/31/2017 47189 100120 5 ALARM 935.46 05/17 05/31/2017 47190 100422 BCN TELECOM, INC 137.11 05/17 05/31/2017 47191 101660 KWIK TRIP INC 63.06 05/17 05/31/2017 47192 101840 MAINTENANCE ENGINEERING LTD 560.69							
05/17 05/31/2017 47189 100120 5 ALARM 935.46 05/17 05/31/2017 47190 100422 BCN TELECOM, INC 137.11 05/17 05/31/2017 47191 101660 KWIK TRIP INC 63.06 05/17 05/31/2017 47192 101840 MAINTENANCE ENGINEERING LTD 560.69				25161	KERLSELL NOW		
05/17 05/31/2017 47190 100422 BCN TELECOM, INC 137.11 05/17 05/31/2017 47191 101660 KWIK TRIP INC 63.06 05/17 05/31/2017 47192 101840 MAINTENANCE ENGINEERING LTD 560.69							
05/17 05/31/2017 47191 101660 KWIK TRIP INC 63.06 05/17 05/31/2017 47192 101840 MAINTENANCE ENGINEERING LTD 560.69							
05/17 05/31/2017 47192 101840 MAINTENANCE ENGINEERING LTD 560.69							

CITY OF WATERLOO

Check Register

Page: 4 Jun 02, 2017 11:29am

Per	Date	Check No	Vendor No	Payee	Amount
05/17 05/17	05/31/2017 05/31/2017	47194 47195	102480 103090	RICOH USA, INC WE ENERGIES	118.25 102.06
T	otal 5/31/2017				299,871.23
T	otals:				396,529.39



136 NORTH MONROE STREET, WATERLOO, WISCONSIN 53594-1198

Phone: (920) 478-3025 Fax: (920) 478-2021

E-Mail: cityhall@waterloowi.us Website: www.waterloowi.us

RESOLUTION #2017-25 2017 Financial Policy Update #1 Monthly Approval Of General Disbursements

The Common Council of the City of Waterloo, Wisconsin does hereby resolve as follows:

WHEREAS, the Clerk/Treasurer's office seeks to build on past practices to add consistency to monthly financial reporting and improve the timeliness of financial reporting with the goal of aiding in the readability, use and understanding of municipal financial reports, and;

WHEREAS, the Assistant Deputy Clerk/Treasurer has submitted a June 8, 2017 memorandum recommending the use of the accounting system-generated Check Register as the report for Council consideration and approval with said report covering the complete prior month's General Disbursements.

NOW, THEREFORE BE IT RESOLVED, that the Common Council directs the Clerk/Treasurer's office to present future monthly financial reports for Council approval as described and depicted in the June 8 memorandum.

ADOPTED this 15th day of June, 2017.

	City of Waterloo	
Attest:	Signed: Robert H. Thompson Mayor	
Morton J. Hansen City Clerk/Treasurer		
FISCAL NOTES:		

<u>Memorandum</u>

Date: June 8, 2017

To: Finance, Insurance & Personnel Committee

From: Mike Kawula, Assistant Deputy Clerk/Treasurer

RE: Monthly Approval of General Disbursements

As part of the monthly Finance Committee meeting, General Disbursements from the previous month's meeting to the current month's meeting are presented and approved for payment. For example, checks issued from May 18 to June 15 are approved at the June Finance Committee meeting. This meeting-to-meeting timeframe is not consistent with the presentation and approval process for Payroll and the Treasurer's Report, both of which are approved based on a calendar month cutoff (May 1 to May 31).

That being said, an accounting cutoff based on a calendar month has been generally accepted as an acceptable measurement period and is consistent with the monthly financial reports that are distributed to the Department Heads.

Therefore, I would like to propose adjusting the General Disbursement Approval process to include the approval of Accounts Payable Checks issued in the previous month. That is, the May General Disbursements (May 1 to May 31) would be approved at the June Finance Committee meeting. This will coincide with the approval of the Payroll Direct Deposits issued in the previous month.

Furthermore, the accounting software (Caselle) has reports designed specifically for governing body approvals. This eliminates the need to prepare standalone documents that are not generated by the system, reducing the chances of errors and inconsistencies.

Therefore, I would like to propose adjusting the General Disbursement Approval process to include the Check Register rather than the Invoice Register. The Check Register was not only designed for board approval, but it provides a detailed listing of each check issued during the month, including check number, vendor, invoice description, general ledger account, and check amount.

Attached to this memo is a sample of the proposed Check Register and a copy of the current Invoice Register currently being presented to the Finance Committee.

Action: To be consistent with the monthly financial reports, approve the adjustment to the General Disbursement Approval Process by utilizing the system-generated Check Register prepared based on checks issued in the previous month.

CURRENT METHOD

Approval signatures form in Word generated manual each cycle.

APPROVED BY

Willa Hyrry

Paul Jan

Manual calculation, not from accounting system reports. Opportunity for human error.

PRE-PAID GENERAL DISBURSEMENTS
PRE-PAID GENERAL DISBURSEMENTS
GENERAL DISBURSEMENTS

03-17-2017 TO 03-31-2017

04-01-2017 TO 04-19-2017

04-20-2017

TOTAL DISBURSEMENTS

\$ 214,231.32

\$ 9,194.78

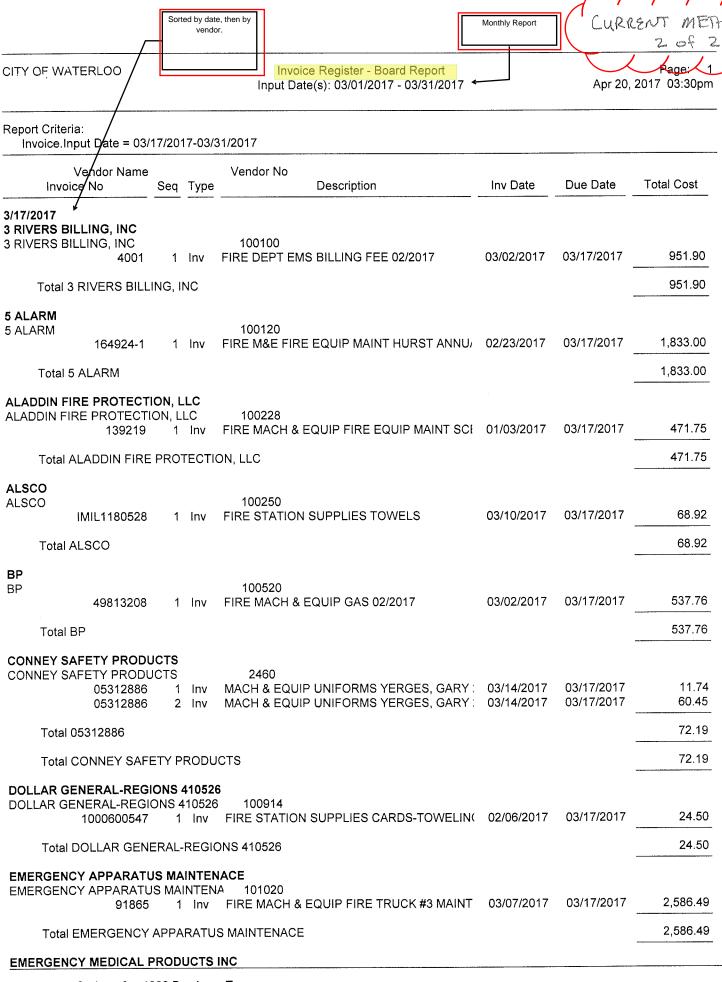
\$ 300,691.24

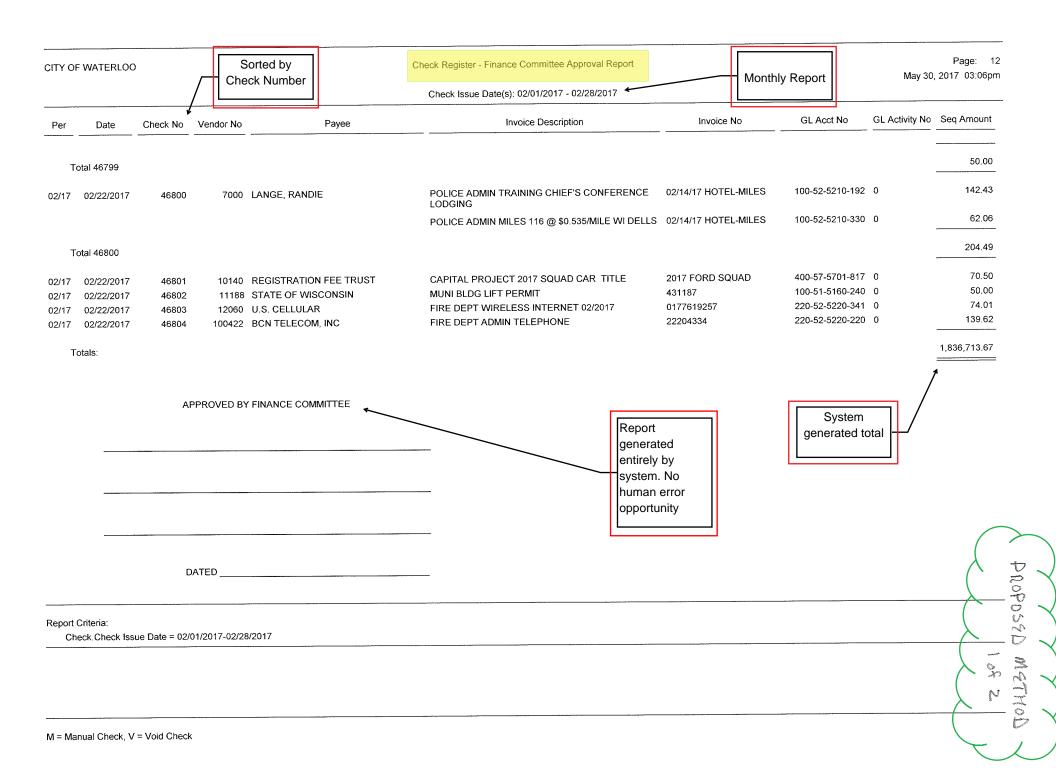
\$524,117.34

Note segmentation across month end deadline.

Approving for each month rather than to day before meeting creates cleaner process whereby all focus is on closing out month end.

Outcome: Quicker month reporting for department heads, elected officials, auditors and the public.





Page: 1 May 30, 2017 03:06pm

Check Issue Date(s): 02/01/2017 - 02/28/2017

Report Criteria:

Check.Check Issue Date = 02/01/2017-02/28/2017

Per	Date	Check No	Vendor No	Payee	Invoice Description	Invoice No	GL Acct No	GL Activity No	Seq Amount
02/17	02/02/2017	46659	380	AMAZON.COM	LIBRARY CLARK VIDEO CHILD	604578781 12-01/2017	812-56-5511-792	0	8.49
					LIBRARY BOOKS ADULT CO\$	604578781 12-01/2017	812-55-5511-799	0	58.48
					LIBRARY VIDEO ADULT/YA CO\$	604578781 12-01/2017	812-55-5511-799	0	105.60
					LIBRARY CLEANING SUPPLIES CO\$ MOP	604578781 12-01/2017	812-55-5511-799	0	27.78
					LIBRARY CLARK CHILD PROGRAMS	604578781 12-01/2017	812-56-5511-392	0	197.14
Т	otal 46659								397.49
02/17	02/02/2017	46660	1550	BRUECKNER, AMANDA	LIBRARY MILE 65.2 @.535 OCONOMOWOC	01/20/2017 MILES	812-55-5511-330	0	34.88
02/17	02/02/2017	46661			PARKS TRAILHEAD INTERNET 02-12/2017	8948 02-12/2017	225-55-5520-341	0	825.00
02/17	02/02/2017	46662	2670	D & D CLEANING SERVICE LLC	LIBRARY CLEAN CONTRACT 01/26/2017	KJML0889	812-55-5511-290	0	640.88
					MUNI BLDG CLEAN CONTRACT 01/26/2017	WCH0889	100-51-5160-290	0	250.00
					POLICE ADMIN CLEANING 01/26/2017	WPD0889	100-52-5210-290	0	250.00
Т	otal 46662								1,140.88
02/17	02/02/2017	46663	4340	FRONTIER	CLERK TELEPHONE	262-159-0702 01/2017	100-51-5142-220	0	220.15
					POLICE ADMIN TELEPHONE	262-159-0702 01/2017	100-52-5210-220	0	363.68
					LIBRARY TELEPHONE	262-159-0702 01/2017	100-55-5511-220	0	100.0
					DPW TELEPHONE	262-159-0702 01/2017	100-53-5327-220	0	36.5
					GARAGE & SHED DPW INTERNET 01/2017	262-159-0702 01/2017	100-53-5327-380	0	43.9
Т	otal 46663								764.33
02/17	02/02/2017	46664	5954	JACOB, PAULA L.	LIBRARY MILES 38 @ .535/MILE JEFFERSON	01/08/2017 MILES	812-55-5511-330	0	20.33
					LIBRARY MILES 40 @ .535/MILE JEFFERSON	01/24/2017 MILES	812-55-5511-330	0	21.40
					LIBRARY MILES 18 @ .535/MILE JOHNSON CREEK	01/24/2017 MILES JC	812-55-5511-330	0	9.63
					LIBRARY ADULT PROGRAMS CO\$	42940	812-55-5511-799	0	68.29
Т	otal 46664								119.6
02/17	02/02/2017	46665	6050	JEFFERSON COUNTY CLERK OF COUR	BAIL BOND #16F0394 WARRANT LALOR	32810	100-45-4510-000	0	175.30
OZ/II	<i>32,32.</i> 23,7				BAIL BOND #16F0394 WARRANT FEE LALOR	32810	100-45-4510-000	0	40.00
Т	otal 46665								215.3
02/17	02/02/2017	46666	6870	KWIK TRIP	LIBRARY ADULT PROGRAM CO\$ GIFT CARD	4017KJML	812-55-5511-799	0	25.00



Total

\$950 \$1,250

\$2,200

5/26/2017 Clerk/Treas. recommendation: Replace Options 1-4 with: "Grant pays 75% of contracted costs with a cap of \$2,300"

Why? (a) Goal is program participation. (b) We have a more accurate count of lead services (131) than when program first proposed (more estimated then). (c) All private owners pay a share. (d) The total award is larger than the current \$950. (e) Feedback indicated the loan concept was unappealing.

136 North Monroe Street Waterloo, WI 53594 Phone: (920) 478-3025 Fax: (920) 478-2021 www.waterloowi.us

APPLICATION FOR LEAD WATER SERVICE LINE REPLACEMENT

Date:						Application # (completed by municipal staff)
Owner:_					herby makes applica	ation for consideration of
replacem	ent of the	e private	ely owned lead	water servi	ce line at the following locat	tion:
Address:					Phone Numb	oer:
						···
WATER	SERVI	CE INI	FORMATION			
				ent than exi	sting):	
Type of i	naterial f	or new	service line: C	opper:	Plastic:	Other:
Current I	Building 1	Use: R	esidential (1 or	² Family):_	Day Care:	School:
[NOTE: needed. I OPT option ha	If munici Plumber i ION #1 (as been w ION #2 (pal funds require FACIL ithdraw	red to have work ITIES) As no li vn.	is not desire c inspected censed day perties with		
0% interested less. By saccordan payment.	est loan we selecting ce with the Annual	vith tota this opt he loan unpaid	al municipal contion applicant he repayment sche amounts to be p	etribution no ereby agrees dule preser laced on th		alties will apply for late
			ervice replacem			
EXAMPLE	: OPTION	#3 LOA	N REPAYMENT SO			
			GRANT / LOAN	LOAN		
v 1	GRANT			PAYMENT		
Year 1	\$950	\$1,250	\$2,200	\$416.66		
Year 2				\$416.67		
Year 3	1	1	i	\$416.67		

\$1,250

____ OPTION #4 (GRANT WITH YOUNG CHILD) – Properties with a dwelling with one or more child age six or less are eligible for a grant not to exceed the cost of replacement or \$2,000, whichever is less.

PROGRAM DETAILS

- Awarded dollars are available on a first-come-first-serve basis. When funding is exhausted, a waiting list will be maintained and future funding will be drawn from loan repayments. All work must be finalized by June 1, 2020. No exceptions.
- An approved application serves as a contract between the property owner and the City of Waterloo. To meet the terms of this contract, the property owner must present an executed contract with a municipally preapproved contractor indicating that work will be completed in a timely fashion. Property owner and plumber must sign and present the "Essential Addendum" provided as part of this program.
- This program is a reimbursement program. An itemized invoice marked as "paid in full" by the Plumber shall be included with a reimbursement request by the property owner. The City of Waterloo agrees to reimburse the property owner the lesser of the approved funding option; or the contract amount, within 30 days after the City receives notification that the work has been inspected and approved by the municipal Building Inspector and payment has been made in full to the plumber.
- The City of Waterloo reserves the right to modify this program as it deems in the best interest of Waterloo residents.

Submittal of this application with at least one replacement cost quote from a pre-qualified plumbers/contractors is required to be eligible application approval. The undersigned owner or authorized agents thereof, offers the above information and agrees to abide by the program rules.

Owner/Authorized Agent	t Signature		Owner/Authorized Agent Address
Application must be submitted wit			prequalified plumbers or contractors.
Lead Service Line confirmed by Utility Staff:			
Plumbing Estimates obtained: Yes	No:	Date:	
Permit Application Approved: Yes:	N	o:	
Approved by:			_Date of Approval:
Conditions:			
(completed by municipal staff)			



Submitted by Utility Commission 6/6/2017

136 North Monroe Street, Waterloo, Wisconsin 53594-1198 Phone (920) 478-3025 Fax (920) 478-2021

DRAFT***SANITARY SEWER CONVEYANCE SYSTEM*** DRAFT MAINTENANCE & MANAGEMENT AGREEMENT

Below is a written understanding between the Mayor on behalf of the City Council; the Utility Commission President on behalf of the Utility Commission; the Utility Superintendent and the Public Works Director. The agreement relates to the Waterloo Sanitary Sewer Conveyance System. This understanding is based upon conversations at the staff level, the Utility Commission and the Public Works & Property Committee.

2017-2018 Sewer Conveyance System Management and Maintenance

Λ

Λ a

- 1. Management and ownership of the conveyance system shall remain the responsibility of the DPW.
- 2. The Utility will reimburse, from the Sewer Collection Fund, the DPW loaded wages to clean the sewer conveyance system. A Utility employee will be training with the City. Loaded utility wages will be reimbursed to the Utility from the Sewer Collection Fund. Expectation is to clean a minimum 25% of the City annually.
- 3. The City will provide the Utility documentation of conveyance system expenses and assets. Utility accounting requires a value and description of assets. No Asset records exist prior to 2003.
- 4. To be determined ownership and maintenance of the Fireman's Park lift station and laterals. Currently owned by the City and considered Private because it only serves the Park.

2019

On January 1, 2019, management and ownership of the conveyance system will transfer to the Utility provided the above requirements are met and the transfer is still acceptable to the Utility Commission. Conveyance system assets, including the vactor truck, would transfer to the Utility.

Per DNR regulations, Baker Tilly will conduct a rate study. There is a possibility that Baker Tilly could recommend a rate increase.

	Husson		Bau, Su
Mayor Robert Thompson	Utility Commission Chair	Public Works Director	Utility Superintendent
Date:	Date: 0-6-2017	Date:	Date: 6.6.17

Document as tabled by City Council 5/18



136 North Monroe Street, Waterloo, Wisconsin 53594-1198 Phone (920) 478-3025 Fax (920) 478-2021

SANITARY SEWER CONVEYANCE SYSTEM

MAINTENANCE, & MANAGEMENT AGREEMENT - Revision #3 5/15/2017 10:29 AM

Below is an understanding between the Mayor on behalf of the City Council and the Utility Commission President on behalf of the Utility Commission. The agreement relates to the Waterloo Sanitary Sewer Conveyance System. This understanding is based upon conversations at the staff level, the Utility Commission and the Public Works & Property Committee.

2017 MAINTENANCE.

- The Utility will reimburse the General Fund for Department of Public Works (DPW) staff time (calculated at a wages & benefits rate of \$32.46 per man-hour) to clean 25% of the sewer conveyance system. Based upon work completed through 5/4/2017, total DPW work hours are projected to be 366. The 2017 reimbursement amount is not to exceed \$11,880.
- 2. Public Works Department staff will provide a report to the Utility of problem areas and manhole inspection identifying: location, cover type, manhole type, step deterioration and other details. The expectation is for 25% of the system to be cleaned annually.
- 3. Utility reimbursement dollars will be allocated to the DPW budget allowing for the hiring of temporary employees to assist with lawn mowing or other non-sanitary sewer maintenance tasks as determined by the Public Works
- 4. This maintenance arrangement will be evaluated in September in advance of approval of the annual budget.

2017 MANAGEMENT.

Waterloo operates one of the only sanitary sewer systems in the state where one department is responsible for the Treatment Plant and all moving parts of the Conveyance System and another department is responsible for the non-moving parts of the Conveyance System. The reason for this separation is not known. From a system-wide reporting standpoint; a financial standpoint and an accountability standpoint -- the separation leads to added complexity. For calendar year 2017:

- 1. Management of the conveyance system shall remain the responsibility of the Public Works Department.
- 2. Working with Baker Tilly's Jodi Dobson, all parties will cooperate on a comprehensive effort to be completed on or before November 1, 2017 to define and value the conveyance system with a focus on:
 - Value and description of assets before and after 2003 (assets tracked after 2003 are valued at \$1,057,973 on City GL)
 - b. An agreement for use/responsibility of the Vactor Truck.
 - c. Estimates for conveyance system recurring annual expenses, including but not limited to: insurance, televising, locates, equipment and personnel.
- The agreement establishes an evaluation period for determining a future direction for management of the system
 as a whole until November 1, 2017. The evaluation period enables all parties to gain a greater understanding of
 conveyance matters.
- 4. A target date to implement management changes is January 1, 2019.

SUMMARY.

All parties agree to keep an open mind on future staffing requirements, and to look for effective solutions in the ratepayer's & taxpayer's best interest.

Mayor Robert Thompson	Utility Commission Chair
Date:	Date:



136 North Monroe Street Waterloo, WI 53594 Phone: (920) 478-3025 Fax: (920) 478-2021 www.waterloowi.us

RESOLUTION #2017-26

REVIEW OF THE ANNUAL WASTEWATER TREATMENT PLANT COMPLIANCE MAINTENANCE REPORT

The Common Council of the City of Waterloo, Wisconsin does hereby resolve as follows:

WHEREAS, the Waterloo Water & Light Commission and the City of Waterloo Common Council has reviewed the annual Wastewater Treatment Plant Compliance Maintenance Report, which accompanies this resolution;

THEREFORE, BE IT RESOLVED, that the City of Waterloo Common Council informs the Wisconsin Department of Natural Resources that appropriate actions will continue to be taken to maintain and exceed compliance measures.

PASSED AND ADOPTED this 15th day of June 2017.

City of Waterloo Signed: Robert H. Thompson, Mayor Attest: Morton J. Hansen Clerk/Treasurer

SPONSOR(S) – Utility Superintendent & Utility Commission FISCAL NOTE – none

Waterloo Wastewater Treatment Facility	Last Updated: 6/6/2017	Reporting For
Resolution or Owner's Statement		
Name of Governing Body or Owner:		
Date of Resolution or Action Taken:		
Resolution Number: Date of Submittal:		
ACTIONS SET FORTH BY THE GOVERNING BODY OR OWNER RELATIN SECTIONS (Optional for grade A or B. Required for grade C, D, or F): Influent Flow and Loadings: Grade = A	G TO SPECIFI	C CMAR
Effluent Quality: BOD: Grade = A		
Effluent Quality: TSS: Grade = A		
Effluent Quality: Ammonia: Grade = A		
Effluent Quality: Phosphorus: Grade = A		
Biosolids Quality and Management: Grade = A		
Staffing: Grade = A		
Operator Certification: Grade = A		
Financial Management: Grade = A		
Collection Systems: Grade = A (Regardless of grade, response required for Collection Systems if SSOs were	e reported)	
ACTIONS SET FORTH BY THE GOVERNING BODY OR OWNER RELATIN GRADE POINT AVERAGE AND ANY GENERAL COMMENTS (Optional for G.P.A. greater than or equal to 3.00, required for G.P.A. less the G.P.A. = 4.00		ERALL

Waterloo Wastewater Treatment Facility

Last Updated: Reporting For:

6/6/2017 2016

Grading Summary

WPDES No: 0030881

SECTIONS	LETTER GRADE	GRADE POINTS	WEIGHTING FACTORS	SECTION POINTS			
Influent	A	4	3	12			
BOD/CBOD	Α	4	10	40			
TSS	Α	4	5	20			
Ammonia	Α	4	5	20			
Phosphorus	Α	4	3	12			
Biosolids	Α	4	5	20			
Staffing/PM	Α	4	1	4			
OpCert	А	4	1	4			
Financial	А	4	1	4			
Collection	А	4	3	12			
TOTALS	TOTALS 37 148						
GRADE POINT AVERAGE (GPA) = 4.00							

Notes:

A = Voluntary Range (Response Optional)

B = Voluntary Range (Response Optional)

C = Recommendation Range (Response Required)

D = Action Range (Response Required)

F = Action Range (Response Required)

Waterloo Wastewater Treatment Facility

Last Updated: Reporting For:

6

6/6/2017

2016

Influent Flow and Loading

1. Monthly Average Flows and (C)BOD Loadings

1.1 Verify the following monthly flows and (C)BOD loadings to your facility.

Outfall No. 701	Influent Monthly Average Flow, MGD	×	Influent Monthly Average (C)BOD Concentration mg/L	х	8.34	=	Influent Monthly Average (C)BOD Loading, lbs/day
January	0.4175	Х	360	Х	8.34	=	1,252
February	0.3845	Х	418	Х	8.34	=	1,339
March	0.4704	Х	336	Х	8.34	=	1,318
April	0.4853	Х	304	Х	8.34	=	1,230
May	0.4213	Х	375	Х	8.34	=	1,319
June	0.4107	Х	380	Х	8.34	=	1,303
July	0.3886	Х	361	Х	8.34	=	1,168
August	0.4074	Х	463	Х	8.34	=	1,573
September	0.4377	Х	351	Х	8.34	=	1,281
October	0.5046	Х	293	Х	8.34	=	1,233
November	0.4455	Х	312	Х	8.34	=	1,157
December	0.4449	Х	349	Х	8.34	=	1,296

2. Maximum Monthly Design Flow and Design (C)BOD Loading

2.1 Verify the design flow and loading for your facility.

Design	Design Factor	Х	%	=	% of Design
Max Month Design Flow, MGD	.509	X	90	=	0.4581
		Х	100	=	.509
Design (C)BOD, lbs/day	1967	X	90	=	1770.3
		Х	100	=	1967

2.2 Verify the number of times the flow and (C)BOD exceeded 90% or 100% of design, points earned, and score:

Points per e	ach	2	1	3	2
December	1 1	0	0	0	0
November	1 1	0	0	0	0
September October	1	0	0	0	0
August	1	0	0	0	0
July	1	0	0	0	0
June	1	0	0	0	0
May	1	0	0	0	0
April	1	1	0	0	0
March	1	1	0	0	0
February	1	0	0	0	0
January	1	0	0	0	0
	of Influent	flow was greater than 90% of	than 100% of	(C)BOD was greater than 90% of design	
			Number of times		Number of times

Waterloo Wastewater Treatment Facility Last Updated: Reporting For: 6/6/2017 2016 3. Flow Meter 3.1 Was the influent flow meter calibrated in the last year? Enter last calibration date (MM/DD/YYYY) Yes 12/08/2016 o No If No, please explain: 4. Sewer Use Ordinance 4.1 Did your community have a sewer use ordinance that limited or prohibited the discharge of excessive conventional pollutants ((C)BOD, SS, or pH) or toxic substances to the sewer from industries, commercial users, hauled waste, or residences? Yes o No If No, please explain: 4.2 Was it necessary to enforce the ordinance? o Yes No If Yes, please explain: 5. Septage Receiving 5.1 Did you have requests to receive septage at your facility? Septic Tanks Holding Tanks Grease Traps o Yes Yes o Yes No. o No No 5.2 Did you receive septage at your facility? If yes, indicate volume in gallons. Septic Tanks o Yes gallons No Holding Tanks o Yes gallons No Grease Traps o Yes gallons No 5.2.1 If yes to any of the above, please explain if plant performance is affected when receiving any of these wastes. 6. Pretreatment 6.1 Did your facility experience operational problems, permit violations, biosolids quality concerns, or hazardous situations in the sewer system or treatment plant that were attributable to commercial or industrial discharges in the last year? o Yes No. If yes, describe the situation and your community's response.

6.2 Did your facility accept hauled industrial wastes, landfill leachate, etc.?

Waterloo Wastewater Treatment Facility

Last Updated: Reporting For:

6/6/2017

2016

o Yes

No

If yes, describe the types of wastes received and any procedures or other restrictions that were in place to protect the facility from the discharge of hauled industrial wastes.

Total Points Generated	6
Score (100 - Total Points Generated)	94
Section Grade	Α

Waterloo Wastewater Treatment Facility

Last Updated: Reporting For:

0

6/6/2017

2016

Effluent Quality and Plant Performance (BOD/CBOD)

1. Effluent (C)BOD Results

1.1 Verify the following monthly average effluent values, exceedances, and points for BOD or CBOD

Outfall No.	Monthly	90% of	Effluent Monthly	Months of	Permit Limit	90% Permit
001	Average	Permit Limit	Average (mg/L)	Discharge	Exceedance	Limit
	Limit (mg/L)	> 10 (mg/L)		with a Limit		Exceedance
January	24	21.6	0	1	0	0
February	24	21.6	0	1	0	0
March	24	21.6	0	1	0	0
April	24	21.6	1	1	0	0
May	12	10.8	0	1	0	0
June	12	10.8	0	1	0	0
July	12	10.8	1	1	0	0
August	12	10.8	0	1	0	0
September	12	10.8	1	1	0	0
October	12	10.8	0	1	0	0
November	24	21.6	0	1	0	0
December	24	21.6	0	1	0	0
		* Eq	uals limit if limit is	<= 10		
Months of d	ischarge/yr	W 1981-0-W 1-1	· · · · · · · · · · · · · · · · · · ·	12		
Points per e	7	3				
Exceedances 0						0
Points					0	0
Total numb	per of points					0

NOTE: For systems that discharge intermittently to state waters, the points per monthly exceedance for this section shall be based upon a multiplication factor of 12 months divided by the number of months of discharge. Example: For a wastewater facility discharging only 6 months of the year, the multiplication factor is 12/6 = 2.0

1.2 If any violations occurred, what action was taken to regain compliance?

2.	Flow	Meter	Calibration

2.1 Was the effluent flow meter calibrated in the last year?

Yes

Enter last calibration date (MM/DD/YYYY)

12/08/2016

o No

If No, please explain:

3. Treatment Problems

3.1 What problems, if any, were experienced over the last year that threatened treatment?

none

4. Other Monitoring and Limits

4.1 At any time in the past year was there an exceedance of a permit limit for any other pollutants such as chlorides, pH, residual chlorine, fecal coliform, or metals?

o Yes

No

Waterloo Wastewater Treatment Facility

Last Updated: Reporting For: 6/6/2017 2016

	6/6/201/	2016
If Yes, please explain:		
4.2 At any time in the past year was there a failure of an effluent acute or c toxicity (WET) test?	chronic whole eff	luent
o Yes		
• No		
If Yes, please explain:		
4.3 If the biomonitoring (WET) test did not pass, were steps taken to identification source(s) of toxicity?	fy and/or reduce	
o Yes		
o No		
● N/A		
Please explain unless not applicable:		
	4	

Total Points Generated	0
Score (100 - Total Points Generated)	100
Section Grade	Α

Waterloo Wastewater Treatment Facility

Last Updated: Reporting For:

6/6/2017

2016

0

Effluent Quality and Plant Performance (Total Suspended Solids)

1. Effluent Total Suspended Solids Results

1.1 Verify the following monthly average effluent values, exceedances, and points for TSS:

Outfall No.	Monthly	90% of	Effluent Monthly	Months of	Permit Limit	90% Permit	
001	Average	Permit Limit		Discharge	Exceedance	Limit	
002	Limit (mg/L)	>10 (mg/L)	5, 0 90 (11, 9/ 0)	with a Limit		Exceedance	
January	24	21.6	1	1	0	0	
February	24	21.6	0	1	0	0	
March	24	21.6	2	1	0	0	
April	24	21.6	1	1	0	0	
May	12	10.8	0	1	0	0	
June	12	10.8	0	1	0	0	
July	12	10.8	0	1	0	0	
August	12	10.8	0	1	0	0	
September	12	10.8	0	1	0	0	
October	12	10.8	0	1	0	0	
November	24	21.6	0	1	0	0	
December	24	21.6	0	1	0	0	
		* Eq	uals limit if limit is	<= 10			
Months of D	ischarge/yr			12			
Points per each exceedance with 12 months of discharge: 7							
Exceedances 0							
Points					0	0	
Total Num	ber of Points		a served Attion			0	
NOTE: East	accabacaa blaab	d' = = - =					

NOTE: For systems that discharge intermittently to state waters, the points per monthly exceedance for this section shall be based upon a multiplication factor of 12 months divided by the number of months of discharge.

Example: For a wastewater facility discharging only 6 months of the year, the multiplication factor is 12/6 = 2.0

1.2 If any violations occurred, what action was taken to regain compliance?

n/a

Total Points Generated	0
Score (100 - Total Points Generated)	100
Section Grade	Α

Waterloo Wastewater Treatment Facility

Last Updated: Reporting For:

6/6/2017

2016

0

Effluent Quality and Plant Performance (Ammonia - NH3)

1. Effluent Ammonia Results

1.1 Verify the following monthly and weekly average effluent values, exceedances and points for ammonia

Outfall No. 001	Monthly Average NH3	Weekly Average NH3	Effluent Monthly Average	Monthly Permit Limit	Effluent Weekly Average	Effluent Weekly Average	Effluent Weekly Average	Effluent Weekly Average	Weekly Permit Limit
	Limit (mg/L)	Limit (mg/L)	NH3 (mg/L)	Exceed ance				for Week 4	Exceed ance
January	11		.0458333	33 0					
February	11		.0733333	33 0					
March	11		.0786666	57 0					
April	6.9		1.604166	567 0					
May	7.8		.0484615	38 0					
June	7.8		.0442857	14 0					
July	7.8		.0608333	33 0			'		
August	7.8		.0578571	43 0					
September	7.8		.0530769	23 0					
October	11		.0491666	57 0					
November	11		.0614285	71 0					
December	11		.1153846	15 0					
Points per e	ach excee	dance of N	Monthly av	erage:					10
Exceedance	Exceedances, Monthly:								0
Points:								0	
Points per each exceedance of weekly average (when there is no monthly averge):								2.5	
Exceedance	Exceedances, Weekly:								0
Points:									0
Total Num	ber of Po	ints							0

NOTE: Limit exceedances are considered for mothly OR weekly averages but not both. When a monthly average limit exists it will be used to determine exceedances and generate points. This will be true even if a weekly limit also exists. When a weekly average limit exists and a monthly limit does not exist, the weekly limit will be used to determine exceedances and generate points. 1.2 If any violations occurred, what action was taken to regain compliance?

n/a

Total Points Generated	0
Score (100 - Total Points Generated)	100
Section Grade	Α

Waterloo Wastewater Treatment Facility

Last Updated: Reporting For:

6/6/2017

2016

0

Effluent Quality and Plant Performance (Phosphorus)

1. Effluent Phosphorus Results

1.1 Verify the following monthly average effluent values, exceedances, and points for Phosphorus

Outfall No. 001	Monthly Average	Effluent Monthly	Months of	Permit Limit
	phosphorus Limit	Average phosphorus	Discharge with a	Exceedance
	(mg/L)	(mg/L)	Limit	
January	1	0.6	1	0
February	1	0.4	1	0
March	1	0.8	1	0
April	1	0.7	1	0
May	1	0.6	1	0
June	1	1.0	1	0
July	1	0.4	1	0
August	1	0.9	1	0
September	1	0.6	1	0
October	1	0.8	1	0
November	1	0.2	1	0
December	1	0.3	1	0
Months of Dischar	ge/yr		12	
Points per each	exceedance with 1	2 months of dischar	ge:	10
Exceedances				0
Total Number of	Points			0

NOTE: For systems that discharge intermittently to waters of the state, the points per monthly exceedance for this section shall be based upon a multiplication factor of 12 months divided by the number of months of discharge.

Example: For a wastewater facility discharging only 6 months of the year, the multiplication factor is 12/6 = 2.0

1.2 If any violations occurred, what action was taken to regain compliance?

n/a

Total Points Generated	0
Score (100 - Total Points Generated)	100
Section Grade	Α

Waterloo Wastewater Treatment Facility

Last Updated: Reporting For:

6/6/2017

2016

Biosolids Quality and Management

1	Biosolids Use/Disposal 1 How did you use or dispose of your biosolids? (Check all that apply)	
	Land applied under your permit	
	☐ Publicly Distributed Exceptional Quality Biosolids	
	☑ Hauled to another permitted facility	
	☐ Landfilled	
	□ Incinerated	
_	□ Other	
-	NOTE: If you did not remove biosolids from your system, please describe your system type such	
	as lagoons, reed beds, recirculating sand filters, etc.	
	1.1.1 If you checked Other, please describe:	:
6.	Biosolids Storage	
	.1 How many days of actual, current biosolids storage capacity did your wastewater treatment	
	acility have either on-site or off-site?	
	>= 180 days (0 Points)	
	2 150 - 179 days (10 Points)	
	20 - 149 days (20 Points)	
	90 - 119 days (30 Points)	0
	o < 90 days (40 Points)	
	O N/A (0 Points)	
6	.2 If you checked N/A above, explain why.	
7.	Issues	
7	.1 Describe any outstanding biosolids issues with treatment, use or overall management:	
	none	

Total Points Generated	0
Score (100 - Total Points Generated)	100
Section Grade	Α

Waterloo Wastewater Treatment Facility

Last Updated: Reporting For:

6/6/2017

2016

Staffing and Preventative Maintenance (All Treatment Plants)

1. Plant Staffing	
1.1 Was your wastewater treatment plant adequately staffed last year?	
• Yes	
O No	
If No, please explain:	
Could use more help/staff for:	
1.2 Did your wastewater staff have adequate time to properly operate and maintain the plant and	
fulfill all wastewater management tasks including recordkeeping?	
• Yes	
o No	
If No, please explain:	
2. Duan adabi a Maintaga a	┼
2. Preventative Maintenance2.1 Did your plant have a documented AND implemented plan for preventative maintenance on	
major equipment items?	
• Yes (Continue with question 2)	
o No (40 points)	
If No, please explain, then go to question 3:	
They preude explain, even go to question 5.	
2.2 Did this preventative maintenance program depict frequency of intervals, types of lubrication,	
and other tasks necessary for each piece of equipment? ◆ Yes	0
o No (10 points)	١
2.3 Were these preventative maintenance tasks, as well as major equipment repairs, recorded and filed so future maintenance problems can be assessed properly?	
Yes	
o Paper file system	
o Computer system	
Both paper and computer system	
No (10 points)	
3. O&M Manual	+-
3.1 Does your plant have a detailed O&M and Manufacturer Equipment Manuals that can be used	
as a reference when needed?	
• Yes	
o No	
4. Overall Maintenance /Repairs	
4.1 Rate the overall maintenance of your wastewater plant.	
o Excellent	
Very good	
○ Good	
o Fair	
o Poor	
Describe your rating:	
replaced pumps when bad	

Waterloo Wastewater Treatment Facility	Last Updated:	Reporting For:
	6/6/2017	2016

Total Points Generated	0
Score (100 - Total Points Generated)	100
Section Grade	Α

Waterloo Wastewater Treatment Facility

Last Updated: Reporting For:

6/6/2017

2016

Operator Certification and Education

Jperator	Certification and Educa	LIOH				
	•	n-charge during the	report year?			
Name:	o pomes,					0
	MOTHY D SULLIVAN					١
Certificat						
oci tiirea	33031					
2 Cortifica	ation Requirements			<u></u>		
2.1 In acc and subcl	cordance with Chapter NR 114.50 ass(es) were required for the opt plant and what level and subcla	erator-in-charge (O	IC) to operat	e the waste	water	
Sub	SubClass Description	WWTP		OIC		
Class		Advanced	OIT	Basic	Advanced	
A1	Suspended Growth Processes	X			X	
A2	Attached Growth Processes					
А3	Recirculating Media Filters					
A4	Ponds, Lagoons and Natural					
A5	Anaerobic Treatment Of Liquid			*		ŀ
В	Solids Separation	X			X	
С	Biological Solids/Sludges	X			X	0
Р	Total Phosphorus	X			X	·
N	Total Nitrogen					
D	Disinfection	X			X	
L	Laboratory	X			X	
U	Unique Treatment Systems					
SS	Sanitary Sewage Collection	X	NA	NA	T NA	1
3.1 In the to ensure of the foll \(\text{\texi{\texi{\texi{\texi{\texi{\texi}\text{\texi{\texi{\texi}\tint{\texi{\texi{\texi{\texi{\texi{\texi{\texi{\texi{\texi}	tion Planning event of the loss of your design the continued proper operation owing options (check all that approper additional certified operations and the certified rangement with another communication on staff who has an operatified within one year sultant to serve as your certified of the above (20 points) of the above" is selected, please	and maintenance or oly)? tors on staff operator nity with a certified tor-in-training certified operator	f the plant th operator	at includes o	one or more	o
4. Continu	ing Education Credits					

Waterloo Wastewater Treatment Facility

Last Updated: Reporting For:

6/6/2017

2016

4.1 If you had a designated operator-in-charge, was the operator-in-charge earning Continuing Education Credits at the following rates?

OIT and Basic Certification:

- Averaging 6 or more CECs per year.
- Averaging less than 6 CECs per year.

Advanced Certification:

- Averaging 8 or more CECs per year.
- Averaging less than 8 CECs per year.

Total Points Generated	0
Score (100 - Total Points Generated)	100
Section Grade	Α

3.2.4 Additions to Fund (e.g. portion of User Fee,

earned interest, etc.)

Waterloo Wastewater Tre	eatment Facility	Last Updated: Reporting 6/6/2017 2016	
Financial Managemer	nt		
Provider of Financial Inf Name:			
Telephone:	Joy Bisco 920-478-2260	(XXX) XXX-XXXX	
E-Mail Address (optional):	jbisco@wppienergy.org		
2. Treatment Works Opera 2.1 Are User Charges or of treatment plant AND/OR of Yes (0 points) O No (40 points) If No, please explain:	other revenues sufficient to cover C	&M expenses for your wastewater	
Year: 2016 0-2 years ago (0 points 0 3 or more years ago (2 0 N/A (private facility) 2.3 Did you have a specia	al account (e.g., CWFP required segule for repairing or replacing equipm	rce(s) last reviewed and/or revised? regated Replacement Fund, etc.) or nent for your wastewater treatment	0
Yes (0 points)No (40 points)	UBLIC MUNICIPAL FACILITIES SHA	LL COMPLETE OLIECTION 23	
3. Equipment Replacement 3.1 When was the Equipm Year: 2016 1-2 years ago (0 points 0 3 or more years ago (2 0 N/A If N/A, please explain: 3.2 Equipment Replacement 3.2.1 Ending Balance R 3.2.2 Adjustments - if new	ent Fund Activity eported on Last Year's CMAR cessary (e.g. earned interest, al of excess funds, increase all, etc.)		

55,000.00

Number of Municipally Owned Pump/Lift Stations:

Vaterloo Wastewater Treatment Facility	Last Updated 6/6/2017	i: Reporting For 2016
3.2.5 Subtractions from Fund (e.g., equipment replacement, major repairs - use description box 3.2.6.1 below*) - \$	0.	00
3.2.6 Ending Balance as of December 31st for CMAR Reporting Year \$	813,013.	01
All Sources: This ending balance should include all Equipment Replacement Funds whether held in a bank account(s), certificate(s) of deposit, etc.		
3.2.6.1 Indicate adjustments, equipment purchases, and/or major repa	irs from 3.2.5 a	bove.
3.3 What amount should be in your Replacement Fund? \$ 800 Please note: If you had a CWFP loan, this amount was originally based	0,000.00	o
instructions and an example can be found by clicking the SectionInstru header in the left-side menu. 3.3.1 Is the December 31 Ending Balance in your Replacement Fund ab greater than the amount that should be in it (#3.3)? • Yes • No If No, please explain. 4. Future Planning 4.1 During the next ten years, will you be involved in formal planning for or new construction of your treatment facility or collection system?	oove, (#3.2.6) e	qual to, or
 Yes - If Yes, please provide major project information, if not already No 	listed below.	
Project Description #	1 1	Approximate Construction Year
1 STH 19 (eastern most bridge west to rail bridge) reconstruct sewer,water,lighting,streetscape.	1,292,166	2017
2 Mill St. (STH 89 north to terminus) Reconstruct sewer,.	150.000	2018
3 Adams St. (Leschinger St north to STH 89 Road Resurface slip line sewer.	150,000	2019
4 W. Porter St (STH 89 West to Minnetonka) Reconstruct sewer,,.	91,000	2017
5 Phosphorus upgrade in future		
5. Financial Management General Comments		
ENERGY EFFICIENCY AND USE		
6. Collection System 6.1 Energy Usage 6.1.1 Enter the monthly energy usage from the different energy sources COLLECTION SYSTEM PUMPAGE: Total Power Consumed	::	

(kWh)

Electricity Consumed Natural Gas Consumed

(therms)

Waterloo Wastewater Treatment Facility

Last Updated: Reporting For:

6/6/2017

2016

	3,133			
January	3,133	i e		
February	2,674			
March	2,321			
April	1,868			
May	1,635			
June	1,509	, , , , , , , , , , , , , , , , , , , ,		
July	1,492			
August	1,402			
eptember	1,286			
October	1,554			
November	2,053			
December	1,790			
Total	22,717	0		
Average	1,893	0		
.2.1 Indicate □ Comminuti □ Extended S ☑ Flow Meter	on or Screening Shaft Pumps ing and Recording		lift stations (Check all th	at apply
2.1 Indicate ☐ Comminuti ☐ Extended S ☐ Flow Meter ☐ Pneumatic ☐ SCADA Sys ☐ Self-Primir ☐ Submersib ☐ Variable Sp	ated Processes and Equi equipment and practice on or Screening Shaft Pumps ing and Recording Pumping stem ig Pumps le Pumps		lift stations (Check all th	at apply
2.1 Indicate Comminuti Extended S Flow Meter Pneumatic SCADA Sys Self-Primin Submersib Variable Sp Other:	ated Processes and Equi equipment and practice on or Screening Shaft Pumps ing and Recording Pumping stem ig Pumps le Pumps peed Drives		lift stations (Check all th	at apply
2.1 Indicate ☐ Comminuti ☐ Extended S ☐ Flow Meter ☐ Pneumatic ☐ SCADA Sys ☐ Self-Primir ☐ Submersib ☐ Variable Sp	ated Processes and Equi equipment and practice on or Screening Shaft Pumps ing and Recording Pumping stem ig Pumps le Pumps peed Drives		lift stations (Check all th	at apply
2.1 Indicate Comminuti Extended S Flow Meter Pneumatic SCADA Sys Self-Primin Submersib Variable Sp Other:	ated Processes and Equi equipment and practice on or Screening Shaft Pumps ing and Recording Pumping stem ig Pumps le Pumps beed Drives	es utilized at your pump,		at apply
2.1 Indicate Comminuti Extended S Flow Meter Pneumatic SCADA Sys Self-Primin Submersib Variable Sp Other:	ated Processes and Equi equipment and practice on or Screening Shaft Pumps ing and Recording Pumping stem ig Pumps le Pumps peed Drives	es utilized at your pump,		at apply
2.1 Indicate Comminuti Extended S Flow Meter Pneumatic SCADA Sys Self-Primin Submersib Variable Sp Other: 3.2.2 Commer	ated Processes and Equi equipment and practice on or Screening Shaft Pumps ing and Recording Pumping stem ig Pumps le Pumps beed Drives	es utilized at your pump,		at apply
2.1 Indicate Comminuti Extended S Flow Meter Pneumatic SCADA Sys Self-Primin Submersib Variable Sp Other: 3.2.2 Commer No Yes	ated Processes and Equi equipment and practice on or Screening Shaft Pumps ing and Recording Pumping stem ig Pumps le Pumps beed Drives	es utilized at your pump,		at apply
2.1 Indicate Comminuti Extended S Flow Meter Pneumatic SCADA Sys Self-Primin Submersib Variable Sp Other: 3.2.2 Commer	ated Processes and Equi equipment and practice on or Screening Shaft Pumps ing and Recording Pumping stem ig Pumps le Pumps beed Drives	es utilized at your pump,		at apply
2.1 Indicate Comminuti Extended S Flow Meter Pneumatic SCADA Sys Self-Primin Submersib Variable Sp Other: 3.2.2 Commer No Yes Year:	ated Processes and Equi equipment and practice on or Screening Shaft Pumps ing and Recording Pumping stem ig Pumps le Pumps beed Drives	es utilized at your pump,		at apply
2.1 Indicate Comminuti Extended S Flow Meter Pneumatic SCADA Sys Self-Primin Submersib Variable Sp Other: 3.2.2 Commer No Yes	ated Processes and Equi equipment and practice on or Screening Shaft Pumps ing and Recording Pumping stem ig Pumps le Pumps beed Drives	es utilized at your pump,		at apply
2.1 Indicate Comminuti Extended S Flow Meter Pneumatic SCADA Sys Self-Primin Submersib Variable Sp Other: 3.2.2 Commer No Yes Year:	ated Processes and Equi equipment and practice on or Screening Shaft Pumps ing and Recording Pumping stem ig Pumps le Pumps beed Drives	es utilized at your pump,		at apply

Waterloo Wastewater Treatment Facility

Last Updated: Reporting For:

6/6/2017

2016

6.4	Future	Energy	Related	Eaui	pment
~ · ·			i value a	q a :	P111C11C

6.4.1 What energy efficient equipment or practices do you have planned for the future for your pump/lift stations?

2

- 7. Treatment Facility
- 7.1 Energy Usage
- 7.1.1 Enter the monthly energy usage from the different energy sources:

TREATMENT PLANT: Total Power Consumed/Month

	Electricity Consumed (kWh)	Total Influent Flow (MG)	Electricity Consumed/ Flow (kWh/MG)	Total Influent BOD (1000 lbs)	Electricity Consumed/ Total Influent BOD (kWh/1000lbs)	Natural Gas Consumed (therms)
January	48,818	12.94	3,773	38.81	1,258	1,771
February	47,869	11.15	4,293	38.83	1,233	1,356
March	54,326	14.58	3,726	40.86	1,330	825
April	53,938	14.56	3,705	36.90	1,462	717
May	61,922	13.06	4,741	40.89	1,514	217
June	61,555	12.32	4,996	39.09	1,575	7
July	58,975	12.05	4,894	36.21	1,629	0
August	56,566	12.63	4,479	48.76	1,160	0
September	50,810	13.13	3,870	38.43	1,322	0
October	54,913	15.64	3,511	38.22	1,437	8
November	52,342	13.37	3,915	34.71	1,508	314
December	50,430	13.79	3,657	40.18	1,255	1,288
Total	652,464	159.22		471.89		6,503
Average	54,372	13.27	4,130	39.32	1,390	723

7.1.2 Comments:

7.2	Energy	Related	Processes	and	Equipment
-----	--------	---------	-----------	-----	-----------

- 7.2.1 Indicate equipment and practices utilized at your treatment facility (Check all that apply):
- ☐ Aerobic Digestion
- ☑ Anaerobic Digestion
- ☑ Biological Phosphorus Removal
- ☐ Coarse Bubble Diffusers
- ☑ Dissolved O2 Monitoring and Aeration Control
- ☐ Effluent Pumping
- ☑ Fine Bubble Diffusers
- ☑ Mechanical Sludge Processing
- ☐ Nitrification
- ☑ SCADA System
- ☑ UV Disinfection
- ☑ Variable Speed Drives
- ☐ Other:

Waterloo Wastewater Treatment Facility Last Updated: Reporting For: 6/6/2017 2016 7.2.2 Comments: 7.3 Future Energy Related Equipment 7.3.1 What energy efficient equipment or practices do you have planned for the future for your treatment facility? new led lights 8. Biogas Generation 8.1 Do you generate/produce biogas at your facility? No o Yes If Yes, how is the biogas used (Check all that apply): ☐ Flared Off ☐ Building Heat ☐ Process Heat ☐ Generate Electricity ☐ Other: 9. Energy Efficiency Study 9.1 Has an Energy Study been performed for your treatment facility? o No Yes ☐ Entire facility Year: By Whom: Describe and Comment: ☑ Part of the facility Year: 2017 By Whom: cory nuly Describe and Comment: lighting

Waterloo Wastewater Treatment Facility	Last Updated: 6/6/2017	Reporting For: 2016

Total Points Generated	0
Score (100 - Total Points Generated)	100
Section Grade	Α

Compliance Maintenance Annual Report

Waterloo Wastewater Treatment Facility

6/6/2017

Last Updated: Reporting For:

2017 **2016**

Sanitary Sewer Collection Systems

 Capacity, Management, Operation, and Maintenance (CMOM) Program
1.1 Do you have a CMOM program that is being implemented?
• Yes
O No
If No, explain:
1.2 Do you have a CMOM program that contains all the applicable components and items
according to Wisc. Adm Code NR 210.23 (4)?
• Yes
o No (30 points)
O N/A
If No or N/A, explain:
1.3 Does your CMOM program contain the following components and items? (check the
components and items that apply)
☐ Goals [NR 210.23 (4)(a)]
Describe the major goals you had for your collection system last year:
clean system more regular, repair or replace system when funding is available.
Did you accomplish them?
• Yes
o No
If No, explain:
☐ Organization [NR 210.23 (4) (b)]
Does this chapter of your CMOM include:
$oxed{\boxtimes}$ Organizational structure and positions (eg. organizational chart and position descriptions)
☐ Internal and external lines of communication responsibilities
Person(s) responsible for reporting overflow events to the department and the public
Legal Authority [NR 210.23 (4) (c)]
What is the legally binding document that regulates the use of your sewer system?
If you have a Sewer Use Ordinance or other similar document, when was it last reviewed and revised? (MM/DD/YYYY) 6-28-2007
Does your sewer use ordinance or other legally binding document address the following: ☐ Private property inflow and infiltration
☐ New sewer and building sewer design, construction, installation, testing and inspection
☐ Rehabilitated sewer and lift station installation, testing and inspection
Sewage flows satellite system and large private users are monitored and controlled, as
necessary
☑ Fat, oil and grease control
☐ Enforcement procedures for sewer use non-compliance
☐ Operation and Maintenance [NR 210.23 (4) (d)]
Does your operation and maintenance program and equipment include the following:
☐ Equipment and replacement part inventories
☐ Up-to-date sewer system map
☐A management system (computer database and/or file system) for collection system information for O&M activities, investigation and rehabilitation
mornation for own activities, investigation and renabilitation

Compliance Maintenance Annual Report Waterloo Wastewater Treatment Facility

A description of routine operation and maintenance activities (see question 2 below) Capacity assessment program Basement back assessment and correction Regular O&M training Design and Performance Provisions [NR 210.23 (4) (e)] What standards and procedures are established for the design, construction, and inspection of the sewer collection system, including building sewers and interceptor sewers on private property? State Plumbing Code, DNR NR 110 Standards and/or local Municipal Code Requirements Construction, Inspection, and Testing Others: Overflow Emergency Response Plan [NR 210.23 (4) (f)] Does your emergency response capability include: Responsible personnel communication procedures Response order, timing and clean-up Public notification protocols Training Emergency operation protocols and implementation procedures Annual Self-Auditing of your CMOM Program [NR 210.23 (5)] Special Studies Last Year (check only those that apply): Infiltration/Inflow (171) Analysis Sewer System Evaluation Survey (SSES) Sewer Evaluation and Capacity Managment Plan (SECAP) Lift Station Evaluation Report Others: Did your sanitary sewer collection system maintenance program include the following maintenance activities? Complete all that apply and indicate the amount maintained. Cleaning % of system/year % of system/year Smoke testing % of system/year % of system/year Smoke testing % of system/year % of system/year Smoke testing % of system/year % of syste	waterioo wastewater Tre	atment racinty		6/6/2017	2016
Does your emergency response capability include: Responsible personnel communication procedures Response order, timing and clean-up Public notification protocols Training Emergency operation protocols and implementation procedures Annual Self-Auditing of your CMOM Program [NR 210.23 (5)] Special Studies Last Year (check only those that apply): Infiltration/Inflow (I/I) Analysis Sewer System Evaluation Survey (SSES) Sewer Evaluation and Capacity Managment Plan (SECAP) Lift Station Evaluation Report Others: 2. Operation and Maintenance 2.1 Did your sanitary sewer collection system maintenance program include the following maintenance activities? Complete all that apply and indicate the amount maintained. Cleaning Root removal Flow monitoring O % of system/year Flow monitoring O % of system/year Sewer line televising 1.5 % of system/year Manhole inspections Ind % of system/year Lift station 0&M Mainline Mainline 0 % of manholes rehabbed Mainline	☐ Capacity assessment ☐ Basement back asses ☐ Regular O&M training ☐ Design and Performand What standards and product the sewer collection syst property? ☐ State Plumbing Code ☐ Construction, Inspect	program ssment and correction ce Provisions [NR 210.2 cedures are established em, including building , DNR NR 110 Standar	23 (4) (e)] d for the design, constructi sewers and interceptor sev	on, and inspection wers on private	
☐ Emergency operation protocols and implementation procedures ☐ Annual Self-Auditing of your CMOM Program [NR 210.23 (5)] ☐ Special Studies Last Year (check only those that apply): ☐ Infiltration/Inflow (I/I) Analysis ☐ Sewer System Evaluation Survey (SSES) ☐ Sewer Evaluation and Capacity Managment Plan (SECAP) ☐ Lift Station Evaluation Report ☐ Others: 2. Operation and Maintenance 2.1 Did your sanitary sewer collection system maintenance program include the following maintenance activities? Complete all that apply and indicate the amount maintained. Cleaning Root removal % of system/year Flow monitoring % of system/year Smoke testing % of system/year Sewer line televising 1.5 Manhole inspections 10 Lift station O&M 2 # per L.S./year Manhole rehabilitation 1 Manhole rehabilitation 1 Mainline	Does your emergency re ☑ Responsible personne ☐ Response order, timi ☑ Public notification pro	sponse capability inclued communication processing and clean-up	de:	Make and a	0
2.1 Did your sanitary sewer collection system maintenance program include the following maintenance activities? Complete all that apply and indicate the amount maintained. Cleaning 8 % of system/year Root removal 9 % of system/year Flow monitoring 0 % of system/year Smoke testing 0 % of system/year Sewer line televising 1.5 % of system/year Manhole inspections 10 % of system/year Lift station O&M 2 # per L.S./year Manhole rehabilitation 1 % of manholes rehabbed Mainline	☐ Emergency operation ☐ Annual Self-Auditing of ☐ Special Studies Last Ye ☐ Infiltration/Inflow (I/ ☐ Sewer System Evaluation and ☐ Lift Station Evaluatio	your CMOM Program ear (check only those that I) Analysis eation Survey (SSES) d Capacity Managment	[NR 210.23 (5)] hat apply):		
televising 1.5 % of system/year Manhole inspections 10 % of system/year Lift station O&M 2 # per L.S./year Manhole rehabilitation 1 % of manholes rehabbed Mainline	2.1 Did your sanitary sew maintenance activities? Concluded Cleaning Root removal Flow monitoring Smoke testing	er collection system m emp <u>lete all that apply a</u>	and indicate the amount ma % of system/year % of system/year % of system/year	e the following aintained.	
Manhole rehabilitation 1 % of manholes rehabbed Mainline	televising Manhole inspections		% of system/year		
1) ECOLORUM CLUB (Manhole rehabilitation	1		d.	
Private sewer inspections 0 % of system/year Private sewer I/I company 0 % of private services	Private sewer inspections Private sewer I/I		% of system/year		

Compliance Maintenance Annual Report

Waterloo Wastewater Treatment Facility

	6/	6/2017	2016
River or water			
crossings	0 % of pipe crossings evaluated		
Please include addition	nal comments about your sanitary sewer collection syste	em below:	
	rs ng collection system and flow information for the past ye Total actual amount of precipitation last year in inches	ear.	
35.9 A	annual average precipitation (for your location)		
13.5 N	files of sanitary sewer		
4 N	lumber of lift stations		
0 1	lumber of lift station failures		• •
0 1	lumber of sewer pipe failures		
	lumber of basement backup occurrences		
	lumber of complaints		
	verage daily flow in MGD (if available)		
	Peak monthly flow in MGD (if available)		
	Peak hourly flow in MGD (if available)		
3.2 Performance ratios	· · · · · · · · · · · · · · · · · · ·		
	ift station failures (failures/year)		
0.00	Sewer pipe failures (pipe failures/sewer mile/yr)		
0.00	Sanitary sewer overflows (number/sewer mile/yr)		
0.22 E	Basement backups (number/sewer mile)		
0.22	Complaints (number/sewer mile)		
36.0 P	Peaking factor ratio (Peak Monthly:Annual Daily Avg)		
0.1 P	Peaking factor ratio (Peak Hourly:Annual Daily Avg)		
4. Overflows			
LIST OF SANITARY S	EWER (SSO) AND TREATMENT FACILITY (TFO) OFERFLO	WS REPORTED	, **
Date	Location Cause	e Estim Volume	11
	None reported		
** If there were any SS	Os or TFOs that are not listed above, please contact the	DNR and stop	work
on this section until cor			
5. Infiltration / Inflow (I			
O Yes	ow (I/I) significant in your community last year?		
• No			
If Yes, please describe	3:		
5.2 Has infiltration/inflo	ow and resultant high flows affected performance or crea	ated problems i	n
your collection system,	lift stations, or treatment plant at any time in the past y	/ear?	
o Yes ● No			
If Yes, please describe			

Last Updated: Reporting For:

Compliance Maintenance Annual Report

when redoing the road we replace the sewer lines.

none

Waterloo Wastewater Treatment Facility Last Updated: Reporting For: 6/6/2017 2016 5.3 Explain any infiltration/inflow (I/I) changes this year from previous years:

Total Points Generated	0
Score (100 - Total Points Generated)	100
Section Grade	Δ

5.4 What is being done to address infiltration/inflow in your collection system?



136 North Monroe Street Waterloo, WI 53594 Phone: (920) 478-3025 Fax: (920) 478-2021 www.waterloowi.us

RESOLUTION #2017-27

Facilitating Economic Development And Job Creation At The North Terminus Of Commercial Avenue - Authorizing The Acquisition Of 15.02 Acres From Larry Waldo; A Development Agreement With HIEP LLC; And Directing The Submittal Of A Transportation Economic Assistance (TEA) Grant Application To The Wisconsin Department Of Transportation

The Common Council of the City of Waterloo, Wisconsin does hereby resolve as follows:

WHEREAS, the City of Waterloo Common Council seek to promote economic development and job creation in a healthy and sustainable manner, and;

WHEREAS, Dr. Chris Salm, Dr. Mark Cook, Dr. Carrie Cook, Dr. Jordan Sand, Mark Salm and Dr. Donald Burge of HIEP LLC in conjunction with Ab E Discovery seeks to build a 25,000 sq. ft. production facility on 15.02 acres of land at the northern terminus of Commercial Avenue to produce an antibiotic free animal food additive that promotes natural immune function in animal agriculture.

THEREFORE, the City Council approves the following:

1. It authorizes the City Attorney and Clerk/Treasurer to finalize all necessary documents to acquire 15.02 acres of land at the northern terminus of Commercial Avenue for the sum of \$261,003.

LAND	ACRES	PRICE/ACRE	TOTAL
Outside Meander Line	13.737	19,000	\$261,003.00
Inside Meander Line ***	1.283	0	\$0.00
TRANSACTION AMOUNT	15.020		\$261,003.00

- It agrees to enter into a development agreement with HIEP LLC as presented on this night and directs the Mayor, City Attorney and Clerk/Treasurer to take all necessary actions to execute and implement the agreement.
- It directs the Clerk/Treasurer to submit a Transportation Economic Assistance (TEA) grant application
 do defer expense relating to the extension of Commercial Avenue as called for in the development
 agreement.

PASSED AND ADOPTED this 15th day of June 2017.

	City of Waterloo
	Signed:
	Robert H. Thompson, Mayor
Attest:	
	-
Morton J. Hansen	
Clerk/Treasurer	

SPONSOR(S) – Mayor & Clerk/Treasurer FISCAL NOTE – All expenses and new tax increment will occur in Tax Incremental Finance District #3



136 NORTH MONROE STREET, WATERLOO, WISCONSIN 53594-1198

Phone: (920) 478-3025 Fax: (920) 478-2021

E-Mail: cityhall@waterloowi.us Website: www.waterloowi.us

RESOLUTION #2017-24

Amendment Two To The Idle Industrial Sites Redevelopment Grant Agreement Between The Wisconsin Economic Development Corporation And The City of Waterloo

The Common Council of the City of Waterloo, Wisconsin does hereby resolve as follows:

WHEREAS, the City of Waterloo on February 20, 2014 entered into a grant agreement with the Wisconsin Economic Development Corporation agreeing to accept a \$584,000 grant for redevelopment of the former RR Donnelley properties, and;

WHEREAS, the City of Waterloo seeks to extend out the date for eligible project costs and seeks to align remaining and prior expenditures to maximize local job creation opportunities in our community, and;

WHEREAS, Craig Ellsworth of Rediscoved LLC is seeking assistance to bring about the creation of full-time, family supporting jobs at 575 West Madison Street working with Ascend, a growing Waterloo company.

NOW, THEREFORE BE IT RESOLVED, that the Common Council approves amendment two as presented on this night and directs the Mayor and Clerk/Treasurer to execute all necessary documents.

ADOPTED this 15th day of June, 2017.

	City of Waterloo
	Signed:
	Robert H. Thompson
	Mayor
Attest:	,
Morton I Hansen	

FISCAL NOTES:

City Clerk/Treasurer

- Revenue and expenditures take place in TID #2 fund. Approximately \$115,000 of the awarded grant remains to be spent this calendar year. Lead project are: (1) Removal of remaining concrete bridge support pylon in Maunesha River at 575 West Madison Street. (2) Supporting/funding additional interior build-out at 575 West Madison Street tied to job creation at Ascend Company.



Waterloo Technology Center

2017 Ascend Software Expansion



Ascend History At Waterloo Technology Center

Ascend was the first major job producing tenant to occupy the newly remodeled space at the Waterloo Technology Center. Our TIF agreement called for approximately 15 jobs added on site over a 3 – 5 year period. **Actual job creation began in 2013 at over 20 and is now almost 50**. At the present time Ascend continues to lease approximately 10,000 SF of first floor space. Originally, as shown in the picture below, there was slack space for them to continue to grow. A visit to the site now will confirm that space is fully occupied. Their next job creation effort will require leasing additional space.



New Job Creation

Trek corporate uses Waterloo Technology Center for large group meetings. This provides addition Waterloo community exposure to outside suppliers and corporate partners from around the world.

Ascend has 6 new jobs coming on line in the immediate future. Making the new space cost effective for them to use is of the utmost importance. Modern business practice results in extremely efficient use of office space due to flex hours and work from home arrangements. Grant funds allow us to keep the lease cost down, resulting in more jobs on site and being brought to the community sooner.

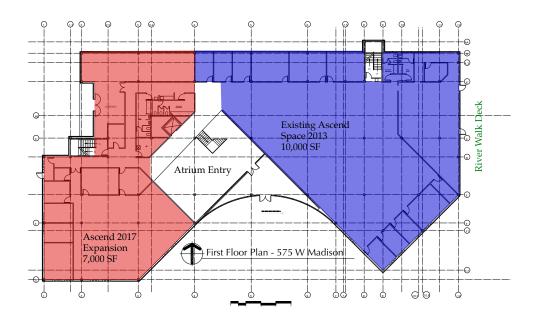
Ascend is projecting between 25 - 30 additional jobs over a 12 month period directly related to a specific software service expansion now underway with their existing client base.

The jobs are in the area of financial technology and are high paying jobs considering the local averages. However, these individuals no doubt will be interested in affordable nice housing close to work. Most bike and want to bike all the time making Waterloo an ideal community for them to live in as well as work in.

Project Features

The project will consist of fully updating the existing first floor remaining space as well as the atrium finishes. In the original Ascend build out we installed fully autonomous high efficiency HAVC systems into their space. The new expansion will include the same HVAC full upgrade. Additionally, lighting will be modernized. We are presently seeking proposals to embark on the engineering required to participate in the PACE program with the intention of making this project as highly energy efficient as possible.

The old finishes and features in these spaces need to be upgraded to modern standards. For instance, in the original Ascend space, we changed out all of the carpeting that cost over \$35,000 by itself. Installation of borrowed light windows allowed natural lighting deep into the interior space. These and other features will be installed in the new space.



Project Investments

Over \$650,000 of private funds has been invested so far into the building improvements and operations since 2013. The original Ascend build out was \$250,000 alone. The 2017 project will be even more aggressive because of additional state of the art energy efficient and HVAC improvements. The Atrium finishes will also be aggressive to make it a beautiful impressive modern looking space once again.

All new wall and floor finishes will be installed and office spaces will be redefined. There will be a need to address the inadequate natural lighting on the west end of the building by augmenting the existing windows. Anticipated project budget will be at least as much as the original build out of \$250,000.

AMENDMENT TWO

TO THE

IDLE INDUSTRIAL SITES REDEVELOPMENT GRANT AGREEMENT BETWEEN THE

WISCONSIN ECONOMIC DEVELOPMENT CORPORATION

AND

CITY OF WATERLOO

The Wisconsin Economic Development Corporation ("WEDC") and City of Waterloo ("Recipient") agree to amend the above referenced Agreement as follows:

- 1. On page 1 of the Agreement, Section 1. (d) delete "March 31, 2017" and replace with "March 31, 2018".
- 2. On page 2 of the Agreement, Section 3 (f) delete "March 31, 2017" and replace with "March 31, 2018".
- 3. On page 3 of the Agreement, Section 3 (f) delete the Project Budget in its entirety and replace with the following Budget Table;

CODES	Eligible Project Costs		SOURCES		
CODES		IDLE SITES GRANT	Municipal Expenditure (Project Period)	Developer Equity	TOTAL
0110	Acquisition		\$36,235		\$36,235
0385	Renovation/Demolition	\$422,090		\$6,347,400	\$6,769,490
0415	Public Infrastructure	\$161,910	\$161,910		
	TOTAL	\$584,000	\$36,235	\$6,347,400	\$6,967,635

^{*}Developer Equity: Movin Out residential development @ \$1,309,400 (current assessed value) and Hawthorn & Stone assisted living facility and companion apartment @ \$5,038,000 (2017 construction)

- 4. On page 3 of the Agreement, Section 4. (a) delete "Amended Exhibit A, Request for WEDC Payment" and replace with "Amended Exhibit A-1, Request for WEDC Payment".
- 5. On page 4 of the Agreement, Section 5 (a) delete "March 31, 2017" and replace with "March 31, 2018".
- 6. On page 4 of the Agreement, Section 5 (b) delete "March 31, 2017" and replace with "March 31, 2018".

7. On page 4 of the Agreement, Section 5 (c) Schedule of Reporting delete in its entirety and replace with the following Reporting Table;

PERIOD COVERED	DOCUMENTATION	DUE DATE
See Paragraph 6 Below	Schedule of Expenditures	See Paragraph 6 Below
1/16/2014 - 6/30/2014	Semi-Annual Performance Report	7/31/2014
7/01/2014 — 12/31/2014	Semi-Annual Performance Report	01/31/2015
1/01/2015 - 6/30/2015	Semi-Annual Performance Report	7/31/2015
07/01/2015 - 12/31/2015	Semi-Annual Performance Report	01/31/2016
01/01/2016 - 06/30/2016	Semi-Annual Performance Report	7/31/2016
07/01/2016 - 12/31/2016	Semi-Annual Performance Report	01/31/2017
01/01/2017 - 6/30/2017	Semi-Annual Performance Report	07/31/2017
07/01/2017 – 12/31/2017	Semi-Annual Performance Report	01/31/2018
01/01/2018 - 3/31/2018	Semi-Annual Performance Report	04/30/2018
04/01/2018 - 03/31/2019	Annual Performance Report	04/30/2019
04/01/2019 - 03/31/2020	Annual Performance Report	04/30/2020

8. On page 10 and 11 of the Agreement, delete "Amended Exhibit A, Request for WEDC Payment" and replace with "Amended Exhibit A-1, Request for WEDC Payment".

All portions of the original agreement and any previous amendments not amended herein remain unchanged.

WISCONSIN ECONOMIC DEVELOPMENT CORPORATION

By:		
Mark R. Hogan Secretary & CEO	Date	
Secretary & CEO		
·		
OITY OF WATERLOO		
CITY OF WATERLOO		
By:		
Robert Thompson, Mayor	Date	

2017-2019 OPERATOR'S LICENSES

LAST NAME	FIRST NAME	MI	HOUSE #	STREET NAME	CITY	VIOLATIONS	NEW/RENE LICENSE #	EMPLOYER
BAGNESKI	WILLIAM	Α	316	S WASHINGTON ST	WATERLOO		RENEW	STUBBY'S BOWL
BILSKY	KRYSTINA	M	4804	LOIS LN	MADISON		RENEW	LOEDER OIL CO
BLEECKER	ROBERT	W	314	FARGO ST	LAKE MILLS		RENEW	LOEDER OIL CO
BREESE	MARIE	Α	W9511	VEITH RD	WATERLOO		RENEW	KWIK TRIP
BURBACH	KELSEY	R	226	PARKVIEW LN	MARSHALL		RENEW	MADISON STREET PUB
СООК	AMY	Ε	229	S MAIN ST	REESEVILLE		RENEW	KWIK TRIP
DEPONS	MICHELLE	M	1170	LEXINGTON WAY	WATERLOO		RENEW	STUBBY'S BOWL
DIX	WINDY	S	N1749	CTY RD T	WATERLOO		RENEW	LOEDER OIL CO
DORN	DANIELLE	J	217	N MONROE ST	WATERLOO		RENEW	FIREMEN'S PARK
DORN	KAIA	N	N8446	CTY RD O	WATERLOO		RENEW	FIREMEN'S PARK
FALK	COURTNEY	L	250	TAMARACK DR #8	LAKE MILLS		RENEW	KWIK TRIP
FREDRICK	DENNIS	Н	W8178	STR 16/60	LOWELL		RENEW	THE END ZONE
FREY	LAURA	L	W9267	TOWN HALL RD	WATERLOO		RENEW	STUBBY'S BOWL
GINGLES	SARA	L	7538	ST HWY 89	COLUMBUS		RENEW	PIGGLY WIGGLY
GRICE	CARL	Α	202	W MAIN ST	MARSHALL	2012-DISORDERLY CONDUCT	RENEW	LOEDER OIL CO
GRUNEWALD	BRITTANY	L	469	E MADISON ST	WATERLOO		RENEW	MADISON STREET PUB
HABERKORN	GABRIEL	J	559	N MONROE ST	WATERLOO	2001-2004 OWI	RENEW	WATERLOO
HABERMAN	AMANDA	М	523	KNOWLTON ST	WATERLOO	1995-2005 NUMEROUS	RENEW	STUBBY'S BOWL

6/7/2017 Page 1 of 4

LAST NAME	FIRST NAME	MI	HOUSE #	STREET NAME	CITY	VIOLATIONS	NEW/RENE LICENSE#	EMPLOYER
HABERMAN	MICHAEL	J	523	KNOWLTON ST	WATERLOO		RENEW	NONE
HENSLER	JUNE	J	106	LAKEWOOD TER, #2	MARSHALL		RENEW	JIMS CHEESE
HENSLER	SAMANTHA	J	237	BALSAM CT	MARSHALL		RENEW	STUBBY'S BOWL
HOLZHUETER	MICHELLE	L	59	LONDON RD	WATERLOO		RENEW	MADISON STREET PUB
HUBRED	CHAD	М	5400	WHALEN RD	FITCHBURG	1995-DUI	RENEW	MADISON STREET PUB
JACOBSON	NATALYA	I	314	PRAIRIE AVE	LAKE MILLS	5-6 YRS AGO - DUI	RENEW	LOEDER OIL CO
JENSEN	GARY	J	319	FIR LN	MARSHALL		RENEW	VFW
JILES	STACEY	L	546	N MONROE ST	WATERLOO		RENEW	PIGGLY WIGGLY
JURSS	DEAN	Α	134	E MADISON ST	WATERLOO		RENEW	STUBBY'S BOWL
KADEN	SARAH	J	N6696	WOODFIELD LN	LAKE MILLS	2009-OWI, 2007- POSSESSION	RENEW	PIGGLY WIGGLY
KESSENICH- JOHNSON	JACLYN	M	845	HERRON DR	WATERLOO		NEW	MT BAR
KREGER	BETH	Α	N109 1/	COLUMBUS ST	WATERLOO		RENEW	STUBBY'S BOWL
KUNERT	KYLE	J	613	LONG ST	WATERTOWN	2014-DISORDERLY CONDUCT	RENEW	KWIK TRIP
KURT	MEGAN	J	231	HUBBELL ST	MARSHALL		RENEW	KWIK TRIP
LANGFELDT	KATY	Α	1422	GREENWAY RD	MARSHALL		RENEW	MT BAR
LANNOY	BONNIE	J	W12126	LONGVIEW CIR	WATERLOO		RENEW	PIGGLY WIGGLY
LANNOY	PAMELA	J	998	DIX ST	COLUMBUS		RENEW	PIGGLY WIGGLY
LANNOY	TIMOTHY	М	104	AUTUMN LN	MARSHALL	2002-DUI	RENEW	PIGGLY WIGGLY
LAUERSDORF	CAROL	Α	150	HENDRICKS ST	WATERLOO		RENEW	KWIK TRIP

6/7/2017 Page 2 of 4

LAST NAME	FIRST NAME	MI	HOUSE #	STREET NAME	CITY	VIOLATIONS	NEW/RENE	LICENSE #	EMPLOYER
LEISTICO	SARAH	J	336	VAN BUREN ST	WATERLOO		RENEW		MADISON STREET PUB
MATTSON	PAUL	M	401	ANNA ST	WATERLOO		RENEW		VFW POST 6614
MERKES	RACHAEL	L	251	N FAIRFIELD AVE, APT A	JUNEAU		RENEW		MT BAR
MUNDT	BRIAN	С	163	N MONROE ST APT 1	WATERLOO	1990-OWI	RENEW		COACHES ALLEY
PORTER	MARIAN	K	1071	HWY T	MARSHALL		RENEW		COACHES ALLEY
RADLOFF	CHRISTINE	M	202	HENDRICKS ST	WATERLOO		RENEW		KWIK TRIP
RALBOVSKY	TINA	J	W8792	WELLS RD	REESEVILLE		RENEW		PIGGLY WIGGLY
SCHAEFER	BRANDI	L	1210	OAK ST	WATERLOO		RENEW		FIREMEN'S PARK
SCHOEMANN	NANCY	L	400	RIVERSIDE DR	WATERLOO		RENEW		PIGGLY WIGGLY
SCHULTZ	BEVERLY	Α	W11730	TAYLOR	WATERLOO		RENEW		LOEDER OIL CO
SCHULTZ	KIMBERLY	M	307	ANNA ST	WATERLOO		RENEW		PIGGLY WIGGLY
SCHWARTZ	MACKENNA	M	720	KNOWLTON ST, APT A	WATERLOO		RENEW		NONE
SCHWEITZER	KATHRYN	K	W1802	PROVIMI RD	WATERTOWN		RENEW		KWIK TRIP
SMITH	JACKIE	L	290	BROOKSTONE DR	LAKE MILLS	2008-SERVING MINORS	RENEW		MT BAR
SMITH	SHERRI	L	810	HIAWATHA TR	WATERLOO		RENEW		VFW POST 6614
SOLDNER	GLENN	С	261	GOEHL RD	WATERLOO		RENEW		VFW POST 6614
STENBERG	CYNTHIA		1317	OAK ST	WATERLOO		RENEW		STUBBY'S BOWL
STENBERG	KEVIN	D	134	E MADISON ST	WATERLOO		RENEW		STUBBY'S BOWL
STENBERG	THEODORE	J	466	E MADISON ST	WATERLOO		RENEW		STUBBY'S BOWL
SWANSON	DARLENE	W	259	HEMLOCK LN	MARSHALL		RENEW		VFW
THOMAS	WANDA	Α	434	JACKSON ST	WATERLOO		RENEW		JIMS CHEESE

6/7/2017 Page 3 of 4

LAST NAME	FIRST NAME	M	I HOUSE#	STREET NAME	CITY	VIOLATIONS	NEW/RENE	LICENSE #	EMPLOYER
THOMPSON	KAREN	M	209	BEECH RD	WATERLOO		RENEW		NONE
THOMPSON	ROBERT	Н	209	BEECH RD	WATERLOO		RENEW		NONE
TRAVNICK	SANDRA	L	593	MILWAUKEE AVE	WATERLOO		RENEW		LOEDER OIL CO
USELMAN	ASHLEY	M	294	N MONROE ST	WATERLOO		RENEW		LOEDER OIL CO
WADDELL	KEVIN	Α	W7805	HIGHLAND RD	LAKE MILLS		RENEW		LOEDER OIL CO
YERGES	NANCY	Α	1223	CHESTNUT ST	WATERLOO		RENEW		LOEDER OIL CO
YERGES	JACQUELINE	R	1301	OAK ST	WATERLOO		RENEW		KWIK TRIP
ZINK	RILEY	J	W11007	HUBBLETON RD	WATERLOO		RENEW		KWIK TRIP
ZUBKE	JEANNINE	L	207	NORMA DR	WATERTOWN	I	RENEW		KWIK TRIP

6/7/2017 Page 4 of 4