

136 North Monroe Street Waterloo, WI 53594 Phone: (920) 478-3025 Fax: (920) 478-2021 www.waterloowi.us

# A MEETING OF THE WATERLOO COMMUNITY DEVELOPMENT AUTHORITY - AGENDA

Pursuant to Section 19.84 Wisconsin Statutes, notice is hereby given to the public and to the news media, that a public meeting will be held to consider the following:

Date: December 17, 2019

Time: 6:00 p.m.

Location: Municipal Building, 136 North Monroe Street (room to be determined)

- 1. ROLL CALL AND CALL TO ORDER
- 2. MEETING MINUTES APPROVAL: prior unapproved meeting minutes
- 3. CITIZEN INPUT
- 4. UPDATES & REPORTS
  - a. School District Liaison
  - b. Chamber Of Commerce Liaison
  - c. Citizen Engagement/Outreach Help Out Town Waterloo
  - d. Economic Development Plan Implementation Progress
  - e. Financial Reports
    - i. Fund 600 [CDA]; Funds 412, 413 & 414 [Tax Incremental Finance Districts 2, 3 & 4]
  - f. Grant Tracking
  - g. 333 Portland Road, Site Interest List
  - h. Treyburn Farms
  - i. Maunesha Business Center Window Replacements
- 5. UNFINISHED BUSINESS
  - a. 203 East Madison Street, Phase 4
  - b. Prioritization/Strategic Overview
- 6. NEW BUSINESS
- 7. FUTURE AGENDA ITEMS AND ANNOUNCEMENTS
  - a. About Tax Incremental Financing Tax Incremental Finance Districts Review
- 8. ADJOURNMENT

Mo Hansen Clerk/Treasurer

#### **Community Development Authority:**

Stinnett, Lewandowski, Petts, Whitebird, Deegan, Kuhl and Weihert School District Superintendent Brian Henning as School District liaison Posted, Mailed and E-mailed: 12/13/2019

Please note: it is possible that members of and possibly a quorum of members of other governmental bodies of the municipality may be in attendance at the above meeting(s) to gather information. No action will be taken by any governmental body other than that specifically noticed. Also, upon reasonable notice, efforts will be made to accommodate the needs of disabled individuals through appropriate aids and services. For additional information or to request such services please contact the clerk's office at the above location.

# City of Waterloo

# **Economic Development Strategic Plan Implementation Tracking**

12/14/2019 6:53 AM

	JS: Industrial & Commerc	iui		0041/740444770100	110==0	DUAGE (WESS
ITEM	GOAL		ACTION	GOAL/TASK METRICS	NOTES	PHASE / YEAR
IC1	Ready 17 acre industrial site (333 for reuse	Portland Rd)	Pursue funding for remediation of blighted site with focus on future industrial reuse and job creation	Site ready with for reuse 1/1/2018		2016 site research; 2017 remediation; 2018 marketing
	Task	Status	Due Date	Assignee	Notes	
	Acquire Site	Completed		Clerk/Treasurer		
	EPA Site Rediation	Completed	12/1/2017	Clerk/Treasurer		
	Site Demo Funding	Completed	12/1/2017	Clerk/Treasurer		
	Site Demo Contractor Bidding	Completed	6/7/2018	Clerk/Treasurer		
	Site Demo	Completed	6/8/2018	Contractor		
	Close Out Open DNR/EPA Files	Completed	5/1/2019	EPA / DNR contractor		
	Ready 17 acre industrial site (333 Portland Rd) for reuse	Completed	5/1/2019	Clerk/Treasurer		
	Publish Site Reuse RFP	Completed	10/12/2018	Clerk/Treasurer		
	Get eyes on Reuse RFP	In Progress	4/1/2019	Clerk/Treasurer	see site interest list	
	Wetland delineation	Completed	6/15/2019	Clerk/Treasurer	Heartland Ecological	
	Preliminary geotechnical					
	engineering	Completed	6/15/2019	Clerk/Treasurer	SCS Engineering	
	CDA / Council Select Re-use(s)	In Progress	TBD	CDA / City Council		
	Execute Developer Agreement	Not Started	TBD	Clerk/Treasurer / Attorney		

FOCUS: Aesthetics & Infrastructure								
ITEM	GOAL		ACTION	GOAL/TASK METRICS	NOTES	PHASE / YEAR		
AES4	Offer free garden space, surplus produce to food pantry		Re-establish seasonal public community garden space	Make available ten garden plots each March	Approved Concept	?????		
	Task	Status	Due Date	Assignee	Notes			
	No action	Deferred						

FOCL	FOCUS: Communication & Organizational Capacity									
ITEM	GOAL		ACTION	GOAL/TASK METRICS	NOTES	PHASE / YEAR				
ORG1	Engage residents with expanded online presence		Expand social media with focus on new residents	2,000 FB likes by August 2018	As of 4/18 FB likes: City=870; WRT+676; Parks 644	2016-2020				
	Task	Status	Due Date	Assignee	Notes					
	Weekly use of FB	On Going	On-going	Mo, Gabe, Kelli	DP & Library page also exists; all purposefully not coordinated.					
	Promote use of Waterloo Events Button	Maintain or discontinue button??	8/1/2018	Kelli, Mo	6/2019 - Alder Rhynes testing calendar alternatives					
		Concept eliminated by CDA		None	Signage purchased from the School District is in storage					

# City of Waterloo

# **Economic Development Strategic Plan Implementation Tracking**

12/14/2019 6:53 AM

ITEM	GOAL		ACTION	GOAL/TASK METRICS	NOTES	PHASE / YEAR
ORG2	Make available New Resident We	lcome Packet	Annually update digital and printed welcome material	100% of new residents reached by August 2018		2016-2020
	Task	Status	Due Date	Assignee	Notes	
	2017 Packets Assembled &					
	Distributed				Approximately 50	
		Completed	12/31/2017	Library Staff	packets distributed	
	2018 Packets Assembled &				Material from a	1
	Distributed	Completed	12/31/2018	Library Staff	variety of sources	
	2020 Packets Info Assembled &	Valerie				
	Distributed	Deegan				
		leading 2020			Material from a	
		effort	TBD	CDA	variety of sources	

ITEM	GOAL		OAL ACTION (		NOTES	PHASE / YEAR	
PRO2			PROJECT NEIGHBOR - Build digital market area lists for promotional opportunities	12 creative digital/social media outreach efforts		2019-2020	
	Task	Status	Due Date	Assignee	Notes		
					Stressed need for	1	
	Concept review  Completed  Set-up sign-up box  Completed  Assemble public data  Completed 4			Working Group	opt-in		
					Used at elections; utility commission and other	1	
				Clerk/Treasurer	locations'		
			4/10/2018	Clerk/Treasurer	Voters, property owners, dog owners, others		
	Create outreach communications	Completed	4/30/2018	Clerk/Treasurer	Mill / Cleveland contacts; Street Market; Park Events		
	Update data & create outreach communications 2019-2020	In Progress	Scott Quimby programmer pro-bono work in progress	Clerk/Treasurer	Quimby programmer updating data		

ITEM	GOAL		ACTION	GOAL/TASK METRICS	NOTES	PHASE / YEAR
ORG4	Broaden funding sources for economic development capacity		Explore funding options	New support dollars source in		One new funding
				2017, 2018 and 2019		source each year
	Task	Status	Due Date	Assignee	Notes	
	2017 discussions	Completed	12/31/2017	Clerk-Treasurer	No from Junginger Foundation	
	2019 discussions	On-going	revised to 12/1/2019	Clerk-Treasurer	RFP for consulting services REISSUED 10/14/19	
	<u>l</u>	o 808				_

# City of Waterloo

# **Economic Development Strategic Plan Implementation Tracking**

12/14/2019 6:53 AM

FOCUS: Housing							
ITEM	GOAL		ACTION	GOAL/TASK METRICS	NOTES	PHASE / YEAR	
HOU1	Incentivize new home construction		Waive all fees for new home construction	Development agreement(s) with residental builder/developers	Approved Concept	2019-2020	
	Task	Status	Due Date	Assignee	Notes		
	Consider continuing for 2019	Completed	12/31/2018	City Council			
	2018 outreach efforts	Completed	3/31/2018	Sue Moe	Flyer to real estate agents		
	2019-2020 Outreach (Treyburn Farms Project)	On-going	monthly reports	Mayor / Clerk-Treasurer	Selling 19 parcels; need private sector home builders		
				-	•		

ITE	M	GOAL		ACTION	GOAL/TASK METRICS	NOTES	PHASE / YEAR
HC	)U2	mer case investment in improving existing		Market existing programs directly to	10% annual increase in residential		?????
				property owners in targeted areas	projects per permitting application		
		<b>3</b>	0 171	along state highways.			
		Task	Status	Due Date	Assignee	Notes	
		No action	Deferred				

FOCUS: Fostering Entrepreneurial Opportunity								
ITEM	GOAL		ACTION	GOAL/TASK METRICS	NOTES	PHASE / YEAR		
ENT1	husiness		Create a "Doing Business in Waterloo" information set with	500 page views per year	Approved Concept	?????		
			charts describing ease of local development					
	Task	Status	Due Date	Assignee	Notes			
	No action	Not Started						

FOCU	S: 203 East Madison Stre	et Redeve	lopment				
ITEM	GOAL		ACTION	GOAL/TASK METRICS	NOTES	PHASE / YEAR	
2016A	Construct 2015 CDA-CDC concept plan for 203 East Madison Street		Construct concept plan in phases	Riparian area completed by May 1, 2016	Riparian area completed 2017		
	Task	Status	Due Date	Assignee	Notes		
	Contractor riparian area improvements	Completed	1/1/2017	Clerk-Treasurer	need to close out DNR grant for this phase		
		1.	3/15/2019	Public Works Dept.	CDA-CDC votes at Nov 2018 meeting to proceed	2019	
	Seek funding for remaining build- out per approved concept plan	In Progress	Parks Coordinator	(1) Parks Coordinator; (2) Clerk/Treas	Appraisal for purchase of private property north of site in progress	2019	
	Complete site surface improvements per adopted plan	In Progress	Parks Coordinator	(1) Parks Coordinator; (2) Clerk/Treas	private property north of site in progress; Alder Thomas proponent of coordinating asphalt with other muni projects	2020	

CITY OF WATERLOO BALANCE SHEET NOVEMBER 30, 2019

#### 410-TIF DISTRICT 1 FUND

	ASSETS		
410-11100	TREASURER'S CASH	522,147.24	
	TOTAL ASSETS		522,147.24
	LIABILITIES AND EQUITY		
	FUND EQUITY		
410-34300	FUND BALANCE	160,496.41	
	REVENUE OVER(UNDER) EXPENDITURES - YTD	361,650.83	
	TOTAL FUND EQUITY		522,147.24
	TOTAL LIABILITIES AND EQUITY		522,147.24

DETAIL EXPENDITURES WITH COMPARISON TO BUDGET FOR THE 11 MONTHS ENDING NOVEMBER 30, 2019

#### FUND 410 - TIF DISTRICT 1 FUND

		PERIOD ACTUAL	YTD ACTUAL	BUDGET	UNDER(OVER)	% OF
440 44 4444 000	TAXES	00	225 220 20	400,000,00	20 200 00	444.0
410-41-4111-000	TAX INCREMENTS	.00	225,269.60	196,000.00	( 29,269.60)	114.9
	TOTAL TAXES	.00	225,269.60	196,000.00	( 29,269.60)	114.9
	INTERGOVERNMENTAL REVENUE					
410-43-4364-000	STATE AID EXEMPT COMPUTERS	.00	434,656.72	418,239.00	( 16,417.72)	103.9
410-43-4365-000	STATE AID PERSONAL PROPERTY	.00	742.99	.00	( 742.99)	.0
	TOTAL INTERGOVERNMENTAL REVENUE	.00	435,399.71	418,239.00	( 17,160.71)	104.1
	TOTAL FUND REVENUE	.00	660,669.31	614,239.00	( 46,430.31)	107.6

DETAIL EXPENDITURES WITH COMPARISON TO BUDGET FOR THE 11 MONTHS ENDING NOVEMBER 30, 2019

#### FUND 410 - TIF DISTRICT 1 FUND

		PERIOD ACTUAL	YTD ACTUAL	BUDGET	UNDER(OVER)	% OF
	LEGISLATIVE SUPPORT					
410-51-5112-325	LEGIS SUPPORT ANNUAL DOR FEE	.00	.00	150.00	150.00	.0
	TOTAL LEGISLATIVE SUPPORT	.00	.00	150.00	150.00	.0
	CLERK					
410-51-5142-110	CLERK SALARY/CLERK	.00	24,993.06	24,993.06	.00	100.0
	TOTAL CLERK	.00	24,993.06	24,993.06	.00	100.0
	SPECIAL ACCTG AND AUDITING					
410-51-5151-214	SPEC ACCTG & AUD PROF FEES	.00	3,319.00	500.00	( 2,819.00)	663.8
	TOTAL SPECIAL ACCTG AND AUDITING	.00	3,319.00	500.00	( 2,819.00)	663.8
	ENGINEERING AND ADMINISTATION					
410-53-5310-215	ENG & ADMIN PROF FEES	3,189.00	4,282.00	.00	( 4,282.00)	.0
	TOTAL ENGINEERING AND ADMINISTATION	3,189.00	4,282.00	.00	( 4,282.00)	.0
	CAPITAL PROJECT					
410-57-5701-800	CAPITAL PROJ OUTLAY	.00	91.92	.00	( 91.92)	.0
	TOTAL CAPITAL PROJECT	.00	91.92	.00	( 91.92)	.0
	DEBT SERVICE					
410-59-5926-001	DEBT SERVICE	.00	266,332.50	.00	( 266,332.50)	.0
	TOTAL DEBT SERVICE	.00	266,332.50	.00	( 266,332.50)	.0
	TRANSFER TO OTHER FUNDS					
410-59-5928-001	TRANSFER TO OTHER FUNDS	.00	.00	25,000.00	25,000.00	.0
	TOTAL TRANSFER TO OTHER FUNDS	.00	.00	25,000.00	25,000.00	.0

DETAIL EXPENDITURES WITH COMPARISON TO BUDGET FOR THE 11 MONTHS ENDING NOVEMBER 30, 2019

#### FUND 410 - TIF DISTRICT 1 FUND

		PERIOD ACTUAL	YTD ACTUAL	BUDGET	UNDER(OVER)	% OF
	DEPARTMENT 5929					
410-59-5929-000	TRANSFER TO DEBT SERVICE	.00	.00	70,650.00	70,650.00	.0
	TOTAL DEPARTMENT 5929	.00	.00	70,650.00	70,650.00	.0
	TOTAL FUND EXPENDITURES	3,189.00	299,018.48	121,293.06	( 177,725.42)	246.5
	NET REVENUE OVER(UNDER) EXPENDITURES	( 3,189.00)	361,650.83	492,945.94		

BALANCE SHEET NOVEMBER 30, 2019

#### 412-TIF DISTRICT 2 FUND

	ASSETS			
412-11100	TREASURER'S CASH		464,045.47	
	TOTAL ASSETS		=	464,045.47
	LIABILITIES AND EQUITY			
	FUND EQUITY			
412-34300	FUND BALANCE	(	67,728.49)	
	REVENUE OVER(UNDER) EXPENDITURES - YTD		531,773.96	
	TOTAL FUND EQUITY		_	464,045.47
	TOTAL LIABILITIES AND EQUITY			464,045.47

DETAIL EXPENDITURES WITH COMPARISON TO BUDGET FOR THE 11 MONTHS ENDING NOVEMBER 30, 2019

#### FUND 412 - TIF DISTRICT 2 FUND

		PERIOD ACTUAL	YTD ACTUAL	BUDGET	UNDER(OVER)	% OF
	TIF DISTRICT 2 FUND					
412-41-4111-000	TAX INCREMENTS	.00	43,356.57	60,894.00	17,537.43	71.2
	TOTAL TIF DISTRICT 2 FUND	.00	43,356.57	60,894.00	17,537.43	71.2
	INTERGOVERNMENTAL REVENUE					
412-43-4363-000	STATE GRANT IDLE INDUSTRIAL SI	.00	529,851.13	.00	( 529,851.13)	.0
412-43-4364-000	STATE AID EXEMPT COMPUTERS	.00	783.22	754.00	( 29.22)	103.9
412-43-4366-000	STATE AID PERSONAL PROPERTY	.00	230.84	.00	( 230.84)	.0
	TOTAL INTERGOVERNMENTAL REVENUE	.00	530,865.19	754.00	( 530,111.19)	70406.
	MISCELLANEOUS REVENUES					
412-48-4800-000	MISC REVENUES	.00	.00	138,152.00	138,152.00	.0
	TOTAL MISCELLANEOUS REVENUES	.00	.00	138,152.00	138,152.00	.0
	TOTAL FUND REVENUE	.00	574,221.76	199,800.00	( 374,421.76)	287.4

DETAIL EXPENDITURES WITH COMPARISON TO BUDGET FOR THE 11 MONTHS ENDING NOVEMBER 30, 2019

#### FUND 412 - TIF DISTRICT 2 FUND

		PERIOD ACTUAL	YTD ACTUAL	BUDGET	UNDER(OVER)	% OF
	LEGISLATIVE SUPPORT					
412-51-5112-325	LEGIS SUPPORT ANNUAL DOR FEE	.00	150.00	250.00	100.00	60.0
	TOTAL LEGISLATIVE SUPPORT	.00	150.00	250.00	100.00	60.0
	ATTORNEY					
412-51-5130-211	ATTORNEY ATTORNEY FEES	.00	3,944.17	4,700.00	755.83	83.9
	TOTAL ATTORNEY	.00	3,944.17	4,700.00	755.83	83.9
	SPECIAL ACCTG AND AUDITING					
412-51-5151-214	SPEC ACCTG & AUD PROF FEES	.00	4,324.00	1,000.00	( 3,324.00)	432.4
	TOTAL SPECIAL ACCTG AND AUDITING	.00	4,324.00	1,000.00	( 3,324.00)	432.4
	CAPITAL PROJECT					
412-57-5701-800	CAPITAL PROJ OUTLAY	.00	3,624.63	.00	( 3,624.63)	.0
412-57-5701-806	CAPITAL PROJ IMPROVEMENT PROG	.00	5,405.00	5,000.00	( 405.00)	108.1
	TOTAL CAPITAL PROJECT	.00	9,029.63	5,000.00	( 4,029.63)	180.6
	TRANSFER TO CDA FUND					
412-59-5928-001	TRANSFER TO CDA FUND	.00	25,000.00	.00	( 25,000.00)	.0
	TOTAL TRANSFER TO CDA FUND	.00	25,000.00	.00	( 25,000.00)	.0
	TRANSFER TO DEBT SERVICE					
412-59-5929-000	TRANSFER TO DEBT SERVICE	.00	.00	103,350.00	103,350.00	.0
	TOTAL TRANSFER TO DEBT SERVICE	.00	.00	103,350.00	103,350.00	.0
	TOTAL FUND EXPENDITURES	.00	42,447.80	114,300.00	71,852.20	37.1
	NET REVENUE OVER(UNDER) EXPENDITURES	.00	531,773.96	85,500.00		

CITY OF WATERLOO BALANCE SHEET NOVEMBER 30, 2019

#### 413-TIF DISTRICT 3 FUND

	ASSETS				
413-11100	TREASURER'S CASH	(	211,739.97)		
	TOTAL ASSETS			(	211,739.97)
	LIABILITIES AND EQUITY				
	LIABILITIES				
413-25100	DUE TO/FROM GENERAL FUND		162,000.00		
	TOTAL LIABILITIES				162,000.00
	FUND EQUITY				
413-34300	FUND BALANCE	(	640,489.61)		
	REVENUE OVER(UNDER) EXPENDITURES - YTD		266,749.64		
	TOTAL FUND EQUITY			(	373,739.97)
	TOTAL LIABILITIES AND EQUITY			(	211,739.97)

DETAIL EXPENDITURES WITH COMPARISON TO BUDGET FOR THE 11 MONTHS ENDING NOVEMBER 30, 2019

#### FUND 413 - TIF DISTRICT 3 FUND

		PERIOD ACTUAL	YTD ACTUAL	BUDGET	UNDER(OVER)	% OF
	TAXES					
413-41-4111-000	TAX INCREMENTS	.00	18,973.08	31,104.00	12,130.92	61.0
	TOTAL TAXES	.00	18,973.08	31,104.00	12,130.92	61.0
	INTERGOVERNMENTAL REVENUE					
413-43-4363-000	STATE GRANT SITE ASSESSMENT GR	.00	62,164.00	.00	( 62,164.00)	.0
413-43-4364-000	STATE AID EXEMPT COMPUTERS	.00	319.95	312.00	( 7.95)	
413-43-4365-000	STATE AID PERSONAL PROPERTY	.00	117.91	.00	( 117.91)	.0
	TOTAL INTERGOVERNMENTAL REVENUE	.00	62,601.86	312.00	( 62,289.86)	20064.
	MISCELLANEOUS REVENUES					
413-48-4800-000	MISC REVENUES	.00	20,000.00	.00	( 20,000.00)	.0
	TOTAL MISCELLANEOUS REVENUES	.00	20,000.00	.00	( 20,000.00)	.0
	OTHER FINANCING SOURCES					
413-49-4910-000	LONG TERM DEBT PROCEEDS	.00	919,615.00	.00	( 919,615.00)	.0
	TOTAL OTHER FINANCING SOURCES	.00	919,615.00	.00	( 919,615.00)	.0
	TOTAL FUND REVENUE	.00	1,021,189.94	31,416.00	( 989,773.94)	3250.5

DETAIL EXPENDITURES WITH COMPARISON TO BUDGET FOR THE 11 MONTHS ENDING NOVEMBER 30, 2019

#### FUND 413 - TIF DISTRICT 3 FUND

		PERIOD ACTUAL	YTD ACTUAL	BUDGET	UNDER(OVER)	% OF
	LEGISLATIVE SUPPORT					
413-51-5112-325	LEGIS SUPPORT ANNUAL DOR FEE	.00	150.00	15.00	( 135.00)	1000.0
	TOTAL LEGISLATIVE SUPPORT	.00	150.00	15.00	( 135.00)	1000.0
	ATTORNEY					
413-51-5130-211	ATTORNEY ATTORNEY FEES	.00	52.50	1,000.00	947.50	5.3
413-31-3130-211	TOTAL ATTORNEY	.00	52.50	1,000.00	947.50	5.3
	TOTALATIONNET					
	SPECIAL ACCTG AND AUDITING					
413-51-5151-214	SPEC ACCTG & AUD PROF FEES	.00	100.00	500.00	400.00	20.0
	TOTAL SPECIAL ACCTG AND AUDITING	.00	100.00	500.00	400.00	20.0
	ENGINEERING AND ADMINISTATION					
413-53-5310-215	ENG & ADMIN PROF FEES	930.00	6,720.00	10,000.00	3,280.00	67.2
	TOTAL ENGINEERING AND ADMINISTATION	930.00	6,720.00	10,000.00	3,280.00	67.2
	CAPITAL PROJECT					
413-57-5701-800	CAPITAL PROJ OUTLAY	.00	1,256.37	.00		
413-57-5701-805	CAPITAL PROJ 333 PORTLAND	4,478.37	21,663.32	.00		
	TOTAL CAPITAL PROJECT	4,478.37	22,919.69	.00	( 22,919.69)	.0
	TRANSFER TO DEBT SERVICE					
413-59-5929-000	TRANSFER TO DEBT SERVICE	.00	724,498.11	375,675.00	( 348,823.11)	192.9
	TOTAL TRANSFER TO DEBT SERVICE	.00	724,498.11	375,675.00	( 348,823.11)	192.9
	TOTAL FUND EXPENDITURES	5,408.37	754,440.30	387,190.00	( 367,250.30)	194.9
	NET REVENUE OVER(UNDER) EXPENDITURES	( 5,408.37)	266,749.64	( 355,774.00)		

BALANCE SHEET NOVEMBER 30, 2019

#### 414-TIF DISTRICT 4 FUND

	ASSETS		
414-11100	TREASURER'S CASH	41,415.83	
	TOTAL ASSETS	=	41,415.83
	LIABILITIES AND EQUITY		
	FUND EQUITY		
414-34300	FUND BALANCE	20,173.93	
	REVENUE OVER(UNDER) EXPENDITURES - YTD	21,241.90	
	TOTAL FUND EQUITY	_	41,415.83
	TOTAL LIABILITIES AND EQUITY		41,415.83

DETAIL EXPENDITURES WITH COMPARISON TO BUDGET FOR THE 11 MONTHS ENDING NOVEMBER 30, 2019

#### FUND 414 - TIF DISTRICT 4 FUND

		PERIOD ACTUAL	YTD ACTUAL	BUDGET	UNDER(OVER)	% OF
414-41-4111-000	TIF DISTRICT 4 FUND TAX INCREMENTS	.00	21,170.45	22,007.00	836.55	96.2
	TOTAL TIF DISTRICT 4 FUND	.00	21,170.45	22,007.00	836.55	96.2
	SOURCE 43					
414-43-4364-000	STATE AID COMPUTERS	.00	238.03	229.00	( 9.03)	
414-43-4365-000	STATE AID PERSONAL PROPERTY	.00	83.42	.00	( 83.42)	.0
	TOTAL SOURCE 43	.00	321.45	229.00	( 92.45)	140.4
	TOTAL FUND REVENUE	.00	21,491.90	22,236.00	744.10	96.7

DETAIL EXPENDITURES WITH COMPARISON TO BUDGET FOR THE 11 MONTHS ENDING NOVEMBER 30, 2019

#### FUND 414 - TIF DISTRICT 4 FUND

		PERIOD ACTUAL	YTD ACTUAL	BUDGET	UNDER(OVER)	% OF
	LEGISLATIVE SUPPORT					
414-51-5112-320 414-51-5112-325	LEGIS SUPPORT PR & PUB LEGIS SUPPORT ANNUAL DOR FEE	.00 .00	.00 150.00	125.00 300.00	125.00 150.00	.0 50.0
	TOTAL LEGISLATIVE SUPPORT	.00	150.00	425.00	275.00	35.3
	SPECIAL ACCTG AND AUDITING					
414-51-5151-214	SPEC ACCTG & AUD PROF FEES	.00	100.00	500.00	400.00	20.0
	TOTAL SPECIAL ACCTG AND AUDITING	.00	100.00	500.00	400.00	20.0
	ENGINEERING AND ADMINISTATION					
414-53-5310-215	ENG & ADMIN PROF FEES	.00	.00	500.00	500.00	.0
	TOTAL ENGINEERING AND ADMINISTATION	.00	.00	500.00	500.00	.0
	TOTAL FUND EXPENDITURES	.00	250.00	1,425.00	1,175.00	17.5
	NET REVENUE OVER(UNDER) EXPENDITURES	.00	21,241.90	20,811.00		

BALANCE SHEET NOVEMBER 30, 2019

#### 600-COMMUNITY DEVELOP AUTHORITY

	ASSETS		
600-11100	TREASURER'S CASH	43,321.66	
	TOTAL ASSETS	=	43,321.66
	LIABILITIES AND EQUITY		
	FUND EQUITY		
600-34300	FUND BALANCE	20,172.05	
	REVENUE OVER(UNDER) EXPENDITURES - YTD	23,149.61	
	TOTAL FUND EQUITY	_	43,321.66
	TOTAL LIABILITIES AND EQUITY		43,321.66

DETAIL EXPENDITURES WITH COMPARISON TO BUDGET FOR THE 11 MONTHS ENDING NOVEMBER 30, 2019

#### FUND 600 - COMMUNITY DEVELOP AUTHORITY

		PERIOD ACTUAL	YTD ACTUAL	BUDGET	UNDER(OVER)	% OF
	PUBLIC CHARGES FOR SERVICE					
600-46-4674-000	MBC BUILDING RENTAL	.00	2,000.00	1,200.00	( 800.00)	166.7
	TOTAL PUBLIC CHARGES FOR SERVICE	.00	2,000.00	1,200.00	( 800.00)	166.7
	MISCELLANEOUS REVENUES					
600-48-4850-000	DONATIONS LOCAL	.00	.00	1,000.00	1,000.00	.0
	TOTAL MISCELLANEOUS REVENUES	.00	.00	1,000.00	1,000.00	.0
	OTHER FINANCING SOURCES					
600-49-4926-000	TRANSFER FROM TIF (TID#1)	.00	.00	25,000.00	25,000.00	.0
600-49-4928-000	TRANSFER FROM TID #2	.00	25,000.00	.00	( 25,000.00)	.0
	TOTAL OTHER FINANCING SOURCES	.00	25,000.00	25,000.00	.00	100.0
	TOTAL FUND REVENUE	.00	27,000.00	27,200.00	200.00	99.3

DETAIL EXPENDITURES WITH COMPARISON TO BUDGET FOR THE 11 MONTHS ENDING NOVEMBER 30, 2019

#### FUND 600 - COMMUNITY DEVELOP AUTHORITY

		PERIOD ACTUAL	YTD ACTUAL	BUDGET	UNDER(OVER)	% OF
	DEPARTMENT 5130					
600-51-5130-211	ATTORNEY ATTORNEY FEES	.00	262.50	.00	( 262.50)	.0
	TOTAL DEPARTMENT 5130	.00	262.50	.00	( 262.50)	.0
	DEPARTMENT 5151					
600-51-5151-399	SPECIAL ACCTNG COSTS - MISC	.00	375.00	.00	( 375.00)	.0
	TOTAL DEPARTMENT 5151	.00	375.00	.00	( 375.00)	.0
	MAUNESHA BUSINESS CENTER					
600-51-5162-221	MAUNESHA BUSINESS ELECTRIC	29.93	585.43	1,500.00	914.57	39.0
600-51-5162-222	MAUNESHA BUSINESS HEAT	87.68	746.45	900.00	153.55	82.9
600-51-5162-223	MAUNESHA BUSINESS WATER/SEWER	66.69	611.53	500.00	( 111.53)	122.3
600-51-5162-290	MAUNESHA BUSINESS CLEAN CONTRA	.00	760.00	750.00	( 10.00)	101.3
600-51-5162-351	MAUNESHA BUSINESS REPAIRS/MAIN	4.29	309.48	750.00	440.52	41.3
	TOTAL MAUNESHA BUSINESS CENTER	188.59	3,012.89	4,400.00	1,387.11	68.5
	PLANNING AND CONSERVATION					
600-56-5630-220	PROJECT CDA PROGRAMS	.00	200.00	22,800.00	22,600.00	.9
	TOTAL PLANNING AND CONSERVATION	.00	200.00	22,800.00	22,600.00	.9
	TOTAL FUND EXPENDITURES	188.59	3,850.39	27,200.00	23,349.61	14.2
	NET REVENUE OVER(UNDER) EXPENDITURES	( 188.59)	23,149.61	.00		

#### **City of Waterloo Grant Tracking**

12/14/2019 9:05 AM

by Clerk/Treas.

		Award	<b>Funding What</b>	Application		Award	Est. Close	Local	Next Admin	
Oversight	<b>Grant Name</b>	(Y/N)	Project(s)	Submitted?	<b>Award Date</b>	Amt	Out	Match?	Action	<b>Project Status</b>
???	Public Service Comm. Energy Innovation Grant	Υ	Electric lights and fixtures upgrades in City Hall, Fire Dept.,Public Works bldg., Firemen's Park and Library	completed	9/27/2018	\$26,003	Quarter #1 2020	26,033	Receipt of grant monies from state	waiting on receipt of grant monies from state
Moved to CDA	WEDC Site Assessment Grant	Υ	333 Portland Rd site assessment phase 2	completed	TBD	\$92,000	10/15/2019	40% local match; TID 3 expense	Complete any required future year reports	closed
Moved to CDA	Idle Site Industrial Grant	Υ	333 W Madison St demo; site remediation, Movin' Out incentive, pedestrian bike path, bridge removal	completed	4/3/2014	\$584,000	12/31/2019	Private investment	Complete any required future year reports	closed
Public Works & Property Comm	DNR Recycling	Υ	General Fund contracted recycling expense & some compost site activities	completed	TBD	\$11,737	annual	no match	Submit future year grant app by May 1	Funded; recurring annual application and award
Public Works & Property Comm	County Bridge/Culvert Aid	Y	Mill/Cleveland Reconstruct	2020 Completion	2018	smaller than needed for 2018 budget	2020	none	ID dollars as future receivable for Fund 400	confirm dollars are headed to City
Public Works & Property Comm	DNR Private Lead Service Line Program	Y	Private lead water system 2016- 2019	completed	10/19/2016	\$300,000 -no daycares means foregoing 30k	12/31/2020	no match	Have spent out, or have obligated to awardees, all remaining dollars. Will have more homes in need of service that grant dollars	Finance Committee discussion post grant Phase 2 work. May involve terminate water service to those that don't comply
???	WisDOT one- time 90-10 Road Grant	TBD	TBD need consensus on Portland Rd focused grant application	Yes, with help of Kunkel Engineering	TBD	TBD	TBD	Yes. 90% WisDOT 10% local	Wait to see if grant is awarded	Have reviewed options; inserted topic into Deli Source / Lipari 333 Portland Rd discussions
???	WisDOT Municipal Street Improvement Discretionary (MSID)	TBD	Improvements to Hendricks to improve viability of 333 Portland Road access.	Yes, with help of Kunkel Engineering	TBD	TBD	TBD	50% local match		Have reviewed options; inserted topic into Deli Source / Lipari 333 Portland Rd discussions

#### City of Waterloo 333 Portland Rd Re-Use Interest List

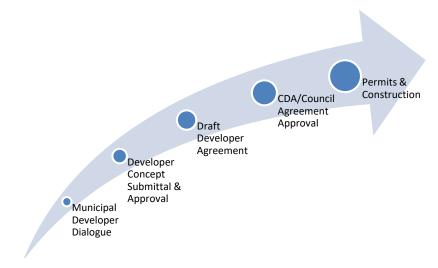
#### **SUBMITTAL**

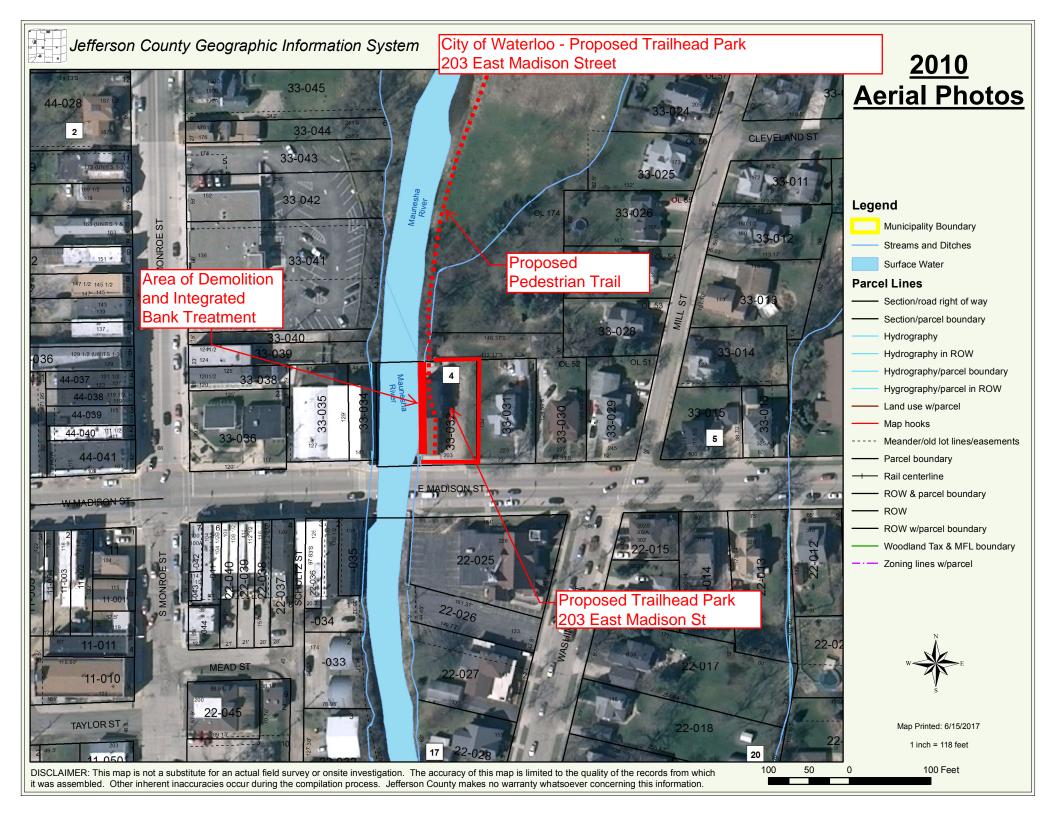
ENTITY	DESCRIPTION	STATUS	SUBMITTAL	DATE	NOTES	
		51711.00		57112	NOTES	
RTG Enterprises LLC	Acquisition area quested by Ron Griffin	waiting on status reply	-	12/14/2019		
	Purchase easterly-most 782.86 feet of parcel as shown on 4/15/2019 vacant land offer to purchase	negotiations	Mayor met with Ron Griffin to identify agreeable boundary lines	10/1/2019		
	Purchase easterly-most 782.86 feet of parcel as shown on 4/15/2019 vacant land offer to purchase	concept submitted	Offer to purchase 1.807 acres adjacent to RTG	4/15/2019		
			Map markings showing area of interest + expansion floor plan	7/20/2017 (approx.)		
New Cingular Wireless PCS, LLC	1-year ground lease option time has expired	waiting on status reply		12/14/2019		
	Proposing ground lease for 75 x 75 ground lease of high ground along STH and gravel access lane to substation driveway	concept submitted	multi-page plan set	5/15/2019	Conditional use application before Council 6/6; Revised rent would produce \$385,000 in new TID #3 revenue over life of 25 yr. lease (2019 dollars)	
Custom Plastics	1	waiting on	<u> </u>	12/14/2019		
Industries		status reply		12/14/2019		
	Seeking 3-4 acres to construction 20,000 sq. ft. \$1 million business expansion near STH and gravel access lane to substation driveway	dialogue	verbal concept presented	5/1/2019	Pinz have been extremely busy. "We have not had a chance to do anything" (5/21/19)	
Jay Lang Group		waiting on status reply		12/14/2019		
	Seeking to construct storage units on available buildable ground	concept submitted	verbal concept represented to Mayor May 2019 after 2017 submittal	5/10/2019 (approx.)		
				/ - /		
Lipari Foods/Deli Source	Corporation put expansion plans on hold after November 2019 arrival of new Chief Operating Officer Tim Walls	site consideration "on-hold"		10/7/2019		
	Considering site for 118,000 sq. ft. cheese process facility; perhaps in phases. Site selection between Salem WI and Waterloo	dialogue	concept drafted by their engineers; incentive proposal forwarded to Deli Source	10/7/2019	Spiro Liras (Lipari) "We are still interested in exploring constructing a warehouse right there in Waterloo. But, over the next few months I just need to initially work through the operational integration of the 3 cheese converting facilities we just acquired, and then move to making a final warehousing decision thereafter (5/9/2019)	

#### City of Waterloo 333 Portland Rd Re-Use Interest List

Parker Dow	Submitted letter of interest with 3 options for	concepts	2019-10-15	10/15/2019	10/15 routed to Mayor, CDA and City
	land purchases	submitted	letter of		Council
			interest		
	Seeking land for incremental expansion of	dialogue	none	7/10/1905	
	adjacent manufactured home area				

# Goals: (1)Grow Tax Base; (2) Create Family-Supporting Jobs





# BACKGROUND ON LAST PHASE COMPLETED



#### **KUNKEL ENGINEERING GROUP**

107 Parallel Street Beaver Dam, WI 53916 Phone (920) 356-9447 / Fax (920) 356-9454

City of Waterloo – 203 East Madison Street – Pre-Demolition Photos 3-8-2017 Riverbank Demolition & Trail Head Park Project



North side of site looking east from the Madison St Bridge

The lower concrete wall is to remain. The upper cobble masonry wall is to be removed, starting at the bridge rail and moving down at a 45° angle to the lower concrete wall



From same location as above, showing the remainder of the site to the south. The white fence on the left is on the south property line of the site.




Looking southwest from the north side of the site

Showing the back of the wall and area that will be laid back for the integrated bank treatment. All gravel and slabs are to be removed and the site sloped to the river at 2% prior to stabilization.



From Center of the site looking SW



From SE cor of site looking NW

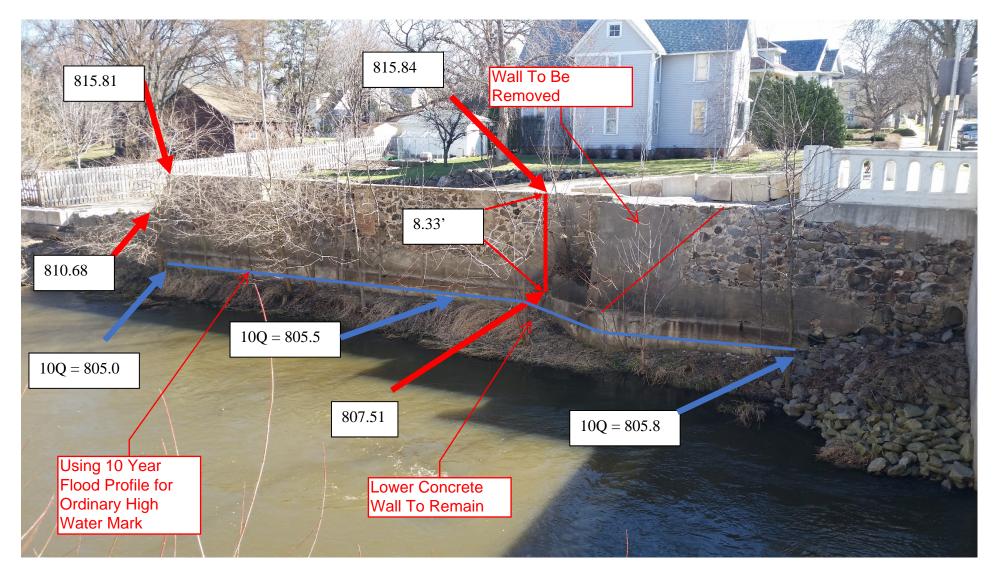


East Side of site – cobble stone wall to remain

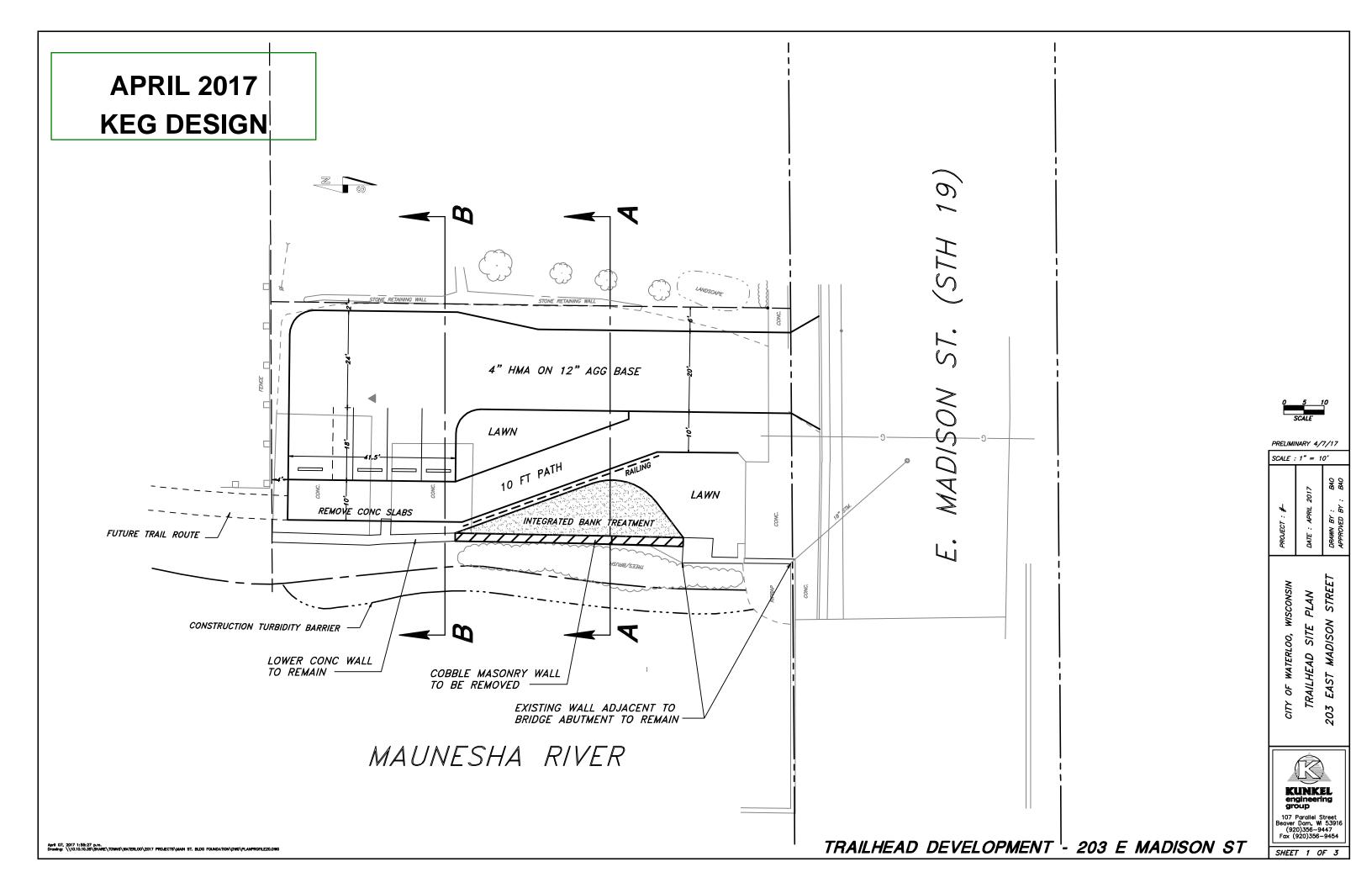


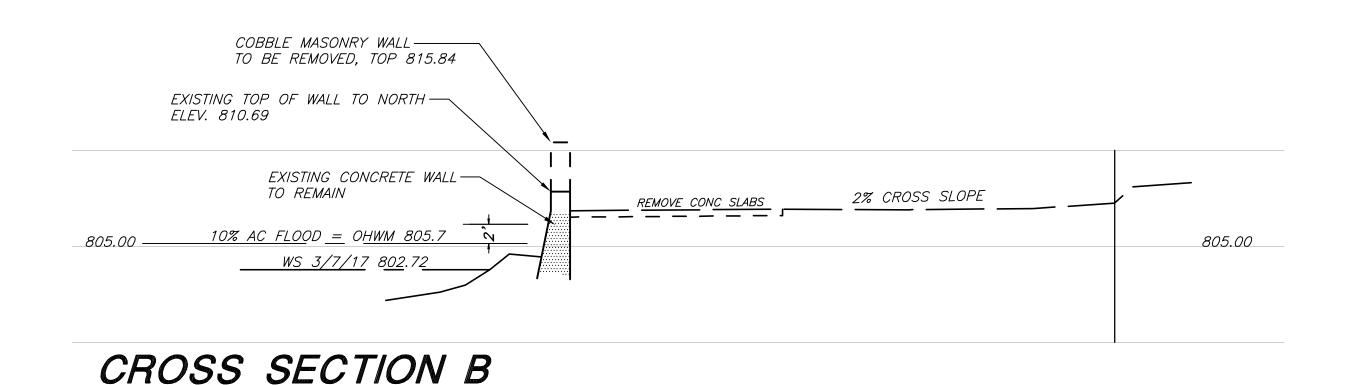
Top of lower concrete wall to remain is approx. 2 feet above the FEMA 10 Year Flood Profile (which we are using for the ordinary high water mark

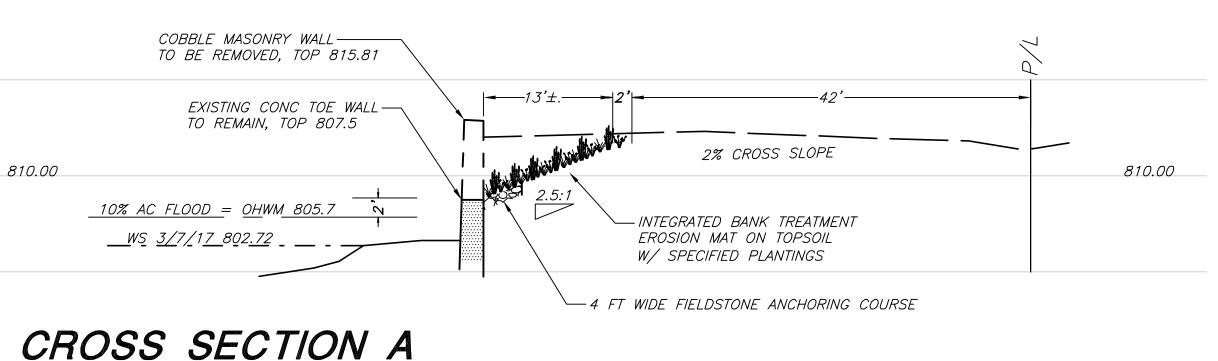
# City of Waterloo - 203 East Madison St - Proposed Trailhead Park Ordinary High Water Mark Determination









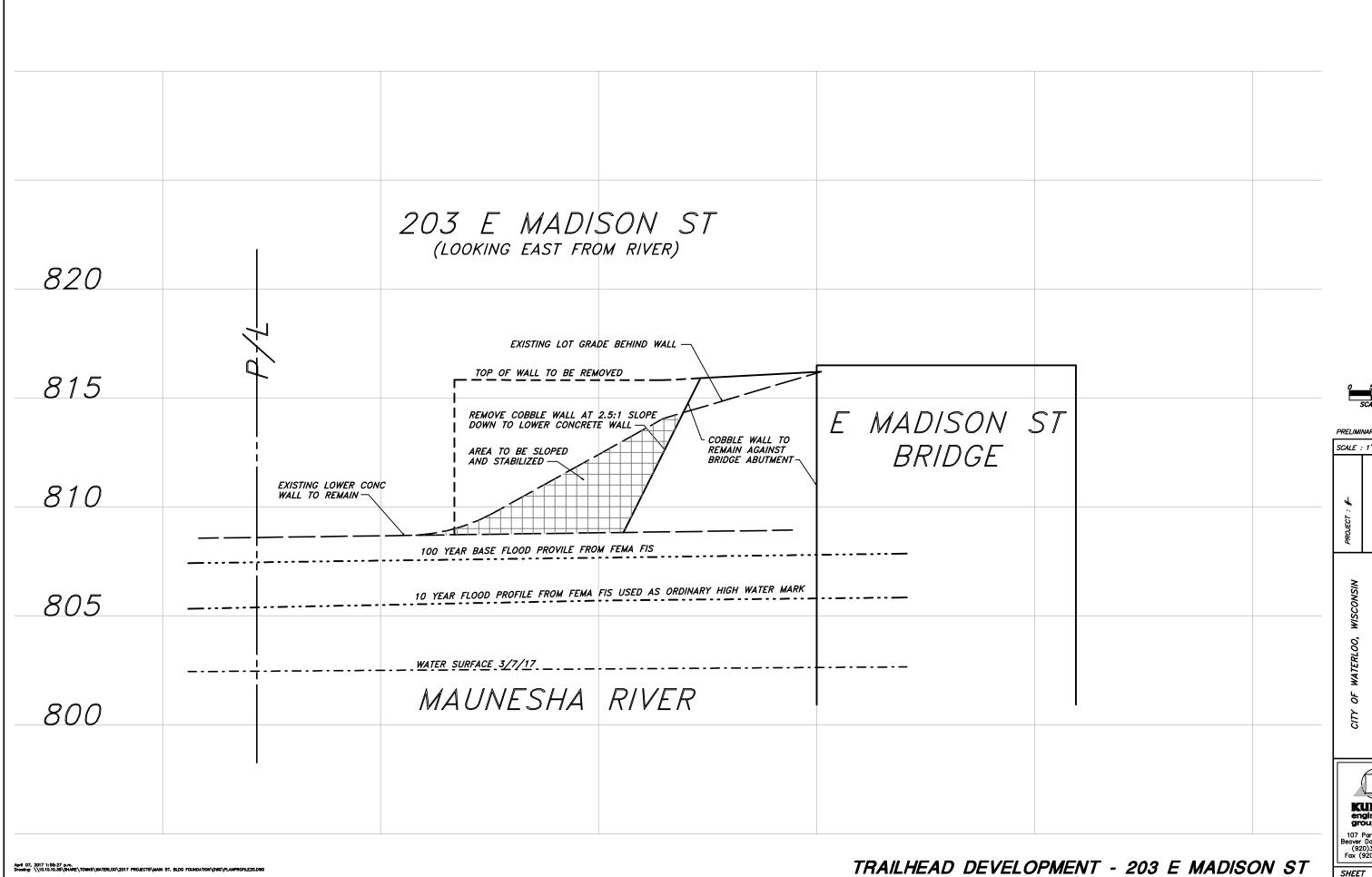


PRELIMINARY 4/7/17

SCALE : 1" = 5' H&V

trailhead cross sections 203 East Madison street







SCALE : 1" = 10"H 2"V



